


# **OPERATOR'S & PARTS** MANUAL

# BRADCO FFC **HARLEY** McMillen SWEEPSTER

# **SCRAP & BRUSH GRAPPLES**



| SERIAL NUMBER: | Manual Number: 76808 |
|----------------|----------------------|
|                | Part Number: 76808   |
| MODEL NUMBER:  | Date: 9-29-08        |

Date: 9-29-08

The Power of Combined Excellence

# **TABLE OF CONTENTS**

| FOREWORD   |       |
|--|-------|
| PREFACE  | 5     |
| SAFETY PRECAUTIONS                                       |       |
| SAFETY STATEMENTS  |       |
| GENERAL SAFETY PRECAUTIONS                               |       |
| EQUIPMENT SAFETY PRECAUTIONS                             | 9-10  |
| INSTALLATION AND OPERATION                               | 11-14 |
| INSTALLATION   | 11    |
| DETACHING  | 11    |
| OPERATING  |       |
| TROUBLESHOOTING  |       |
| MAINTENANCE AND SERVICE                                  |       |
| GENERAL INFORMATION                                      |       |
| DAILY  |       |
| EVERY 40 HOURS   |       |
| CYLINDER SEAL REPLACEMENT                                |       |
| SPECIFICATIONS   |       |
| BOLT TORQUE  |       |
| STORAGE  |       |
| LIMITED WARRANTY   |       |
| PARTS  |       |
| SCRAP GRAPPLES   |       |
| .78 YARD X 75" SCRAP GRAPPLE ASSEMBLY #11509             |       |
| .78 YARD X 78" SCRAP GRAPPLE ASSEMBLY #12434             |       |
| 1.00 YARD X 88" SCRAP GRAPPLE ASSEMBLY #11053            |       |
| 1.00 YARD X 88" SCRAP GRAPPLE ASSEMBLY #12512            |       |
| 1.00 YARD X 75" SCRAP GRAPPLE ASSEMBLY #12719            |       |
| 1.00 YARD X 90" SCRAP GRAPPLE ASSEMBLY #12773            |       |
| 1.00 YARD X 88" SCRAP GRAPPLE ASSEMBLY #12773            |       |
| 1.25 YARD X 90" SCRAP GRAPPLE ASSEMBLY #12405            |       |
| 1.25 YARD X 88" SCRAP GRAPPLE ASSEMBLY #12405            |       |
|  |       |
| 1.75 YARD X 96" SCRAP GRAPPLE ASSEMBLY #12439            | _     |
| 1.75 YARD X 96" SCRAP GRAPPLE ASSEMBLY #12700            | _     |
| 1.75 YARD X 96" SCRAP GRAPPLE ASSEMBLY #12741            |       |
| 1.75 YARD X 96" SCRAP GRAPPLE ASSEMBLY #12759            |       |
| 1.75 YARD X 96" SCRAP GRAPPLE ASSEMBLY #12847            | 52-53 |
| 1.75 YARD X 96" SCRAP GRAPPLE ASSEMBLY #13028            | 54-55 |
| 2.25 YARD X 96" SCRAP GRAPPLE ASSEMBLY #12723            | 56-57 |
| 2.50 YARD X 96" SCRAP GRAPPLE ASSEMBLY #12311            | 58-59 |
| 2.50 YARD X 97" SCRAP GRAPPLE ASSEMBLY #12954            | 60-61 |
| 2.50 YARD X 96" SCRAP GRAPPLE ASSEMBLY #15201            | 62-63 |
|  |       |
| BRUSH GRAPPLES   |       |
| 84" BRUSH GRAPPLE ASSEMBLY #12726                        | 64-65 |
| 84" BRUSH GRAPPLE ASSEMBLY #12867                        | 66-67 |
| 84" BRUSH GRAPPLE ASSEMBLY #12951                        | 68-69 |
|  | 70-71 |
|  | 72-73 |
|  | 74-75 |
|  | 76-77 |
|  | 78-79 |
| 5. 2. 0. 0. 0. 0. 1. 1. 1. 1. 1. 1. 1. 1. 1. 1. 1. 1. 1. |       |

| OPTIONAL CUTTING EDGES         |       |
|--------------------------------|-------|
| 74" BOLT-ON ASSEMBLY #100831   | 80    |
| 75" BOLT-ON ASSEMBLY #12720    | 81    |
| 88.5" BOLT-ON ASSEMBLY #24508  | 82    |
| 90.63" BOLT-ON ASSEMBLY #12297 | 83    |
| 96" BOLT-ON ASSEMBLY #11002    |       |
| 96" BOLT-ON ASSEMBLY #14611    | 85    |
|                                |       |
|                                |       |
| <u>CYLINDERS</u>               |       |
| CYLINDER ASSEMBLY #11776       |       |
| CYLINDER ASSEMBLY #88920       |       |
| CYLINDER ASSEMBLY #89113       |       |
| CYLINDER ASSEMBLY #89117       | 92-93 |
| CYLINDER ASSEMBLY #101280      | 94-95 |
| CYLINDER ASSEMBLY #102273      | 96-97 |
| CYLINDER ASSEMBLY #102277      | 98-99 |

# **FOREWORD**

Although Bradco has various scrap and brush grapple buckets available, we are continually designing new sizes and mountings. If your combination is not listed, please contact the factory. We have extensive mounting information available to generate the product you need. Below is a listing of the scrap and brush grapple buckets that are currently available. See the "Parts" section of this manual for the assemblies "Shown".

| MOUNT                                   | DESCRIPTION   | ASSEMBLY |
|---|---|----------|
|   | CASE  | •        |
| CASE 221D/321D                          | 1.00 Yard Scrap Grapple, 88" Wide (Shown)             | 12512    |
| CASE 521D PIN-ON                        | 1.75 Cubic Yard Scrap Grapple, 96" Wide (Shown)       | 13028    |
| CASE 570LXT/MXT, 580L/M, & SL/SM PIN-ON | 84" Wide Heavy Duty Brush Grapple (Shown)             | 104040   |
|   | CATERPILLAR   |          |
| CAT 902/906/908                         | 1.00 Cubic Yard Scrap Grapp, 88" Wide (Shown)         | 11053    |
| CAT IT/TH                               | 1.75 Cubic Yard Scrap Grapple, 96" Wide (Shown)       | 12439    |
| CAT IT14/IT24                           | 2.50 Cubic Yard Scrap Grapple, 96" Wide (Shown)       | 12311    |
| CAT IT/TH                               | 2.50 Cubic Yard Scrap Grapple, 96" Wide (Shown)       | 15201    |
| CAT IT/TH                               | 84" Wide Heavy Duty Brush Grapple (Shown)             | 13067    |
|   | FFC   |          |
| FFC QCP 7000 HITCH                      | 84" Wide Heavy Duty Brush Grapple (Shown)             | 13127    |
|   | GEHL  | •        |
| GEHL DYNACARRIER                        | 1.75 Cubic Yard Scrap Grapple, 96" Wide (Shown)       | 12741    |
|   | GRADALL   | •        |
| GRADALL G6-42A                          | 1.75 Cubic Yard Scrap Grapple, 96" Wide (Shown)       | 12700    |
|   | JCB   |          |
|   |   | 11509    |
| JCB 409 OLD STYLE                       | 1.00 Yard Scrap Grapple, 78" Wide (With Edge) (Shown) | 12434    |
| JCB                                     | 1.00 Yard Scrap Grapple, 75" Wide (Shown)             | 12719    |
|   |   | 12738    |
| JCB 520 & 524                           | 1.00 Yard Scrap Grapple, 88" Wide (Shown)             | 12783    |
| JCB 506/508                             | 84" Wide Heavy Duty Brush Grapple (Shown)             | 12726    |
| JCB Q-FIT                               | 84" Wide Heavy Duty Brush Grapple (Shown)             | 12867    |
| JCB 411HT                               | 84" Wide Heavy Duty Brush Grapple (Shown)             | 13055    |
|   | JOHN DEERE  |          |
| JOHN DEERE 210LE                        | 84" Wide Heavy Duty Brush Grapple (Shown)             | 13004    |
|   | JRB   |          |
| JRB 416 SERIES LUGS                     | 2.25 Yard Scrap Grapple, 96" Wide (Shown)             | 12723    |
|   | KOMATSU   |          |
| KOMATSU                                 | 1.00 Yard Scrap Grapple, 75" Wide (Shown)             | 12719    |

| MOUNT                             | DESCRIPTION                               | ASSEMBLY |
|-----------------------------------|---|----------|
|                                   | MANITOU                                   |          |
| MANITOU                           | 1.00 Yard Scrap Grapple, 90" Wide (Shown) | 12773    |
| MANITOU HITCH                     | 1.75 Yard Scrap Grapple, 96" Wide (Shown) | 12847    |
|                                   | NEW HOLLAND                               |          |
| NEW HOLLAND LB90/110              | 1.25 Yard Scrap Grapple, 90" Wide (Shown) | 12405    |
| NEW HOLLAND LW80                  | 1.00 Yard Scrap Grapple, 88" Wide (Shown) | 12512    |
| NEW HOLLAND LM 640-<br>VERSATTACH | 84" Wide Heavy Duty Brush Grapple (Shown) | 12867    |
|                                   | NO MOUNT                                  | ,        |
| NO MOUNT                          | 84" Wide Heavy Duty Brush Grapple (Shown) | 12954    |
|                                   | SKYTRAK                                   | ,        |
| SKYTRAK                           | 1.75 Yard Scrap Grapple, 96" Wide (Shown) | 12759    |
| SKYTRAK                           | 84" Wide Heavy Duty Brush Grapple (Shown) | 12726    |
|                                   | TEREX                                     | ,        |
| TEREX SKL 834                     | 84" Wide Heavy Duty Brush Grapple (Shown) | 12951    |
|                                   | VOLVO                                     | ·        |
| VOLVO L45                         | 84" Wide Heavy Duty Brush Grapple (Shown) | 13055    |

### **PREFACE**

### **GENERAL COMMENTS**

Congratulations on the purchase of your new attachment! This product was carefully designed and manufactured to give you many years of dependable service. Only minor maintenance, such as cleaning and lubricating, is required to keep it in top working condition. Be sure to observe all maintenance procedures and safety precautions in this manual and on any safety decals located on the product, and on any equipment on which the attachment is mounted. Also, check load charts before operating the attachment.

This manual has been designed to help you do a better, safer job. Read this manual carefully and become familiar with its contents.

WARNING! Never let anyone operate this unit without reading the "Safety Precautions" and "Operating Instructions" sections of this manual.



Always choose hard, level ground to park the vehicle on, and set the brake so the unit cannot roll.

Unless noted otherwise, right and left sides are determined from the operator's control position when facing the attachment.

NOTE: The illustrations and data used in this manual were current, according to the information available to us at the time of printing. However, we reserve the right to redesign and change the attachment as may be necessary, without notification.

### **BEFORE OPERATION**

The primary responsibility for safety with this equipment falls to the operator. Make sure the equipment is operated only by trained individuals who have read and understand this manual. If there is any portion of this manual or function that you do not understand, contact your local authorized dealer or the manufacturer.

### SAFETY ALERT SYMBOL



This is the "Safety Alert Symbol" used by this industry. This symbol is used to warn of possible injury. Be sure to read all warnings carefully. They are included for your safety and for the safety of others working with you.

### SERVICE

When servicing your product, remember to use only manufacturer replacement parts. Substitute parts may not meet the standards required for safe, dependable operation.

To facilitate parts ordering, record the model and serial number of your unit in the space provided on the cover of this manual. This information may be obtained from the identification plate located on the product.

The parts department needs this information to ensure that you receive the correct parts for your specific model.

### SAFETY STATEMENTS



THIS SYMBOL BY ITSELF OR WITH A WARNING WORD THROUGHOUT THIS MAN-UAL IS USED TO CALL YOUR ATTENTION TO INSTRUCTIONS INVOLVING YOUR PERSONAL SAFETY OR THE SAFETY OF OTHERS. FAILURE TO FOLLOW THESE INSTRUCTIONS CAN RESULT IN INJURY OR DEATH.

**A** DANGER

THIS SIGNAL WORD IS USED WHERE SERIOUS INJURY OR DEATH WILL RESULT IF THE INSTRUCTIONS ARE NOT FOLLOWED PROPERLY.

A

WARNING

THIS SIGNAL WORD IS USED WHERE SERIOUS INJURY OR DEATH COULD RESULT IF THE INSTRUCTIONS ARE NOT FOLLOWED PROPERLY.

A

CAUTION

THIS SIGNAL WORD IS USED WHERE MINOR INJURY COULD RESULT IF

THE INSTRUCTIONS ARE NOT FOLLOWED PROPERLY.

NOTICE

NOTICE INDICATES A PROPERTY DAMAGE MESSAGE.

### **GENERAL SAFETY PRECAUTIONS**

### WARNING!

### READ MANUAL PRIOR TO INSTALLATION



Improper installation, operation, or maintenance of this equipment could result in serious injury or death. Operators and maintenance personnel should read this manual, as well as all manuals related to this equipment and the prime mover thoroughly before beginning installation, operation, or maintenance. FOLLOW ALL SAFETY INSTRUCTIONS IN THIS MANUAL AND THE PRIME MOVER'S MANUAL(S).



### READ AND UNDERSTAND ALL SAFETY STATEMENTS

Read all safety decals and safety statements in all manuals prior to operating or working on this equipment. Know and obey all OSHA regulations, local laws, and other professional guidelines for your operation. Know and follow good work practices when assembling, maintaining, repairing, mounting, removing, or operating this equipment.



### KNOW YOUR EQUIPMENT

Know your equipment's capabilities, dimensions, and operations before operating. Visually inspect your equipment before you start, and never operate equipment that is not in proper working order with all safety devices intact. Check all hardware to ensure it is tight. Make certain that all locking pins, latches, and connection devices are properly installed and secured. Remove and replace any damaged, fatigued, or excessively worn parts. Make certain all safety decals are in place and are legible. Keep decals clean, and replace them if they become worn or hard to read.

### **GENERAL SAFETY PRECAUTIONS**

### WARNING!

### PROTECT AGAINST FLYING DEBRIS



Always wear proper safety glasses, goggles, or a face shield when driving pins in or out, or when any operation causes dust, flying debris, or any other hazardous material.

### **WARNING!**

### LOWER OR SUPPORT RAISED EQUIPMENT



Do not work under raised booms without supporting them. Do not use support material made of concrete blocks, logs, buckets, barrels, or any other material that could suddenly collapse or shift positions. Make sure support material is solid, not decayed, warped, twisted, or tapered. Lower booms to ground level or on blocks. Lower booms and attachments to the ground before leaving the cab or operator's station.

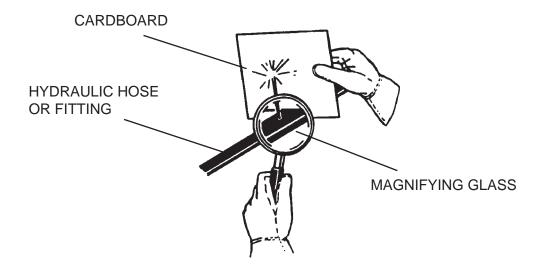
### **WARNING!**

### **USE CARE WITH HYDRAULIC FLUID PRESSURE**



Hydraulic fluid under pressure can penetrate the skin and cause serious injury or death. Hydraulic leaks under pressure may not be visible. Before connecting or disconnecting hydraulic hoses, read your prime mover's operator's manual for detailed instructions on connecting and disconnecting hydraulic hoses or fittings.

- Keep unprotected body parts, such as face, eyes, and arms as far away as
  possible from a suspected leak. Flesh injected with hydraulic fluid may develop
  gangrene or other permanent disabilities.
- If injured by injected fluid, see a doctor at once. If your doctor is not familiar with this type of injury, ask him or her to research it immediately to determine proper treatment.
- Wear safety glasses, protective clothing, and use a piece of cardboard or wood when searching for hydraulic leaks. DO NOT USE YOUR HANDS! SEE ILLUS-TRATION.



### **GENERAL SAFETY PRECAUTIONS**

### WARNING!

### DO NOT MODIFY MACHINE OR ATTACHMENTS



Modifications may weaken the integrity of the attachment and may impair the function, safety, life, and performance of the attachment. When making repairs, use only the manufacturer's genuine parts, following authorized instructions. Other parts may be substandard in fit and quality. Never modify any ROPS (Roll Over Protection Structure) or FOPS (Falling Object Protective Structure) equipment or device. Any modifications must be authorized in writing by the manufacturer.

### **WARNING!**

### SAFELY MAINTAIN AND REPAIR EQUIPMENT



- Do not wear loose clothing or any accessories that can catch in moving parts. If you have long hair, cover or secure it so that it does not become entangled in the equipment.
- Work on a level surface in a well-lit area.
- Use properly grounded electrical outlets and tools.
- Use the correct tools for the job at hand. Make sure they are in good condition for the task required.
- Wear the protective equipment specified by the tool manufacturer.



### SAFELY OPERATE EQUIPMENT

Do not operate equipment until you are completely trained by a qualified operator in how to use the controls, know its capabilities, dimensions, and all safety requirements. See your machine's manual for these instructions.

- Keep all step plates, grab bars, pedals, and controls free of dirt, grease, debris, and oil.
- Never allow anyone to be around the equipment when it is operating.
- Do not allow riders on the attachment or the prime mover.
- Do not operate the equipment from anywhere other than the correct operator's position.
- Never leave equipment unattended with the engine running, or with this attachment in a raised position.
- Do not alter or remove any safety feature from the prime mover or this attachment.
- Know your work site safety rules as well as traffic rules and flow. When in doubt
  on any safety issue, contact your supervisor or safety coordinator for an explanation.

### **EQUIPMENT SAFETY PRECAUTIONS**

### WARNING!

### **KNOW WHERE UTILITIES ARE**



Observe overhead electrical and other utility lines. Be sure equipment will clear them. When digging, call your local utilities for location of buried utility lines, gas, water, and sewer, as well as any other hazard you may encounter.



### **OPERATING THE GRAPPLE BUCKET**

- Do not exceed the lifting capacity of your prime mover.
- Operate only from the operator's station.
- When operating on slopes, drive up and down, not across. Avoid steep hillside operation, which could cause the prime mover to overturn.
- Reduce speed when driving over rough terrain, on a slope, or turning, to avoid overturning the vehicle.
- An operator must not use drugs or alcohol, which can change his or her alertness or coordination. An operator taking prescription or over-the-counter drugs should seek medical advice on whether or not he or she can safely operate equipment.
- Before exiting the prime mover, lower the attachment to the ground, apply the brakes, turn off the prime mover's engine, and remove the key.
- Never heap load heavy material where the combined weight of the bucket and material could exceed the rated lifting capacity of the loader.
- Be sure the load does not stick out too far in front of the bucket. A light load sticking out too far can have the same tipping effect as a heavy load carried in close.
- When using the grapple, lift the load slightly and make sure that the load is secure. If the load appears to be unstable, lower the load, open the grapple and reposition the load to attain full stability.



### TRANSPORTING THE GRAPPLE BUCKET

- Travel only with the attachment in a safe transport position to prevent uncontrolled movement. Drive slowly over rough ground and on slopes.
- When driving on public roads use safety lights, reflectors, Slow Moving Vehicle signs etc., to prevent accidents. Check local government regulations that may affect you.
- Do not drive close to ditches, excavations, etc.; a cave-in could result.
- Do not smoke when refueling the prime mover. Allow room in the fuel tank for expansion. Wipe up any spilled fuel. Secure cap tightly when done.



### MAINTAINING THE GRAPPLE BUCKET

- Before performing maintenance, lower the attachment to the ground, apply the brakes, turn off the engine, and remove the key.
- Never perform any work on the attachment unless you are authorized and qualified to do so. Always read the operator service manuals before any repair is made. After completing maintenance or repair, check for correct functioning of the attachment. If not functioning properly, always tag "DO NOT OPERATE" until all problems are corrected.
- Worn, damaged, or illegible safety decals must be replaced. New safety decals can be ordered from *The Major*.
- Never make hydraulic repairs while the system is under pressure. Serious personal injury or death could result.
- Never work under a raised attachment.

### **EQUIPMENT SAFETY PRECAUTIONS**



EXPOSURE TO RESPIRABLE CRYSTALLINE SILICA DUST ALONG WITH OTHER HAZARDOUS DUSTS MAY CAUSE SERIOUS OR FATAL RESPIRATORY DISEASE.

It is recommended to use dust suppression, dust collection, and if necessary, personal protective equipment during the operation of any attachment that may cause high levels of dust.

### INSTALLATION AND OPERATION

### **INSTALLATION**

Your Grapple Bucket was shipped complete with the appropriate mounting for your specific unit, and with the hydraulic hoses installed.

### WARNING!



To prevent serious personal injury or death, only attach equipment that is designed for your vehicle.

Specified lift capacities must not be exceeded, otherwise machine stability will not be sufficient. Always observe lift capacity limits listed in machine specifications.

To Avoid Serious Personal Injury, make sure the grapple bucket is securely latched to the attachment mechanism of your unit. Failure to do so could result in separation of the attachment from the unit.

Please see your prime mover operator's manual for instructions on attaching your equipment.

- 1. Connect the hydraulic quick couplers to the auxiliary hydraulics, and route the hoses in such a fashion as to prevent chafing and pinching.
- 2. Start the engine and slowly cycle the cylinder several times to purge the system of air, and check for proper hydraulic connection, hose routing, and hose length.
- 3. Check the attachment for proper assembly, installation, and hydraulic leaks.

### **DETACHING**

Please see your prime mover operator's manual for instructions on detaching (removing) your equipment.

- 1. On firm level ground, close the grapple and lower the boom arms completely down on the frame until the attachment is level, and approximately 2" off the ground.
- 2. Turn off the engine. Move the control levers back and forth to relieve pressure in the line.
- 3. Disconnect couplers.

NOTE: Connect the couplers together or install caps to prevent contaminants from entering the hydraulic system.

Lubricate the grease fittings at the end of the cylinder and pivot points frequently with a multi-purpose grease, to prolong the life of the product.

### INSTALLATION AND OPERATION

### **OPERATION**

All scrap grapple and brush grapple buckets are designed to pick up bulky, unusually shaped, or long materials that would not stay in an ordinary bucket.

- Approach the load in such a fashion that the weight will be centered on the floor of the bucket. The heaviest side should be closest to the back of the bucket, and not near the bucket edge.
- 2. Before lifting, make certain the bucket is completely under the load and the bucket floor is level.
- 3. Close the grapples to their fullest extent possible, and lift the bucket slightly to be certain that the load is secure.

NOTE: If the load appears to be unstable, lower the bucket to the ground, open the grapples and reposition the load to attain full stability. Repeat until full stability is achieved.

When using the grapples as a rake to drag materials into position for pick up, THE GRAPPLES MUST BE COMPLETELY OPEN.

### NOTICE



Applying a raking-type force to partially open grapples will greatly magnify the fluid pressure in the hydraulic hoses, fittings, and cylinders and may cause component failure.

Never heap load-heavy material where the combined weight of the bucket and material could exceed the rated lifting capacity of the loader.

Be sure the load does not stick out too far in front of the bucket. A light load sticking out too far can have the same tipping effect as a heavy load carried in close.

Operate the attachment only when properly seated at the operator's station.

When using the grapple, lift the load slightly and make sure that the load is secure. If the load appears to be unstable, lower the load, open the grapple and reposition the load to attain full stability.

Reduce speed when driving over rough terrain, on a slope, or turning, to avoid overturning the vehicle.

Avoid side slope travel whenever possible. Drive up the slope to pick up a load, and then down in reverse. Carry loads as close to the ground as possible.

Before exiting the prime mover, lower the bucket to the ground, apply the brakes, turn off the prime mover's engine, and remove the key.

# INSTALLATION AND OPERATION TROUBLESHOOTING

### ATTACHMENTS WITH HYDRAULICS

| PROBLEM                    | POSSIBLE CAUSE  | POSSIBLE REMEDY  |
|----------------------------|---|--|
|                            | 4 11 1 15 11 14 1                                       | B ( )  |
| Excessive oil temperature. | Hydraulic oil level too low.                            | <ul> <li>Refer to your vehicle operator's manual.</li> </ul> |
|                            | 2. Obstruction in hydraulic lines.                      | Remove obstruction and replace, if necessary.                |
|                            | Couplers not engaged correctly.                         | Engage couplers.   |
|                            | 4. Hydraulic system overloaded, and system relief open. | Reduce load.   |
|                            |   |  |
| A hydraulic cylinder       | Insufficient hydraulic flow from                        | Refer to your vehicle operator's                             |

| A hydraulic cylinder | ,                                  | Refer to your vehicle operator's                              |
|----------------------|------------------------------------|---|
| not operating.       | the prime mover.                   | manual.   |
|                      | 2. Cylinder rod bent.              | <ul> <li>Visually inspect the cylinder for damage.</li> </ul> |
|                      | 3. Cylinder seals damaged.         | Replace cylinder seals.                                       |
|                      | 4. Obstruction in hydraulic lines. | Remove obstruction and replace, if                            |
|                      |                                    | necessary.  |

# THIS PAGE IS INTENTIONALLY BLANK

### MAINTENANCE & SERVICE

### **GENERAL INFORMATION**

Regular maintenance is the key to long equipment life and safe operation. Maintenance requirements have been kept to an absolute minimum. However, it is very important that these maintenance functions be performed as described in this section.

### DAILY

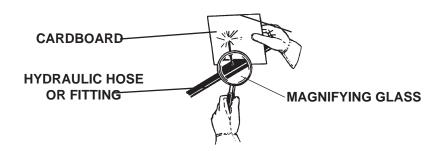
- Check all bolts and nuts for tightness.
- Replace any missing bolts or nuts with approved replacement parts.
- Check hydraulic system for hydraulic oil leaks. See procedure below.
- Visually inspect the machine for worn parts or cracked welds, and repair as necessary.



WARNING! Escaping fluid under pressure can have sufficient force to penetrate the skin, causing serious personal injury. Fluid escaping from a very small hole can be almost invisible. Use a piece of cardboard or wood, rather than hands to search for suspected leaks.

> Keep unprotected body parts, such as face, eyes, and arms as far away as possible from a suspected leak. Flesh injected with hydraulic fluid may develop gangrene or other permanent disabilities.

> If injured by injected fluid, see a doctor at once. If your doctor is not familiar with this type of injury, ask him or her to research it immediately to determine proper treatment.



IMPORTANT: When replacing parts, use only factory approved replacement parts. Manufacturer will not claim responsibility for use of unapproved parts or accessories and/or other damages as a result of their use.

### **EVERY 40 HOURS**

Lubrication is an important part of maintenance. It is recommended that all grease fittings be lubricated after the intitial 8 hours of operation, and then after every 40 hours of use.

### MAINTENANCE AND SERVICE

### CYLINDER SEAL REPLACEMENT

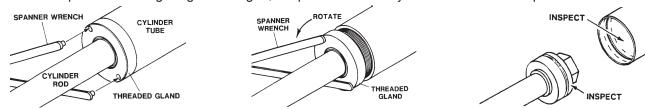
The following information is provided to assist you in the event you should need to repair or rebuild a hydraulic cylinder. When working on hydraulic cylinders, make sure that the work area and tools are clean and free of dirt to prevent contamination of the hydraulic system and damage to the hydraulic cylinders. Always protect the active part of the cylinder rod (the chrome section). Nicks or scratches on the surface of the rod could result in cylinder failure. Clean all parts thoroughly with a cleaning solvent before reassembly.

### **DISASSEMBLY PROCEDURE**

IMPORTANT: Do not contact the active surface of the cylinder rod with the vise. Damage to the rod could result.

### THREADED TYPE GLAND

- 1. Rotate the gland with a spanner wrench counterclockwise until the gland is free of the cylinder tube.
- 2. Pull the cylinder rod from the cylinder tube and inspect the piston and the bore of the cylinder tube for deep scratches or galling. If damaged, the piston AND the cylinder tube must be replaced.



- 3. Remove the hex nut, piston, flat washer or spacer tube (if so equipped), and gland from the cylinder rod. If the cylinder rod is rusty, scratched, or bent, it must be replaced.
- 4. Remove and discard all the old seals.

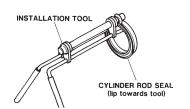


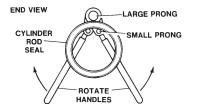
### **ASSEMBLY PROCEDURE**

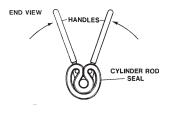
IMPORTANT: Replace all seals even if they do not appear to be damaged. Failure to replace all seals may result in premature cylinder failure. NOTE: Seal kits will service most cylinders of similar bore size and rod diameter.

1. Install the cylinder rod seal in the gland first. Be careful not to damage the seal in the process, as it is somewhat difficult to install.

NOTE: A special installation tool (Part #65349) is available to help with installing the seal. Simply fit the end of the tool over the seal so that the large prong of the tool is on the outside of the seal, and the two smaller prongs on the inside. The lip of the seal should be facing towards the tool. Rotate the handles on the tool around to wrap the seal around the end of the tool.







10356 10-13-05

### MAINTENANCE AND SERVICE

Now insert the seal into the gland from the inner end. Position the seal in its groove, and release and remove the tool. Press the seal into its seat the rest of the way by hand.

2. Install the new piston ring, rod wiper, O-rings and backup washers, if applicable, on the piston.

Be careful not to damage the seals. Caution must be used when installing the piston ring. The ring must be stretched carefully over the piston with a smooth, round, pointed tool.

3. After installing the rod seal inside the gland, as shown in step #1, install the external seal.

NOTE: Threaded glands may have been equipped with a separate O-ring and backup washer system or a polypak (all in one) type seal. Current seal kits contain a polypak (all in one) type seal to replace the discarded seal types on ALL THREADED GLANDS.

- 4. Slide the gland onto the cylinder rod, being careful not to damage the rod wiper. Then install the spacer, or flat washer (if so equipped), small o-ring, piston, and hex nut onto the end of the cylinder rod.
- Secure the cylinder rod (mounting end) in a vise with a support at its center.
   Torque the nut to the amount shown for the thread diameter of the cylinder rod (see chart).

| Thread Diameter | <b>POUNDS - FEET</b> |
|-----------------|----------------------|
| 7/8"            | 150-200              |
| *1"             | 230-325              |
| 1-1/8"          | 350-480              |
| 1-1/4"          | 490-670              |
| 1-3/8"          | 670-900              |

\* 1" Thread Diameter WITH 1.25" Rod Diameter Min. 230 ft. lbs. Max. 250 ft. lbs.

IMPORTANT: Do not contact the active surface of the cylinder rod with the vise. Damage to the rod could result.

6. Apply a lubricant (such as Lubriplate #105) to the piston and teflon ring. Insert the cylinder rod assembly into the cylinder tube.

IMPORTANT: Ensure that the piston ring fits squarely into the cylinder tube and piston groove, otherwise the ring may be damaged and a leak will occur.

7. Use a spanner wrench to rotate the gland clockwise into the cylinder. Continue to rotate the gland with the spanner wrench until it is tight.

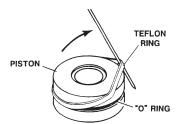
### **WARNING!**

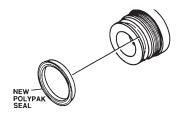


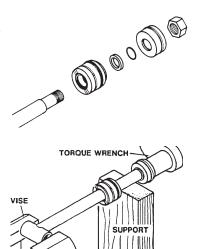
Cylinders serviced in the field are to be tested for leakage prior to the attachment being placed in work. Failure to test rebuilt cylinders could result in damage to the cylinder and/or the attachment, cause severe personal injury or even death.

INNER END
OF GLAND
INSTALLATION TOOL

O-RING SIDE OF
CYLINDER ROD SEAL







10357 10-13-05

# THIS PAGE IS INTENTIONALLY BLANK

# **SPECIFICATIONS**

| SCRAP                      | GRAPPLE SPECIFI | CATIONS      |              |
|----------------------------|-----------------|--------------|--------------|
|                            | <u>11053</u>    | 11509        | <u>12311</u> |
| Overall Width              | 88.50"          | 74.25"       | 97.00"       |
| Overall Height             | 38.40"          | 38.15"       | 49.47"       |
| Overall Length             | 44.93"          | 44.43"       | 56.74"       |
| Grapple Hook - Opening     | 51.00"          | 51.00"       | 77.85"       |
| Volume Heaped (Cubic Yard) | 1.00            | 0.78         | 2.50         |
| Weight (Lbs)               | 1503            | 1192         | 2450         |
| Cylinder                   | 102273          | 102277       | 11776        |
| Bore                       | 2.50"           | 2.50"        | 4.00"        |
| Stroke                     | 10.00"          | 10.00"       | 12.00"       |
| Rod Diameter               | 1.25"           | 1.25"        | 2.00"        |
|                            | 12405           | <u>12434</u> | 12439        |
| Overall Width              | 90.63"          | 78.00"       | 96.00"       |
| Overall Height             | 35.00"          | 35.00"       | 40.68"       |
| Overall Length             | 45.38"          | 45.38"       | 53.12"       |
| Grapple Hook - Opening     | 42.69"          | 41.68"       | 56.19"       |
| Volume Heaped (Cubic Yard) | 1.25            | 0.78         | 1.75         |
| Weight (Lbs)               | 1693            | 1350         | 1770         |
| Cylinder                   | 89113           | 89113        | 89117        |
| Bore                       | 2.50"           | 2.50"        | 2.50"        |
| Stroke                     | 8.00"           | 8.00"        | 10.00"       |
| Rod Diameter               | 1.25"           | 1.25"        | 1.25"        |
|                            | <u>12512</u>    | <u>12700</u> | <u>12719</u> |
| Overall Width              | 88.50"          | 96.00"       | 75.75"       |
| Overall Height             | 38.40"          | 40.42"       | 38.27"       |
| Overall Length             | 46.30"          | 50.51"       | 44.05"       |
| Grapple Hook - Opening     | 51.12"          | 63.88"       | 50.69"       |
| Volume Heaped (Cubic Yard) | 1.00            | 1.75         | 1.00         |
| Weight (Lbs)               | 1572            | 1692         | 1650         |
| Cylinder                   | 89117           | 89117        | 88920        |
| Bore                       | 2.50"           | 2.50"        | 2.50"        |
| Stroke                     | 10.00"          | 10.00"       | 10.12"       |
| Rod Diameter               | 1.25"           | 1.25"        | 1.25"        |
|                            | 12723           | 12738        | <u>12741</u> |
| Overall Width              | 96.00"          | 88.00"       | 96.00"       |
| Overall Height             | 55.86"          | 38.44"       | 40.50"       |
| Overall Length             | 51.30"          | 41.25"       | 49.25"       |
| Grapple Hook - Opening     | 56.85"          | 51.00"       | 55.94"       |
| Volume Heaped (Cubic Yard) | 2.25            | 1.25         | 1.75         |
| Weight (Lbs)               | 3050            | 1875         | 1750         |
| Cylinder                   | 11776           | 102273       | 89117        |
| Bore                       | 4.00"           | 2.50"        | 2.50"        |
| Stroke                     | 12.00"          | 10.00"       | 10.00"       |
| Rod Diameter               | 2.00"           | 10.00"       | 10.00"       |

# **SPECIFICATIONS**

| SCRAP                      | GRAPPLE SPECIFICA | ATIONS       |              |
|----------------------------|-------------------|--------------|--------------|
|                            | <u>12759</u>      | <u>12773</u> | <u>12783</u> |
| Overall Width              | 96.00"            | 90.63"       | 88.50"       |
| Overall Height             | 44.29"            | 35.00"       | 38.40"       |
| Overall Length             | 47.00"            | 41.00"       | 44.93"       |
| Grapple Hook - Opening     | 67.12"            | 42.68"       | 50.88"       |
| Volume Heaped (Cubic Yard) | 1.75              | 1.00         | 1.00         |
| Weight (Lbs)               | 1560              | 1375         | 1503         |
| Cylinder                   | 102273            | 89113        | 102273       |
| Bore                       | 2.50"             | 2.50"        | 2.50"        |
| Stroke10.00"               | 8.00"             |              | 10.00"       |
| Rod Diameter               | 1.25"             | 1.25"        | 1.25"        |
|                            | 12847             | 12954        | <u>13028</u> |
| Overall Width              | 96.00"            | 97.00"       | 96.00"       |
| Overall Height             | 40.60"            | 49.47"       | 40.42"       |
| Overall Length             | 47.64"            | 53.00"       | 48.59"       |
| Grapple Hook - Opening     | 65.08"            | 77.86"       | 65.08"       |
| Volume Heaped (Cubic Yard) | 1.75              | 2.50         | 1.75         |
| Weight (Lbs)               | 1800              | 2250         | 1875         |
| Cylinder                   | 102273            | 11776        | 102273       |
| Bore                       | 2.50"             | 4.00"        | 2.50"        |
| Stroke                     | 10.00"            | 12.00"       | 10.00"       |
| Rod Diameter               | 1.25"             | 2.00"        | 1.25"        |
|                            | <u>15201</u>      |              |              |
| Overall Width              | 96.00"            |              |              |
| Overall Height             | 47.12"            |              |              |
| Overall Length             | 60.25"            |              |              |
| Grapple Hook - Opening     | 62.18"            |              |              |
| Volume Heaped (Cubic Yard) | 2.50              |              |              |
| Weight (Lbs)               | 2440              |              |              |
| Cylinder                   | 89117             |              |              |
| Bore                       | 2.50"             |              |              |
| Stroke                     | 10.00"            |              |              |
| Rod Diameter               | 1.25"             |              |              |

# **SPECIFICATIONS**

|                        | <u>12726</u> | <u>12867</u>  | <u>12951</u> |
|------------------------|--------------|---------------|--------------|
| Overall Width          | 84.75"       | 84.75"        | 84.75"       |
| Overall Height         | 36.12"       | 36.12"        | 36.12"       |
| Overall Length         | 48.69"       | 50.50"        | 44.67"       |
| Grapple Hook - Opening | 52.35"       | 52.35"        | 52.35"       |
| Weight (Lbs)           | 1520         | 1673          | 1650         |
| Cylinder               | 101280       | 101280        | 101280       |
| Bore                   | 2.50"        | 2.50"         | 2.50"        |
| Stroke                 | 9.00"        | 9.00"         | 9.00"        |
| Rod Diameter           | 1.25"        | 1.25"         | 1.25"        |
|                        | <u>13004</u> | <u>13055</u>  | <u>13067</u> |
| Overall Width          | 84.75"       | 84.75"        | 84.75"       |
| Overall Height         | 36.45"       | 36.45"        | 36.45"       |
| Overall Length         | 50.89"       | 48.80"        | 53.03"       |
| Grapple Hook - Opening | 57.79"       | 57.79"        | 57.79"       |
| Weight (Lbs)           | 1725         | 1654          | 1654         |
| Cylinder               | 101280       | 101280        | 101280       |
| Bore                   | 2.50"        | 2.50"         | 2.50"        |
| Stroke                 | 9.00"        | 9.00"         | 9.00"        |
| Rod Diameter           | 1.50"        | 1.25"         | 1.25"        |
|                        | <u>13127</u> | <u>101040</u> |              |
| Overall Width          | 84.75"       | 84.75"        |              |
| Overall Height         | 36.45"       | 53.08"        |              |
| Overall Length         | 52.36"       | 45.81"        |              |
| Grapple Hook - Opening | 57.79"       | 57.71"        |              |
| Weight (Lbs)           | 1785         | 1654          |              |
| Cylinder               | 101280       | 101280        |              |
| Bore                   | 2.50"        | 2.50"         |              |
| Stroke                 | 9.00"        | 9.00"         |              |
| Rod Diameter           | 1.25"        | 1.50"         |              |

### **BOLT TORQUE SPECIFICATIONS**

### **GENERAL TORQUE SPECIFICATION TABLES**

Use the following charts when determining bolt torque specifications when special torques are not given. Always use grade 5 or better when replacing bolts.


### SAE BOLT TORQUE SPECIFICATIONS

NOTE: The following torque values are for use with extreme pressure lubricants, plating or hard washer applications Increase torque 15% when using hardware that is unplated and either dry or lubricated with engine oil.

| SAE GRADE 5 TORQUE |             |             | SAE GRADE 8 TORQUE |               |      | QUE         |      |               |      |  |
|--------------------|-------------|-------------|--------------------|---------------|------|-------------|------|---------------|------|--|
| Bolt Size          |             | Pounds Feet |                    | Newton-Meters |      | Pounds Feet |      | Newton-Meters |      | Bolt head identification marks as per grade. NOTE: Manufacturing Marks Will Vary |
| Inches             | Millimeters | UNC         | UNF                | UNC           | UNF  | UNC         | UNF  | UNC           | UNF  | GRADE 2  |
| 1/4                | 6.35        | 8           | 9                  | 11            | 12   | 10          | 13   | 14            | 18   | GRADE 2  |
| 5/16               | 7.94        | 14          | 17                 | 19            | 23   | 20          | 25   | 27            | 34   |  |
| 3/8                | 9.53        | 30          | 36                 | 41            | 49   | 38          | 46   | 52            | 62   | ]  |
| 7/16               | 11.11       | 46          | 54                 | 62            | 73   | 60          | 71   | 81            | 96   |  |
| 1/2                | 12.70       | 68          | 82                 | 92            | 111  | 94          | 112  | 127           | 152  | GRADE 5  |
| 9/16               | 14.29       | 94          | 112                | 127           | 152  | 136         | 163  | 184           | 221  | • SINADES  |
| 5/8                | 15.88       | 128         | 153                | 174           | 207  | 187         | 224  | 254           | 304  |  |
| 3/4                | 19.05       | 230         | 275                | 312           | 373  | 323         | 395  | 438           | 536  | 」トリマートリ  |
| 7/8                | 22.23       | 340         | 408                | 461           | 553  | 510         | 612  | 691           | 830  |  |
| 1                  | 25.40       | 493         | 592                | 668           | 803  | 765         | 918  | 1037          | 1245 | GRADE 8  |
| 1-1/8              | 25.58       | 680         | 748                | 922           | 1014 | 1088        | 1224 | 1475          | 1660 |  |
| 1-1/4              | 31.75       | 952         | 1054               | 1291          | 1429 | 1547        | 1700 | 2097          | 2305 | │  |
| 1-3/8              | 34.93       | 1241        | 1428               | 1683          | 1936 | 2023        | 2312 | 2743          | 3135 | 」と、メビンと、メ  |
| 1-1/2              | 38.10       | 1649        | 1870               | 2236          | 2535 | 2686        | 3026 | 3642          | 4103 |  |

### METRIC BOLT TORQUE SPECIFICATIONS

NOTE: The following torque values are for use with metric hardware that is unplated and either dry or lubricated with engine oil. Reduce torque 15% when using hardware that has extreme pressure lubricants, plating or hard washer applications.



| Size of Bolt | Grade No. | Pitch (mm) | Pounds Feet | Newton-Meters | Pitch (mm) | Pounds Feet | Newton-Meters |
|--------------|-----------|------------|-------------|---------------|------------|-------------|---------------|
|              | 5.6       |            | 3.6-5.8     | 4.9-7.9       |            | -           | -             |
| M6           | 8.8       | 1.0        | 5.84        | 7.9-12.7      | -          | -           | -             |
|              | 10.9      |            | 7.2-10      | 9.8-13.6      |            | -           | -             |
|              | 5.6       |            | 7.2-14      | 9.8-19        |            | 12-17       | 16.3-23       |
| М8           | 8.8       | 1.25       | 17-22       | 23-29.8       | 1.0        | 19-27       | 25.7-36.6     |
|              | 10.9      |            | 20-26       | 27.1-35.2     |            | 22-31       | 29.8-42       |
|              | 5.6       |            | 20-25       | 27.1-33.9     |            | 20-29       | 27.1-39.3     |
| M10          | 8.8       | 1.5        | 34-40       | 46.1-54.2     | 1.25       | 35-47       | 47.4-63.7     |
|              | 10.9      |            | 38-46       | 51.5-62.3     |            | 40-52       | 54.2-70.5     |
|              | 5.6       |            | 28-34       | 37.9-46.1     |            | 31-41       | 42-55.6       |
| M12          | 8.8       | 1.75       | 51-59       | 69.1-79.9     | 1.25       | 56-68       | 75.9-92.1     |
|              | 10.9      |            | 57-66       | 77.2-89.4     |            | 62-75       | 84-101.6      |
|              | 5.6       |            | 49-56       | 66.4-75.9     |            | 52-64       | 70.5-86.7     |
| M14          | 8.8       | 2.0        | 81-93       | 109.8-126     | 1.5        | 90-106      | 122-143.6     |
|              | 10.9      |            | 96-109      | 130.1-147.7   |            | 107-124     | 145-168       |
|              | 5.6       |            | 67-77       | 90.8-104.3    |            | 69-83       | 93.5-112.5    |
| M16          | 8.8       | 2.0        | 116-130     | 157.2-176.2   | 1.5        | 120-138     | 162.6-187     |
|              | 10.9      |            | 129-145     | 174.8-196.5   |            | 140-158     | 189.7-214.1   |
|              | 5.6       |            | 88-100      | 119.2-136     |            | 100-117     | 136-158.5     |
| M18          | 8.8       | 2.0        | 150-168     | 203.3-227.6   | 1.5        | 177-199     | 239.8-269.6   |
|              | 10.9      |            | 175-194     | 237.1-262.9   |            | 202-231     | 273.7-313     |
|              | 5.6       |            | 108-130     | 146.3-176.2   |            | 132-150     | 178.9-203.3   |
| M20          | 8.8       | 2.5        | 186-205     | 252-277.8     | 1.5        | 206-242     | 279.1-327.9   |
|              | 10.9      |            | 213-249     | 288.6-337.4   |            | 246-289     | 333.3-391.6   |

### **STORAGE**

### **GENERAL INFORMATION**

The following storage procedure will help you to keep your attachment in top condition. It will also help you get off to a good start the next time your equipment is needed. We therefore strongly recommend that you take the extra time to follow these procedures whenever your attachment will not be used for an extended period of time.

### PREPARATION FOR STORAGE

- 1. Clean the attachment thoroughly, removing all mud, dirt, and grease.
- 2. Inspect for visible signs of wear, breakage, or damage. Order any parts required, and make the necessary repairs, to avoid delays when starting next season.
- 3. Tighten all loose nuts, capscrews, and hydraulic connections.
- 4. Lubricate all grease fittings.
- 5. Coat the exposed portions of the cylinder rods with grease.
- 6. Connect the hydraulic couplers together to protect the hydraulic system from contaminates.
- 7. Touch up all unpainted and exposed areas with paint, to prevent rust.
- 8. Replace decals, if damaged or in unreadable condition.
- 9. Store the attachment in a dry and protected place, with a cover, if possible. Leaving the attachment outside will materially shorten its life.

### **REMOVING FROM STORAGE**

- 1. Remove all protective coverings.
- 2. Check hydraulic hoses for deterioration, and replace if necessary.

### **Limited Warranty**

Except for the Excluded Products as described below, all new products are warranted to be free from defects in material and/or workmanship during the Warranty Period, in accordance with and subject to the terms and conditions of this Limited Warranty.

- 1. <u>Excluded Products</u>. The following products are <u>excluded</u> from this Limited Warranty:
- (a) Any cable, part that engages with the ground (i.e. sprockets), digging chain, bearing, teeth, tamping and/or demolition head, blade cutting edge, pilot bit, auger teeth and broom brush that either constitutes or is part of a product.
- (b) Any product, merchandise or component that, in the opinion of Paladin Light Construction<sup>1</sup>, has been (i) misused; (ii) modified in any unauthorized manner; (iii) altered; (iv) damaged; (v) involved in an accident; or (vi) repaired using parts not obtained through Paladin Light Construction.
- 2. <u>Warranty Period</u>. The Limited Warranty is provided only to those defects that occur during the Warranty Period, which is the period that begins on the <u>first to occur</u> of: (i) the date of initial purchase by an end-user, (ii) the date the product is first leased or rented, or (iii) the date that is six (6) months after the date of shipment by Paladin Light Construction as evidenced by the invoiced shipment date (the "<u>Commencement Date</u>") and ends on the date that is twelve (12) months after the Commencement Date.
- 3. <u>Terms and Conditions of Limited Warranty</u>. The following terms and conditions apply to the Limited Warranty hereby provided:
- (a) Option to Repair or Replace. Paladin Light Construction shall have the option to repair or replace the product.
- (b) <u>Timely Repair and Notice</u>. In order to obtain the Limited Warranty, (i) the product must be repaired within thirty (30) days from the date of failure, and (ii) a claim under the warranty must be submitted to Paladin Light Construction in writing within thirty (30) days from the date of repair.
- (c) Return of Defective Part or Product. If requested by Paladin Light Construction, the alleged defective part or product shall be shipped to Paladin Light Construction at its manufacturing facility or other location specified by Paladin Light Construction, with freight PRE-PAID by the claimant, to allow Paladin Light Construction to inspect the part or product.

Claims that fail to comply with any of the above terms and conditions shall be denied.

### <u>LIMITATIONS AND EXCLUSIONS</u>.

THIS LIMITED WARRANTY IS IN LIEU OF ALL OTHER WARRANTIES, EXPRESS OR IMPLIED, INCLUDING WITHOUT LIMITATION THE WARRANTIES OF MERCHANTABILITY, FITNESS FOR A PARTICULAR PURPOSE AND ANY WARRANTY BASED ON A COURSE OF DEALING OR USAGE OF TRADE.

IN NO EVENT SHALL PALADIN LIGHT CONSTRUCTION BE LIABLE FOR CONSEQUENTIAL OR SPECIAL DAMAGES.

IN NO EVENT SHALL PALADIN LIGHT CONSTRUCTION BE LIABLE FOR ANY LOSS OR CLAIM IN AN AMOUNT IN EXCESS OF THE PURCHASE PRICE, OR, AT THE OPTION OF PALADIN LIGHT CONSTRUCTION, THE REPAIR OR REPLACEMENT, OF THE PARTICULAR PRODUCT ON WHICH ANY CLAIM OF LOSS OR DAMAGE IS BASED. THIS LIMITATION OF LIABILITY APPLIES IRRESPECTIVE OF WHETHER THE CLAIM IS BASED ON BREACH OF CONTRACT, BREACH OF WARRANTY, NEGLIGENCE OR OTHER CAUSE AND WHETHER THE ALLEGED DEFECT IS DISCOVERABLE OR LATENT.

<sup>1</sup>Attachment Technologies Inc., a subsidiary of Paladin Brands Holding, Inc. (PBHI) is referred to herein as Paladin Light Construction.

### **PARTS**

The following section contains detailed diagrams and parts lists which include your attachment. Please use these diagrams and parts lists to locate replacement parts, prior to contacting the parts department.

When servicing your attachment, remember to use only original manufacturer replacement parts. Substitute parts may not meet the standards required for safe, dependable operation.

To facilitate parts ordering, have the model and serial number of your product ready, to ensure that you receive the correct parts for your specific attachment.

The model and serial number for your attachment should be recorded in the space provided on the cover of this manual. This information may be obtained from the serial number identification plate located on your attachment. **See the parts diagram for your attachment for the location.** 

NOTE: Most daily and emergency orders received by 2:00 P.M. will be shipped the same day received, with "Emergency-Machine-Down" orders receiving first priority.

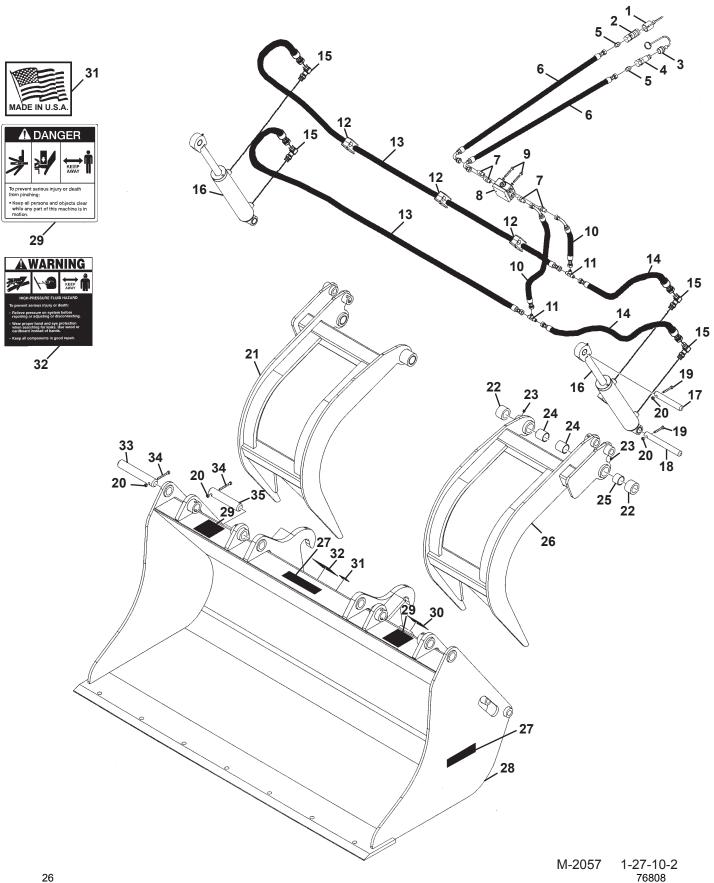


### PARTS DEPARTMENT

(734) 996-9116 (800) 456-7100

We Encourage Fax Orders (734) 996-9014

.78 CUBIC YARD, 74" WIDE - ASSEMBLY #11509

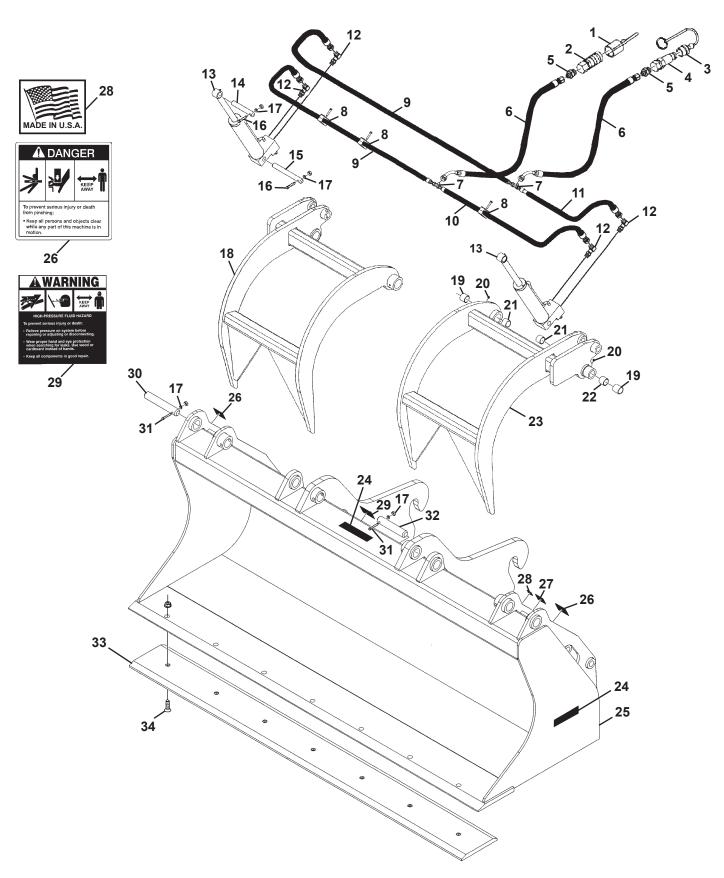


.78 CUBIC YARD, 74" WIDE - ASSEMBLY #11509

| <u>ITEM</u>                | QTY.                       | PART NO.  | DESCRIPTION  |
|----------------------------|----------------------------|---|--|
| 1                          | 1                          | 32548   | Female Quick Coupler Cover   |
| 2                          | 1                          | 84928   | Female Quick Coupler   |
| 3                          | 1                          | 32549   | Male Quick Coupler   |
| 4                          | 1                          | 84923   | Male Quick Coupler   |
| 5                          | 2                          | 3269  | Straight Connector, 8MBo-6MJ   |
| 6<br>7<br>8<br>9           | 2<br>4<br>1<br>2<br>2<br>2 | 37797<br>3457<br>88536<br>1026<br>1502<br>37799 | Hose .38" x 62.50" 6FJX-6FJX90°<br>Straight Connector, 6MBo-6MJ<br>Valve<br>.31 UNC x 2.00" Hex Capscrew<br>.31" Lock Washer<br>Hose .38" x 15" 6FJX-6FJX90° |
| 11                         | 2                          | 3314  | Tee, 6MJ-6MJ-6MJ   |
| 12                         | 3                          | 81358   | Replacement Hose Clamp   |
| 13                         | 2                          | 37887   | Hose .38" x 64" 6FJX-6FJX  |
| 14                         | 2                          | 38036   | Hose .38" x 15" 6FJX-6FJX  |
| 15                         | 4                          | 3434  | 90° Elbow, 6MBo-6MJ  |
| 16                         | 2                          | 102277  | Cylinder Assembly Cylinder Pin, 1.00" x 6.75" Cylinder Pin, 1.00" x 9.06" .38" UNC x 2.50" Hex Capscrew .38" UNC Deformed Lock Nut                           |
| 17                         | 2                          | 14138   |  |
| 18                         | 2                          | 14140   |  |
| 19                         | 4                          | 1049  |  |
| 20                         | 8                          | 1837  |  |
| 21                         | 1                          | 100137  | Right Grapple Hook   |
| 22                         | 4                          | 14550   | Split Bushing, 1.75" x 1.50" x 1.75"   |
| 23                         | 4                          | 9371  | Grease Fitting   |
| 24                         | 4                          | 14760   | Split Bushing, 1.75" x 1.50" x 1.25"   |
| 25                         | 2                          | 14551   | Spacer   |
| 26<br>27<br>28<br>29<br>30 | 1<br>3<br>1<br>2<br>1      | 100138<br>Varies<br>100126<br>40149             | Left Grapple Hook<br>Logo<br>Bucket<br>Pinch Point Danger Decal<br>Serial Number Identification Tag Location   |
| 31                         | 1                          | 4338  | Made in USA Decal High Pressure Warning Decal Outer Pivot Pin, 1.50" x 9.13" .38" UNC x 3.00" Hex Capscrew Inner Pivot Pin, 1.50" x 7.63"                    |
| 32                         | 1                          | 40151   |  |
| 33                         | 2                          | 14139   |  |
| 34                         | 4                          | 1051  |  |
| 35                         | 2                          | 14289   |  |

**NOTE:** Optional cutting edge #100831 is available for this bucket.

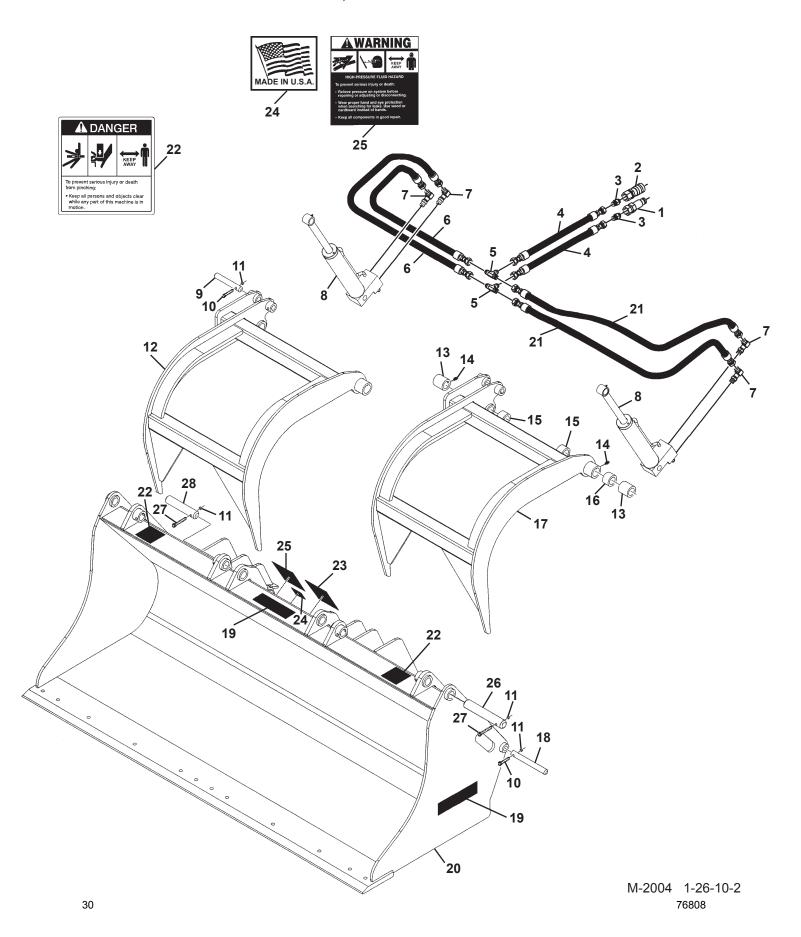
.78 CUBIC YARD, 78" WIDE - ASSEMBLY #12434



.78 CUBIC YARD, 78" WIDE - ASSEMBLY #12434

| <u>ITEM</u> | QTY. | PART NO. | DESCRIPTION  Formula Original Control Control |
|-------------|------|----------|---|
| 1           | 1    | 32548    | Female Quick Coupler Cover                    |
| 2           | 1    | 84928    | Female Quick Coupler                          |
| 3           | 1    | 32549    | Male Quick Coupler Cover                      |
| 4           | 1    | 84923    | Male Quick Coupler                            |
| 5           | 2    | 3269     | Straight Connector, 8MBo-6MJ                  |
| 6           | 2    | 37882    | Hose .38" x 76" 6FJX-6FJX90°                  |
| 7           | 2    | 3314     | Tee, 6MJ-6MJ-6MJ                              |
| 8           | 3    | 81358    | Replacement Hose Clamp                        |
| 9           | 2    | 37887    | Hose .38" x 64" 6FJX-6FJX                     |
| 10          | 1    | 37884    | Hose .38" x 21" 6FJX-6FJX                     |
| 11          | 1    | 37883    | Hose .38" x 23" 6FJX-6FJX                     |
| 12          | 4    | 3434     | 90° Elbow, 6MBo-6MJ                           |
| 13          | 2    | 89113    | Cylinder Assembly                             |
| 14          | 2    | 14138    | Cylinder Pin, 1.00" x 6.75"                   |
| 15          | 2    | 14140    | Cylinder Pin, 1.00" x 9.06"                   |
| 16          | 4    | 1299     | .38" UNF x 2.50" Hex Capscrew                 |
| 17          | 8    | 1503     | .38" Lock Washer                              |
|             | 8    | 1476     | .38" UNF Hex Nut                              |
| 18          | 1    | 32658    | Right Grapple Hook                            |
| 19          | 4    | 14550    | Split Bushing, 1.75" x 1.50" x 1.75"          |
| 20          | 4    | 9371     | Grease Fitting                                |
| 21          | 4    | 14760    | Split Bushing, 1.75" x 1.50" x 1.25"          |
| 22          | 2    | 14551    | Spacer  |
| 23          | 1    | 32659    | Left Grapple Hook                             |
| 24          | 3    | Varies   | Logo  |
| 25          | 1    | 16918    | Bucket  |
| 20          | •    | 10010    | Backet  |
| 26          | 2    | 40149    | Pinch Point Danger Decal                      |
| 27          | 1    |          | Serial Number Identification Tag Location     |
| 28          | 1    | 4338     | Made in USA Decal                             |
| 29          | 1    | 40151    | High Pressure Warning Decal                   |
| 30          | 2    | 14139    | Outer Pivot Pin, 1.50" x 9.13"                |
| 31          | 4    | 1301     | .38" UNF x 3.00" Hex Capscrew                 |
| 32          | 2    | 14289    | Inner Pivot Pin, 1.50" x 7.63"                |
|             |      |          | Cutting Edge #12597: Includes #33 & #34       |
| 33          | 1    | 11517    | .75" x 8" x 78" Cutting Edge                  |
| 34          | 7    | 1937     | .75" UNC x 2.50" Plow Bolt                    |
|             | 7    | 1936     | .75" UNC Deformed Lock Nut                    |
| 76808       |      |          | M-2060 1-27-10-2<br>29                        |

1.00 CUBIC YARD, 88" WIDE - ASSEMBLY #11053

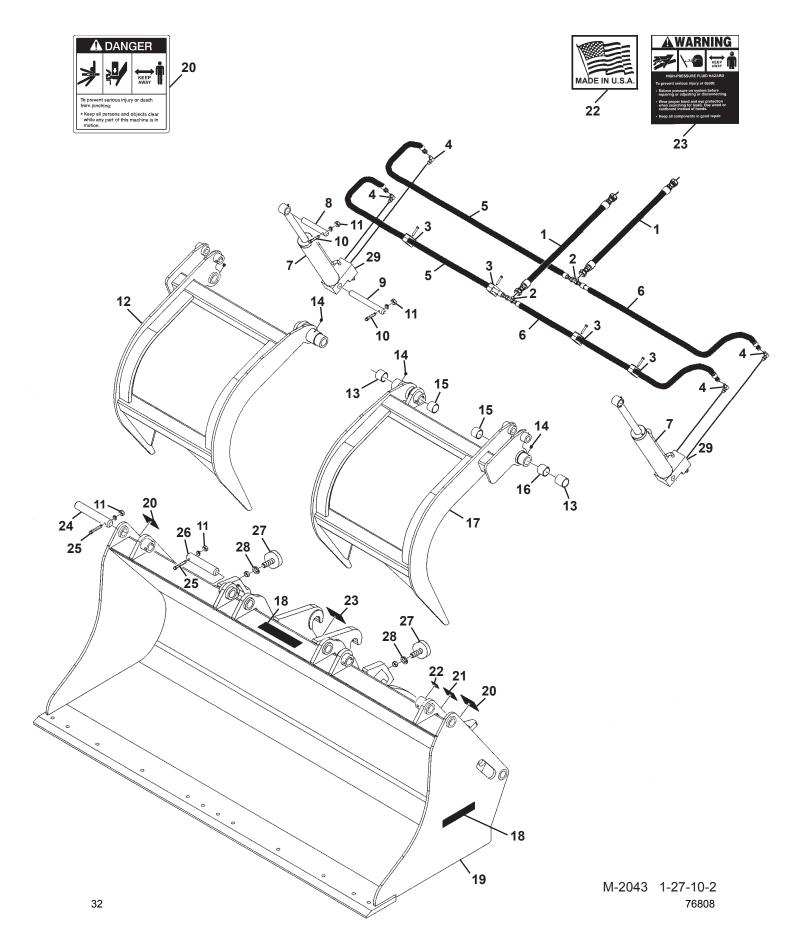


1.00 CUBIC YARD, 88" WIDE - ASSEMBLY #11053

| <u>ITEM</u>                | QTY.                       | PART NO.  | DESCRIPTION  |
|----------------------------|----------------------------|---|--|
| 1                          | 1                          | 22519   | Male Quick Coupler   |
| 2                          | 1                          | 22518   | Female Quick Coupler   |
| 3                          | 2                          | 30201   | Straight Connector, 12MBo-6MJ  |
| 4                          | 2                          | 37896   | Hose .38" X 52" 6FJX-6FJX  |
| 5                          | 2                          | 3314  | Tee, 6MJ-6MJ-6MJ   |
| 6                          | 2                          | 35424   | Hose .38" X 76" 6FJX-6FJX  |
| 7                          | 4                          | 3434  | 90° Elbow, 6MBo-6MJ  |
| 8                          | 2                          | 102273  | Cylinder Assembly  |
| 9                          | 2                          | 14138   | Cylinder Pin, 1.00" x 6.75"  |
| 10                         | 4                          | 1048  | .38" UNC x 2.25" Hex Capscrew  |
| 11                         | 8                          | 1837  | .38" UNC Deformed Lock Nut   |
| 12                         | 1                          | 18022   | Right Grapple Hook   |
| 13                         | 4                          | 14550   | Split Bushing, 1.75" x 1.50" x 1.75"   |
| 14                         | 4                          | 9371  | Grease Fitting   |
| 15                         | 4                          | 14760   | Split Bushing, 1.75" x 1.50" x 1.25"   |
| 16<br>17<br>18<br>19<br>20 | 2<br>1<br>2<br>3<br>1<br>3 | 14551<br>18023<br>14140<br>Varies<br>18043<br>81358 | Spacer Left Grapple Hook Cylinder Pin, 1.00" x 9.06" Logo Bucket Replacement Hose Clamp  |
| 21<br>22<br>23<br>24<br>25 | 2<br>2<br>1<br>1           | 37837<br>40149<br><br>4338<br>40151                 | Hose .38" X 24" 6FJX-6FJX Pinch Point Danger Decal Serial Number Identification Tag Location Made in USA Decal High Pressure Warning Decal |
| 26                         | 2                          | 14139   | Outer Pivot Pin, 1.50" x 9.13" .38" UNF x 2.75" Hex Capscrew Inner Pivot Pin, 1.50" x 7.63"  |
| 27                         | 4                          | 1050  |  |
| 28                         | 2                          | 14289   |  |

**NOTE:** Optional cutting edge #24508 is available for this bucket.

1.00 CUBIC YARD, 88" WIDE - ASSEMBLY #12512

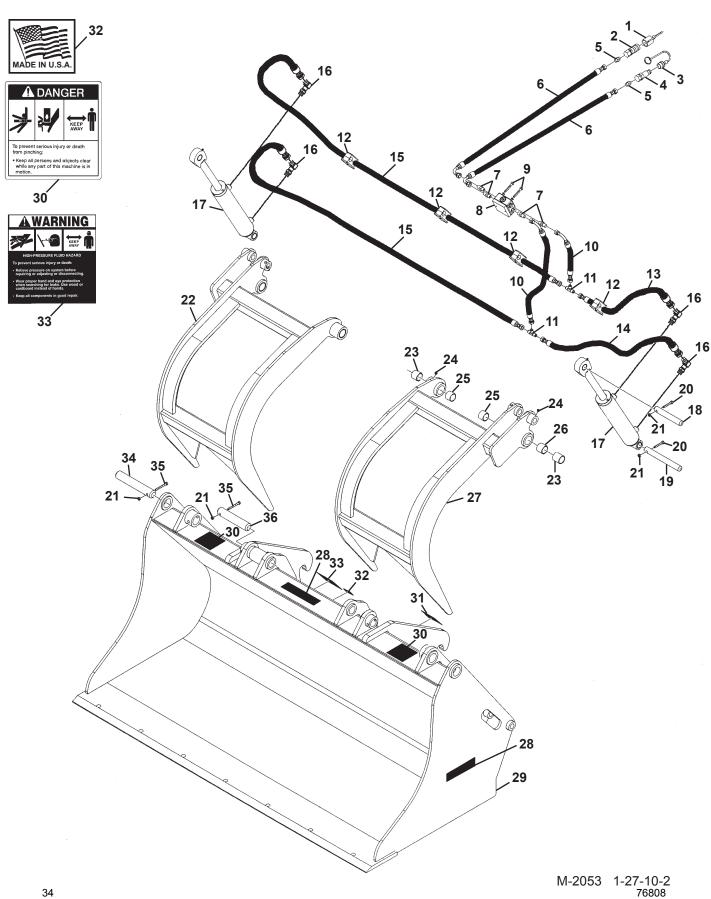


1.00 CUBIC YARD, 88" WIDE - ASSEMBLY #12512

| <u>ITEM</u> | QTY. | PART NO. | DESCRIPTION                               |
|-------------|------|----------|---|
| 1           | 2    | 37896    | Hose .38" X 52" 6FJX-6FJX                 |
| 2           | 2    | 3314     | Tee, 6MJ-6MJ-6MJ                          |
| 3           | 4    | 81358    | Replacement Hose Clamp                    |
| 4           | 4    | 3434     | 90° Elbow, 6MBo-6MJ                       |
| 5           | 2    | 35424    | Hose .38" X 76" 6FJX-6FJX                 |
| 6           | 2    | 37837    | Hose .38" X 24" 6FJX-6FJX                 |
| 7           | 2    | 89117    | Cylinder Assembly                         |
| 8           | 2    | 14138    | Cylinder Pin, 1.00" x 6.75"               |
| 9           | 2    | 14140    | Cylinder Pin, 1.00" x 9.06"               |
| 10          | 4    | 1277     | .31" UNF x 2.25" Hex Capscrew             |
| 11          | 8    | 1502     | .31" Lock Washer                          |
|             | 8    | 4845     | Nut, .31-24                               |
| 12          | 1    | 18022    | Right Grapple Hook                        |
| 13          | 4    | 14550    | Split Bushing, 1.75" x 1.50" x 1.75"      |
| 14          | 4    | 9371     | Grease Fitting                            |
| 15          | 4    | 14760    | Split Bushing, 1.75" x 1.50" x 1.25"      |
| 16          | 2    | 14551    | Spacer                                    |
| 17          | 1    | 18023    | Left Grapple Hook                         |
| 18          | 3    | Varies   | Logo                                      |
| 19          | 1    | 18182    | Bucket                                    |
| 20          | 2    | 40149    | Pinch Point Danger Decal                  |
| 21          | 1    |          | Serial Number Identification Tag Location |
| 22          | 1    | 4338     | Made in USA Decal                         |
| 23          | 1    | 40151    | High Pressure Warning Decal               |
| 24          | 2    | 14139    | Outer Pivot Pin, 1.50" x 9.13"            |
| 25          | 4    | 1279     | .31" UNF x 2.75" Hex Capscrew             |
| 26          | 2    | 14289    | Inner Pivot Pin, 1.50" x 7.63"            |
| 27          | 2    | 308688   | Rollback Bumper                           |
| 28          | 2    | 2533     | Lock Washer, 12MM                         |
|             | 2    | 2560     | M12 Hex Nut                               |

**NOTE:** Optional cutting edge #24508 is available for this bucket.

1.00 CUBIC YARD, 75" WIDE - ASSEMBLY #12719

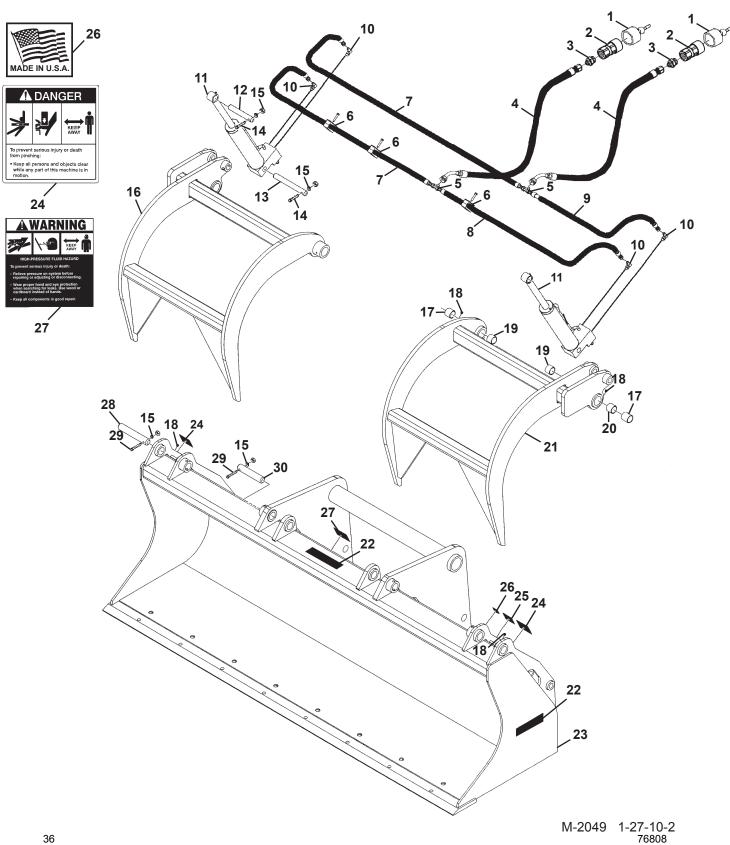


1.00 CUBIC YARD, 75" WIDE - ASSEMBLY #12719

| <u>ITEM</u> | QTY.   | PART NO.       | DESCRIPTION                                      |
|-------------|--------|----------------|--|
| 1           | 1      | 32548          | Female Quick Coupler Cover                       |
| 2<br>3      | 1<br>1 | 84928<br>32549 | Female Quick Coupler Male Quick Coupler          |
| 4           | 1      | 84923          | Male Quick Coupler                               |
| 5           | 2      | 3269           | Straight Connector, 8MBo-6MJ                     |
|             |        |                | 5 to 1.9. to 2 to 1.1. 2 to 1.1. 2               |
| 6           | 2      | 37882          | Hose .38" x 76" 6FJX-6FJX90°                     |
| 7           | 4      | 3457           | Bulkhead Connector, 6MBo-6MJ                     |
| 8           | 1      | 88536          | Valve  |
| 9           | 2      | 1026           | .31 UNC x 2.00" Hex Capscrew                     |
| 10          | 2<br>2 | 1502<br>37860  | .31" Lock Washer<br>Hose .38" x 22" 6FJX-6FJX90° |
| 10          | 2      | 37000          | HUSE .30 X 22 0FJA-0FJA90                        |
| 11          | 2      | 3314           | Tee, 6MJ-6MJ-6MJ                                 |
| 12          | 4      | 81358          | Replacement Hose Clamp                           |
| 13          | 1      | 37883          | Hose .38" x 23" 6FJX-6FJX                        |
| 14          | 1      | 37884          | Hose .38" x 21" 6FJX-6FJX                        |
| 15          | 2      | 37887          | Hose .38" x 64" 6FJX-6FJX                        |
| 16          | 4      | 3434           | 90° Elbow, 6MBo-6MJ                              |
| 17          | 2      | 102277         | Cylinder Assembly                                |
| 18          | 2      | 14138          | Cylinder Pin, 1.00" x 6.75"                      |
| 19          | 2      | 14140          | Cylinder Pin, 1.00" x 9.06"                      |
| 20          | 4      | 1050           | .38" UNF x 2.75" Hex Capscrew                    |
| 21          | 8      | 1837           | .38" UNC Deformed Lock Nut                       |
| 22          | 1      | 16114          | Right Grapple Hook                               |
| 23          | 4      | 14550          | Split Bushing, 1.75" x 1.50" x 1.75"             |
| 24          | 4      | 9371           | Grease Fitting                                   |
| 25          | 4      | 14760          | Split Bushing, 1.75" x 1.50" x 1.25"             |
| 26          | 2      | 14551          | Spacer   |
| 27          | 1      | 16113          | Left Grapple Hook                                |
| 28          | 3      | Varies         | Logo   |
| 29          | 1      | 16112          | Bucket   |
| 30          | 2      | 40149          | Pinch Point Danger Decal                         |
| 31          | 1      |                | Serial Number Identification Tag Location        |
| 32          | 1      | 4338           | Made in USA Decal                                |
| 33          | 1      | 40151          | High Pressure Warning Decal                      |
| 34          | 2      | 14139          | Outer Pivot Pin, 1.50" x 9.13"                   |
| 35          | 4      | 1048           | .38" UNC x 2.25" Hex Capscrew                    |
| 36          | 2      | 14289          | Inner Pivot Pin, 1.50" x 7.63"                   |

**NOTE:** Optional cutting edge #12720 is available for this bucket.

1.00 CUBIC YARD, 90" WIDE - ASSEMBLY #12773

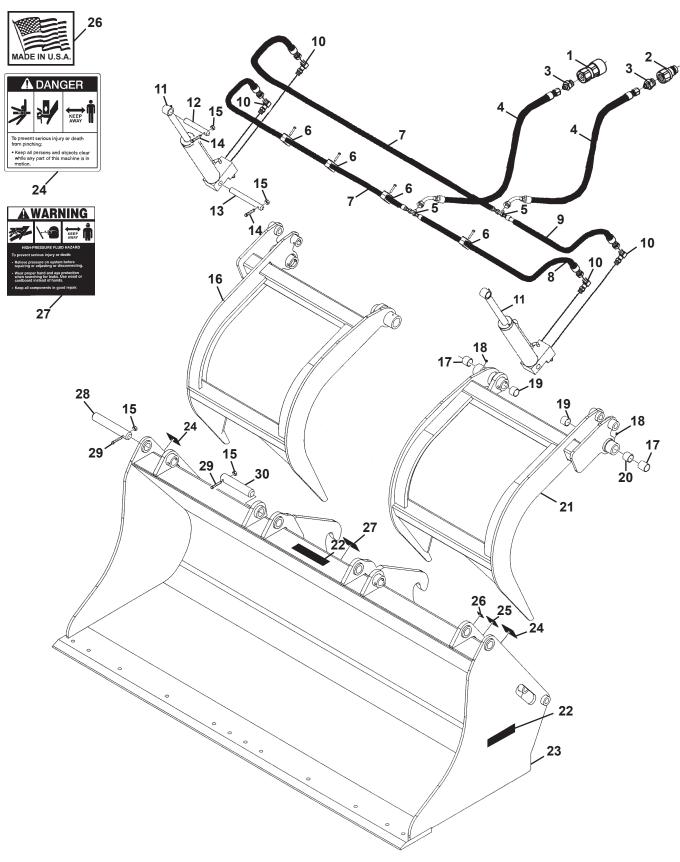


1.00 CUBIC YARD, 90" WIDE - ASSEMBLY #12773

| 1 2 32548 Female Quick Coupler Cover<br>2 2 84928 Female Quick Coupler<br>3 2 3269 Straight Connector, 8MBo-6MJ |        |
|---|--------|
| 3 2 3269 Straight Connector, 8MBo-6MJ   |        |
| · · · · · · · · · · · · · · · · · · ·   |        |
| 4 2 37882 Hose .38" x 76" 6FJX-6FJX90°  |        |
| 4 2 37882 Hose .38" x 76" 6FJX-6FJX90°<br>5 2 3314 Tee, 6MJ-6MJ   |        |
| 5 Z 3014 Tee, divid divid divid   |        |
| 6 3 81358 Replacement Hose Clamp  |        |
| 7 2 37782 Hose .38" x 70" 6FJX-6FJX   |        |
| 8 1 37884 Hose .38" x 21" 6FJX-6FJX   |        |
| 9 1 37883 Hose .38" x 23" 6FJX-6FJX   |        |
| 10 4 3434 90° Elbow, 6MBo-6MJ   |        |
| 11 2 89113 Cylinder Assembly  |        |
| 12 2 14138 Cylinder Pin, 1.00" x 6.75"  |        |
| 13 2 14140 Cylinder Pin, 1.00" x 9.06"  |        |
| 14 4 1299 .38" UNF x 2.50" Hex Capscrew   |        |
| 15 8 1503 .38" Lock Washer  |        |
| 8 1476 .38" UNF Hex Nut   |        |
| 16 1 32145 Right Grapple Hook   |        |
| 17 4 14550 Split Bushing, 1.75" x 1.50" x 1.75"   |        |
| 18 4 9371 Grease Fitting  |        |
| 19 4 14760 Split Bushing, 1.75" x 1.50" x 1.25"   |        |
| 20 2 14551 Spacer   |        |
| 21 1 32146 Left Grapple Hook  |        |
| 22 3 Varies Logo  |        |
| 23 1 103871 Bucket  |        |
| 24 2 40149 Pinch Point Danger Decal   |        |
| 25 1 Serial Number Identification Tag Lo  | cation |
| 26 1 4338 Made in USA Decal   |        |
| 27 1 40151 High Pressure Warning Decal  |        |
| 28 2 14139 Outer Pivot Pin, 1.50" x 9.13"   |        |
| 29 4 1301 .38" UNF x 3.00" Hex Capscrew   |        |
| 30 2 14289 Inner Pivot Pin, 1.50" x 7.63"   |        |

NOTE: Optional cutting edge #12297 is available for this bucket.

1.00 CUBIC YARD, 88" WIDE - ASSEMBLY #12783

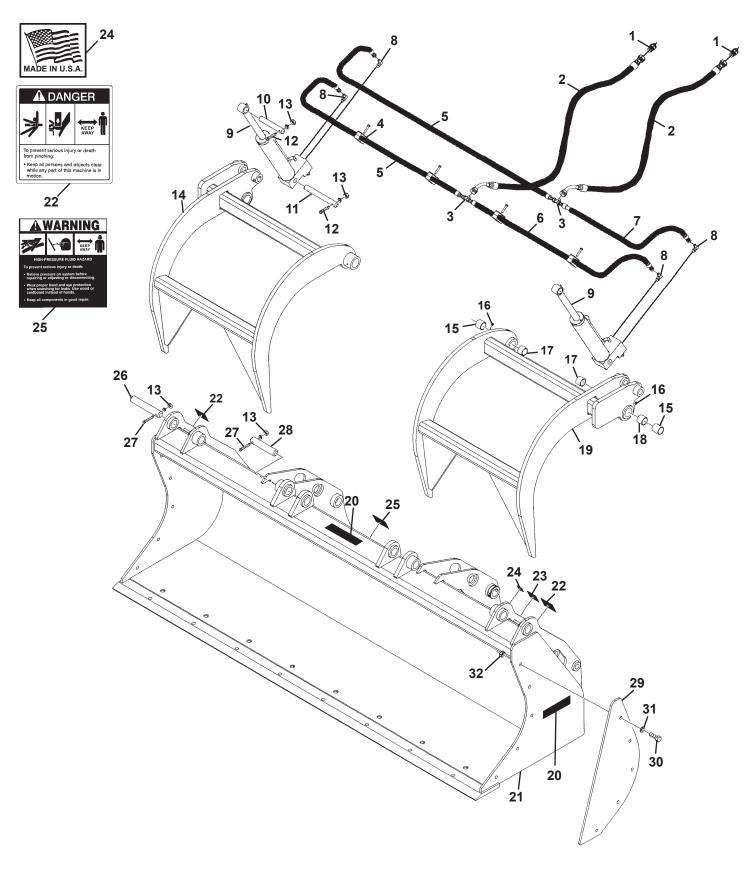


1.00 CUBIC YARD, 88" WIDE - ASSEMBLY #12783

| <u>ITEM</u> | QTY.   | PART NO.       | DESCRIPTION                                |
|-------------|--------|----------------|--|
| 1<br>2      | 1<br>1 | 84928<br>84923 | Female Quick Coupler<br>Male Quick Coupler |
| 3           | 2      | 3269           | Straight Connector, 8MBo-6MJ               |
| 4           | 2      | 37882          | Hose .38" x 76" 6FJX-6FJX90°               |
| 5           | 2      | 3314           | Tee, 6MJ-6MJ-6MJ                           |
| 6           | 4      | 81358          | Replacement Hose Clamp                     |
| 7           | 2      | 35424          | Hose .38" x 76" 6FJX-6FJX                  |
| 8           | 1      | 37884          | Hose .38" x 21" 6FJX-6FJX                  |
| 9           | 1      | 37883          | Hose .38" x 23" 6FJX-6FJX                  |
| 10          | 4      | 3434           | 90° Elbow, 6MBo-6MJ                        |
| 11          | 2      | 102273         | Cylinder Assembly                          |
| 12          | 2      | 14138          | Cylinder Pin, 1.00" x 6.75"                |
| 13          | 2      | 14140          | Cylinder Pin, 1.00" x 9.06"                |
| 14          | 4      | 1048           | .38" UNC x 2.25" Hex Capscrew              |
| 15          | 8      | 1837           | .38" UNC Deformed Lock Nut                 |
| 16          | 1      | 18022          | Right Grapple Hook                         |
| 17          | 4      | 14550          | Split Bushing, 1.75" x 1.50" x 1.75"       |
| 18          | 4      | 9371           | Grease Fitting                             |
| 19          | 4      | 14760          | Split Bushing, 1.75" x 1.50" x 1.25"       |
| 20          | 2      | 14551          | Spacer                                     |
| 21          | 1      | 18023          | Left Grapple Hook                          |
| 22          | 3      | Varies         | Logo                                       |
| 23          | 1      | 104342         | Bucket                                     |
| 24          | 2      | 40149          | Pinch Point Danger Decal                   |
| 25          | 1      |                | Serial Number Identification Tag Location  |
| 26          | 1      | 4338           | Made in USA Decal                          |
| 27          | 1      | 40151          | High Pressure Warning Decal                |
| 28          | 2      | 14139          | Outer Pivot Pin, 1.50" x 9.13"             |
| 29          | 4      | 1050           | .38" UNC x 2.75" Hex Capscrew              |
| 30          | 2      | 14289          | Inner Pivot Pin, 1.50" x 7.63"             |

**NOTE:** Optional cutting edge #24508 is available for this bucket.

1.25 CUBIC YARD, 90" WIDE - ASSEMBLY #12405

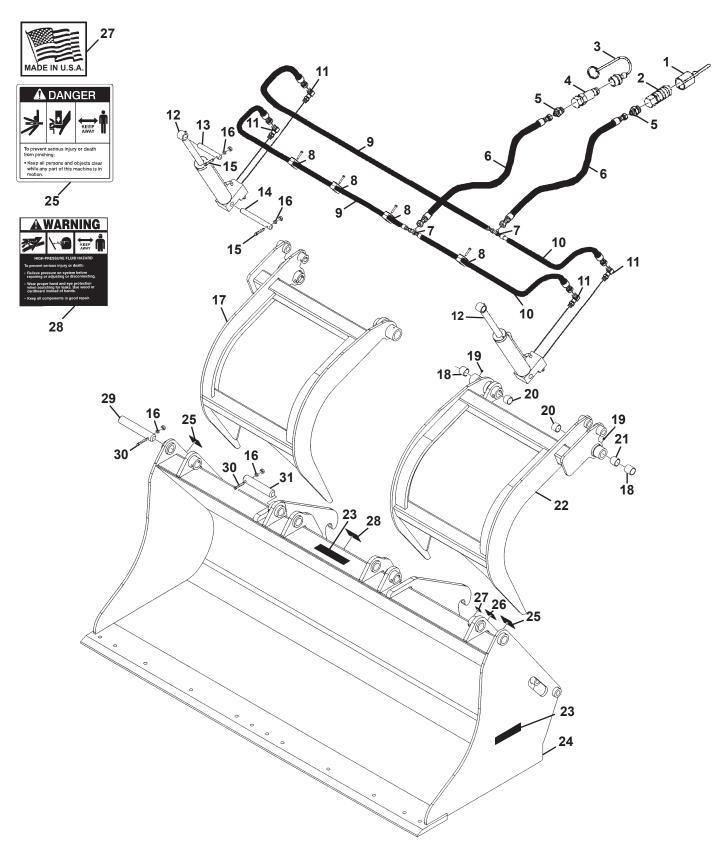


1.25 CUBIC YARD, 90" WIDE - ASSEMBLY #12405

| <u>ITEM</u> | QTY. | PART NO. | DESCRIPTION                               |
|-------------|------|----------|---|
| 1           | 2    | 30201    | Straight Connector, 12MB0-6MJ             |
| 2           | 2    | 37882    | Hose .38" x 76" 6FJX-6FJX90°              |
| 3           | 2    | 3314     | Tee, 6MJ-6MJ-6MJ                          |
| 4           | 4    | 81358    | Replacement Hose Clamp                    |
| 5           | 2    | 37782    | Hose .38" x 70" 6FJX-6FJX                 |
| 6           | 1    | 37884    | Hose .38" x 21" 6FJX-6FJX                 |
| 7           | 1    | 37883    | Hose .38" x 23" 6FJX-6FJX                 |
| 8           | 4    | 3434     | 90° Elbow, 6MBo-6MJ                       |
| 9           | 2    | 89113    | Cylinder Assembly                         |
| 10          | 2    | 14138    | Cylinder Pin, 1.00" x 6.75"               |
| 11          | 2    | 14140    | Cylinder Pin, 1.00" x 9.06"               |
| 12          | 4    | 1299     | .38" UNF x 2.50" Hex Capscrew             |
| 13          | 8    | 1503     | .38" Lock Washer                          |
|             | 8    | 1476     | .38" UNF Hex Nut                          |
| 14          | 1    | 32145    | Right Grapple Hook                        |
| 15          | 4    | 14550    | Split Bushing, 1.75" x 1.50" x 1.75"      |
| 16          | 4    | 9371     | Grease Fitting                            |
| 17          | 4    | 14760    | Split Bushing, 1.75" x 1.50" x 1.25"      |
| 18          | 2    | 14551    | Spacer                                    |
| 19          | 1    | 32146    | Left Grapple Hook                         |
| 20          | 3    | Varies   | Logo                                      |
| 21          | 1    | 308523   | Bucket                                    |
| 22          | 2    | 40149    | Pinch Point Danger Decal                  |
| 23          | 1    |          | Serial Number Identification Tag Location |
| 24          | 1    | 4338     | Made in USA Decal                         |
| 25          | 1    | 40151    | High Pressure Warning Decal               |
| 26          | 2    | 14139    | Outer Pivot Pin, 1.50" x 9.13"            |
| 27          | 4    | 1301     | .38" UNF x 3.00" Hex Capscrew             |
| 28          | 2    | 14289    | Inner Pivot Pin, 1.50" x 7.63"            |
| 29          | 1    | 308550   | Bolt-On Side Plate                        |
| 30          | 10   | 1811     | .50" UNC x 1.50" Hex Capscrew, Grade 8    |
| 31          | 10   | 1505     | .50" Lock Washer                          |
| 32          | 10   | 1844     | .50" Hex Nut, Grade 8                     |

**NOTE:** Optional cutting edge #12297 is available for this bucket.

1.25 CUBIC YARD, 88" WIDE - ASSEMBLY #12738

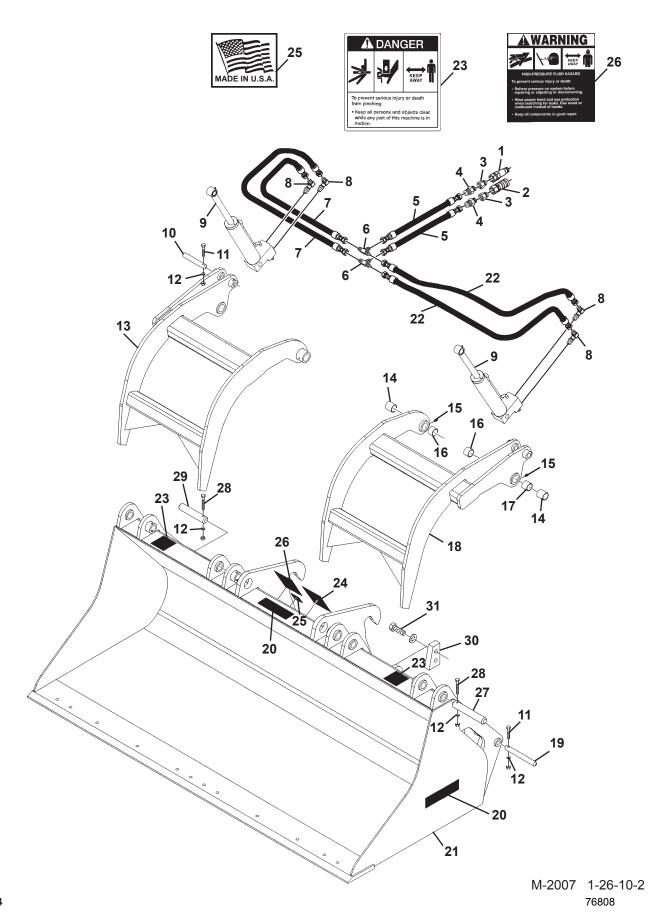


1.25 CUBIC YARD, 88" WIDE - ASSEMBLY #12738

| <u>ITEM</u>                | QTY.                       | PART NO.  | DESCRIPTION  |
|----------------------------|----------------------------|---|--|
| 1                          | 1                          | 32548   | Female Quick Coupler Cover   |
| 2                          | 1                          | 84928   | Female Quick Coupler   |
| 3                          | 1                          | 32549   | Male Quick Coupler Cover   |
| 4                          | 1                          | 84923   | Male Quick Coupler   |
| 5                          | 2                          | 3269  | Straight Connector, 8MBo-6MJ   |
| 6                          | 2                          | 35424   | Hose .38" x 76" 6FJX-6FJX Tee, 6MJ-6MJ-6MJ Replacement Hose Clamp Hose .38" x 52" 6FJX-6FJX Hose .38" x 24" 6FJX-6FJX  |
| 7                          | 2                          | 3314  |  |
| 8                          | 4                          | 81358   |  |
| 9                          | 2                          | 37896   |  |
| 10                         | 2                          | 37837   |  |
| 11                         | 4                          | 3434  | 90° Elbow, 6MBo-6MJ  |
| 12                         | 2                          | 102273  | Cylinder Assembly  |
| 13                         | 2                          | 14138   | Cylinder Pin, 1.00" x 6.75"  |
| 14                         | 2                          | 14140   | Cylinder Pin, 1.00" x 9.06"  |
| 15                         | 4                          | 1277  | .31" UNF x 2.25" Hex Capscrew  |
| 16<br>17<br>18<br>19<br>20 | 8<br>8<br>1<br>4<br>4<br>4 | 1502<br>4845<br>18022<br>14550<br>9371<br>14760 | .31" Lock Washer<br>.31-24 UNF Nut<br>Right Grapple Hook<br>Split Bushing, 1.75" x 1.50" x 1.75"<br>Grease Fitting<br>Split Bushing, 1.75" x 1.50" x 1.25"       |
| 21                         | 2                          | 14551   | Spacer Left Grapple Hook Logo Bucket Pinch Point Danger Decal  |
| 22                         | 1                          | 18023   |  |
| 23                         | 3                          | Varies  |  |
| 24                         | 1                          | 102507  |  |
| 25                         | 2                          | 40149   |  |
| 26<br>27<br>28<br>29<br>30 | 1<br>1<br>1<br>2<br>4      | 4338<br>40151<br>14139<br>1279                  | Serial Number Identification Tag Location<br>Made in USA Decal<br>High Pressure Warning Decal<br>Outer Pivot Pin, 1.50" x 9.13"<br>.31" UNF x 2.75" Hex Capscrew |
| 31                         | 2                          | 14289   | Inner Pivot Pin, 1.50" x 7.63"   |

**NOTE:** Optional cutting edge #24508 is available for this bucket.

1.75 CUBIC YARD, 96" WIDE - ASSEMBLY #12439

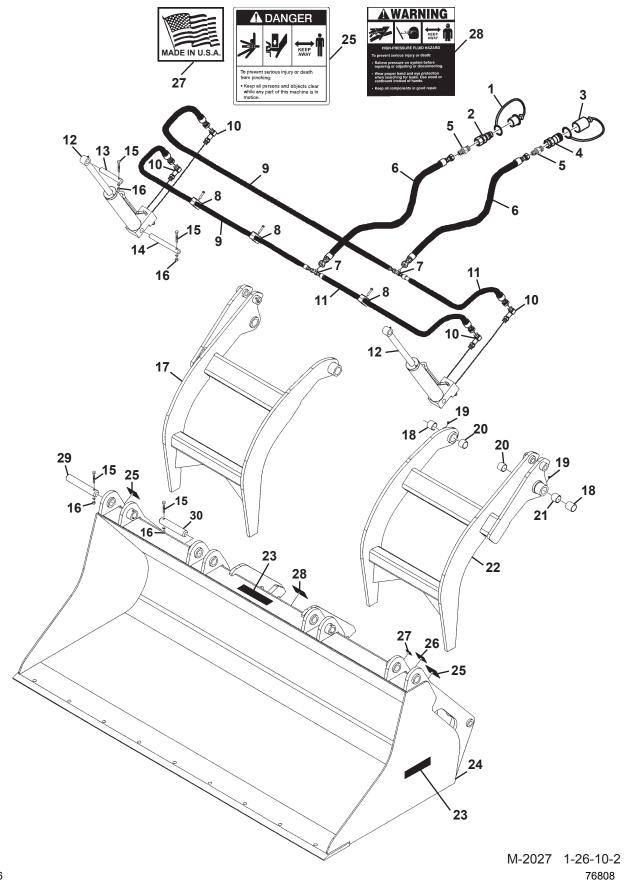


1.75 CUBIC YARD, 96" WIDE - ASSEMBLY #12439

| 1         1         22519         Male Quick Coupler           2         1         22518         Female Quick Coupler           3         2         30198         Straight Connector, 12MBo-10FBo           4         2         22552         Straight Connector, 12MBo-10FBo           5         2         37998         Hose .38" X 45.50"         8FFS-6FFS, HS           6         2         30203         Tee, 6MFS-6MFS-6MFS           7         2         37787         Hose .38" X 68"         6FFS-6FFS           8         4         30204         90° Elbow, 6MBo-6MFS, Adj           9         2         89117         Cylinder Pin, 1.00" x 6.75"           10         2         14138         Cylinder Pin, 1.00" x 6.75"           11         4         1277         .31" UNF x 2.25" Hex Capscrew           12         8         1502         .31" Lock Washer           12         8         4845         .31" UNF Nut           13         1         32522         Right Grapple Hook           14         4         14550         Split Bushing, 1.75" x 1.50" x 1.25"           15         4         9371         Grease Fitting           16         4 <td< th=""><th><u>ITEM</u></th><th>QTY.</th><th>PART NO.</th><th>DESCRIPTION</th></td<> | <u>ITEM</u> | QTY. | PART NO. | DESCRIPTION                            |
|---|-------------|------|----------|--|
| 3         2         30198         Straight Connector, 12MBo-10FBo           4         2         22552         Straight Connector, 10MBo-8MFF           5         2         37998         Hose .38" X 45.50" 8FFS-6FFS, HS           6         2         30203         Tee, 6MFS-6MFS-6MFS           7         2         37787         Hose .38" X 68" 6FFS-6FFS           8         4         30204         90° Elbow, 6MBo-6MFS, Adj           9         2         89117         Cylinder Assembly           10         2         14138         Cylinder Pin, 1.00" x 6.75"           11         4         1277         .31" UNF x 2.25" Hex Capscrew           12         8         1502         .31" Lock Washer           14         4         14550         Split Bushing, 1.75" x 1.50" x 1.75"           15         4         9371         Grease Fitting           16         4         14760         Split Bushing, 1.75" x 1.50" x 1.25"           17         2         14551         Spacer           18         1         32523         Left Grapple Hook           19         2         14140         Cylinder Pin, 1.00" x 9.06"           20         3         Varies <td< td=""><td>1</td><td>1</td><td>22519</td><td>Male Quick Coupler</td></td<> | 1           | 1    | 22519    | Male Quick Coupler                     |
| 4         2         22552         Straight Connector, 10MBo-8MFF           5         2         37998         Hose .38" X 45.50" 8FFS-6FFS, HS           6         2         37998         Hose .38" X 45.50" 8FFS-6FFS, HS           6         2         37787         Hose .38" X 68" 6FFS-6FFS           8         4         30204         90° Elbow, 6MBo-6MFS, Adj           9         2         89117         Cylinder Assembly           10         2         14138         Cylinder Pin, 1.00" x 6.75"           11         4         1277         .31" UNF x 2.25" Hex Capscrew           12         8         1502         .31" Lock Washer           12         8         1502         .31" Lock Washer           13         1         32522         Right Grapple Hook           14         4         14550         Split Bushing, 1.75" x 1.50" x 1.25"           15         4         9371         Grease Fitting           16         4         14760         Split Bushing, 1.75" x 1.50" x 1.25"           17         2         14551         Spacer           18         1         32523         Left Grapple Hook           19         2         14140         Cylinder Pi  |             | 1    | 22518    | Female Quick Coupler                   |
| 5 2 37998 Hose .38" X 45.50" 8FFS-6FFS, HS 6 2 30203 Tee, 6MFS-6MFS-6MFS 7 2 37787 Hose .38" X 68" 6FFS-6FFS 8 4 30204 90° Elbow, 6MBo-6MFS, Adj 9 2 89117 Cylinder Assembly 10 2 14138 Cylinder Pin, 1.00" x 6.75"  11 4 1277 .31" UNF x 2.25" Hex Capscrew 12 8 1502 .31" Lock Washer 8 4845 .31" UNF Nut 13 1 32522 Right Grapple Hook 14 4 14550 Split Bushing, 1.75" x 1.50" x 1.75" 15 4 9371 Grease Fitting  16 4 14760 Split Bushing, 1.75" x 1.50" x 1.25" 17 2 14551 Spacer 18 1 32523 Left Grapple Hook 19 2 14140 Cylinder Pin, 1.00" x 9.06" 20 3 Varies Logo  21 1 17073 Bucket 3 81358 Replacement Hose Clamp 22 2 37786 Hose .38" X 43" 6FFS-6FFS 23 2 40149 Pinch Point Danger Decal 24 1 Serial Number Identification Tag Location 25 1 4338 Made in USA Decal  26 1 40151 High Pressure Warning Decal 27 2 14139 Outer Pivot Pin, 1.50" x 9.13" 28 4 1279 .31" UNF x 2.75" Hex Capscrew 29 2 14289 Inner Pivot Pin, 1.50" x 7.63" 30 2 14228 Stop Block  31 4 10012 .75" UNC x 2.25" Hex Capscrew, Grade 8   |             |      | 30198    | •                                      |
| 6 2 30203 Tee, 6MFS-6MFS 6FFS-6FFS 7 2 37787 Hose .38" X 68" 6FFS-6FFS 8 4 30204 90° Elbow, 6MBo-6MFS, Adj 9 2 89117 Cylinder Assembly 10 2 14138 Cylinder Pin, 1.00" x 6.75"  11 4 1277 .31" UNF x 2.25" Hex Capscrew 12 8 1502 .31" Lock Washer 8 4845 .31" UNF Nut 13 1 32522 Right Grapple Hook 14 4 14550 Split Bushing, 1.75" x 1.50" x 1.75" 15 4 9371 Grease Fitting  16 4 14760 Split Bushing, 1.75" x 1.50" x 1.25" 17 2 14551 Spacer 18 1 32523 Left Grapple Hook 19 2 14140 Cylinder Pin, 1.00" x 9.06" 20 3 Varies Logo  21 1 17073 Bucket 3 81358 Replacement Hose Clamp 22 2 37786 Hose .38" X 43" 6FFS-6FFS 23 2 40149 Pinch Point Danger Decal 24 1 Serial Number Identification Tag Location 25 1 4338 Made in USA Decal  26 1 40151 High Pressure Warning Decal 27 2 14139 Outer Pivot Pin, 1.50" x 9.13" 28 4 1279 .31" UNF x 2.75" Hex Capscrew 29 2 14289 Inner Pivot Pin, 1.50" x 7.63" 30 2 14228 Stop Block  31 4 10012 .75" UNC x 2.25" Hex Capscrew, Grade 8   |             |      |          |  |
| 7         2         37787         Hose .38" X 68" 6FFS-6FFS           8         4         30204         90° Elbow, 6MBo-6MFS, Adj           9         2         89117         Cylinder Assembly           10         2         14138         Cylinder Pin, 1.00" x 6.75"           11         4         1277         .31" UNF x 2.25" Hex Capscrew           12         8         1502         .31" UNF Nut           13         1         32522         Right Grapple Hook           14         4         14550         Split Bushing, 1.75" x 1.50" x 1.75"           15         4         9371         Grease Fitting           16         4         14760         Split Bushing, 1.75" x 1.50" x 1.25"           17         2         14551         Spacer           18         1         32523         Left Grapple Hook           19         2         14140         Cylinder Pin, 1.00" x 9.06"           20         3         Varies         Logo           21         1         17073         Bucket           3         81358         Replacement Hose Clamp           22         2         37786         Hose .38" X 43" 6FFS-6FFS           23 <td< td=""><td>5</td><td>2</td><td>37998</td><td>Hose .38" X 45.50" 8FFS-6FFS, HS</td></td<>             | 5           | 2    | 37998    | Hose .38" X 45.50" 8FFS-6FFS, HS       |
| 8       4       30204       90° Elbow, 6MBo-6MFS, Adj         9       2       89117       Cylinder Assembly         10       2       14138       Cylinder Pin, 1.00" x 6.75"         11       4       1277       .31" UNF x 2.25" Hex Capscrew         12       8       1502       .31" Lock Washer         8       4845       .31" UNF Nut         13       1       32522       Right Grapple Hook         14       4       14550       Split Bushing, 1.75" x 1.50" x 1.75"         15       4       9371       Grease Fitting         16       4       14760       Split Bushing, 1.75" x 1.50" x 1.25"         17       2       14551       Spacer         18       1       32523       Left Grapple Hook         19       2       14140       Cylinder Pin, 1.00" x 9.06"         20       3       Varies       Logo         21       1       17073       Bucket         3       81358       Replacement Hose Clamp         22       2       37786       Hose .38" X 43" 6FFS-6FFS         23       2       40149       Pinch Point Danger Decal         24       1        S   |             |      | 30203    |  |
| 9 2 89117 Cylinder Assembly 10 2 14138 Cylinder Pin, 1.00" x 6.75"  11 4 1277 .31" UNF x 2.25" Hex Capscrew 12 8 1502 .31" Lock Washer 8 4845 .31" UNF Nut 13 1 32522 Right Grapple Hook 14 4 14550 Split Bushing, 1.75" x 1.50" x 1.75" 15 4 9371 Grease Fitting  16 4 14760 Split Bushing, 1.75" x 1.50" x 1.25" 17 2 14551 Spacer 18 1 32523 Left Grapple Hook 19 2 14140 Cylinder Pin, 1.00" x 9.06" 20 3 Varies Logo  21 1 17073 Bucket 3 81358 Replacement Hose Clamp 22 2 37786 Hose .38" X 43" 6FFS-6FFS 23 2 40149 Pinch Point Danger Decal 24 1 Serial Number Identification Tag Location 25 1 4338 Made in USA Decal  26 1 40151 High Pressure Warning Decal 27 2 14139 Outer Pivot Pin, 1.50" x 9.13" 28 4 1279 .31" UNF x 2.75" Hex Capscrew 29 2 14289 Inner Pivot Pin, 1.50" x 7.63" 30 2 14228 Stop Block  31 4 10012 .75" UNC x 2.25" Hex Capscrew, Grade 8  |             |      |          |  |
| 10 2 14138 Cylinder Pin, 1.00" x 6.75"  11 4 1277 .31" UNF x 2.25" Hex Capscrew 12 8 1502 .31" Lock Washer 8 4845 .31" UNF Nut 13 1 32522 Right Grapple Hook 14 4 14550 Split Bushing, 1.75" x 1.50" x 1.75" 15 4 9371 Grease Fitting  16 4 14760 Split Bushing, 1.75" x 1.50" x 1.25" 17 2 14551 Spacer 18 1 32523 Left Grapple Hook 19 2 14140 Cylinder Pin, 1.00" x 9.06" 20 3 Varies Logo  21 1 17073 Bucket 3 81358 Replacement Hose Clamp 22 2 37786 Hose .38" X 43" 6FFS-6FFS 23 2 40149 Pinch Point Danger Decal 24 1 Serial Number Identification Tag Location 25 1 4338 Made in USA Decal  26 1 40151 High Pressure Warning Decal 27 2 14139 Outer Pivot Pin, 1.50" x 9.13" 28 4 1279 .31" UNF x 2.75" Hex Capscrew 29 2 14289 Inner Pivot Pin, 1.50" x 7.63" 30 2 14228 Stop Block  31 4 10012 .75" UNC x 2.25" Hex Capscrew, Grade 8  |             |      |          |  |
| 11  |             |      |          |  |
| 12       8       1502       .31" Lock Washer         8       4845       .31" UNF Nut         13       1       32522       Right Grapple Hook         14       4       14550       Split Bushing, 1.75" x 1.50" x 1.75"         15       4       9371       Grease Fitting         16       4       14760       Split Bushing, 1.75" x 1.50" x 1.25"         17       2       14551       Spacer         18       1       32523       Left Grapple Hook         19       2       14140       Cylinder Pin, 1.00" x 9.06"         20       3       Varies       Logo         21       1       17073       Bucket         3       81358       Replacement Hose Clamp         22       2       37786       Hose .38" X 43" 6FFS-6FFS         23       2       40149       Pinch Point Danger Decal         24       1        Serial Number Identification Tag Location         25       1       4338       Made in USA Decal         26       1       40151       High Pressure Warning Decal         27       2       14139       Outer Pivot Pin, 1.50" x 9.13"         28       4       127  | 10          | 2    | 14138    | Cylinder Pin, 1.00" x 6.75"            |
| 8       4845       .31" UNF Nut         13       1       32522       Right Grapple Hook         14       4       14550       Split Bushing, 1.75" x 1.50" x 1.75"         15       4       9371       Grease Fitting         16       4       14760       Split Bushing, 1.75" x 1.50" x 1.25"         17       2       14551       Spacer         18       1       32523       Left Grapple Hook         19       2       14140       Cylinder Pin, 1.00" x 9.06"         20       3       Varies       Logo         21       1       17073       Bucket         3       81358       Replacement Hose Clamp         22       2       37786       Hose .38" X 43" 6FFS-6FFS         23       2       40149       Pinch Point Danger Decal         24       1        Serial Number Identification Tag Location         25       1       4338       Made in USA Decal         26       1       40151       High Pressure Warning Decal         27       2       14139       Outer Pivot Pin, 1.50" x 9.13"         28       4       1279       .31" UNF x 2.75" Hex Capscrew         30       2   |             |      |          | · · · · · · · · · · · · · · · · · · ·  |
| 13       1       32522       Right Grapple Hook         14       4       14550       Split Bushing, 1.75" x 1.50" x 1.75"         15       4       9371       Grease Fitting         16       4       14760       Split Bushing, 1.75" x 1.50" x 1.25"         17       2       14551       Spacer         18       1       32523       Left Grapple Hook         19       2       14140       Cylinder Pin, 1.00" x 9.06"         20       3       Varies       Logo         21       1       17073       Bucket         3       81358       Replacement Hose Clamp         22       2       37786       Hose .38" X 43" 6FFS-6FFS         23       2       40149       Pinch Point Danger Decal         24       1        Serial Number Identification Tag Location         25       1       4338       Made in USA Decal         26       1       40151       High Pressure Warning Decal         27       2       14139       Outer Pivot Pin, 1.50" x 9.13"         28       4       1279       .31" UNF x 2.75" Hex Capscrew         29       2       14289       Inner Pivot Pin, 1.50" x 7.63" <tr< td=""><td>12</td><td></td><td></td><td></td></tr<>  | 12          |      |          |  |
| 14       4       14550       Split Bushing, 1.75" x 1.50" x 1.75"         15       4       9371       Grease Fitting         16       4       14760       Split Bushing, 1.75" x 1.50" x 1.25"         17       2       14551       Spacer         18       1       32523       Left Grapple Hook         19       2       14140       Cylinder Pin, 1.00" x 9.06"         20       3       Varies       Logo         21       1       17073       Bucket         20       3       81358       Replacement Hose Clamp         22       2       37786       Hose .38" X 43" 6FFS-6FFS         23       2       40149       Pinch Point Danger Decal         24       1        Serial Number Identification Tag Location         25       1       4338       Made in USA Decal         26       1       40151       High Pressure Warning Decal         27       2       14139       Outer Pivot Pin, 1.50" x 9.13"         28       4       1279       .31" UNF x 2.75" Hex Capscrew         29       2       14289       Inner Pivot Pin, 1.50" x 7.63"         30       2       14228       Stop Block <td>4.0</td> <td></td> <td></td> <td></td>  | 4.0         |      |          |  |
| 15       4       9371       Grease Fitting         16       4       14760       Split Bushing, 1.75" x 1.50" x 1.25"         17       2       14551       Spacer         18       1       32523       Left Grapple Hook         19       2       14140       Cylinder Pin, 1.00" x 9.06"         20       3       Varies       Logo         21       1       17073       Bucket         3       81358       Replacement Hose Clamp         22       2       37786       Hose .38" X 43" 6FFS-6FFS         23       2       40149       Pinch Point Danger Decal         24       1        Serial Number Identification Tag Location         25       1       4338       Made in USA Decal         26       1       40151       High Pressure Warning Decal         27       2       14139       Outer Pivot Pin, 1.50" x 9.13"         28       4       1279       .31" UNF x 2.75" Hex Capscrew         29       2       14289       Inner Pivot Pin, 1.50" x 7.63"         30       2       14228       Stop Block  |             |      |          |  |
| 16  |             |      |          | -                                      |
| 17       2       14551       Spacer         18       1       32523       Left Grapple Hook         19       2       14140       Cylinder Pin, 1.00" x 9.06"         20       3       Varies       Logo         21       1       17073       Bucket         3       81358       Replacement Hose Clamp         22       2       37786       Hose .38" X 43" 6FFS-6FFS         23       2       40149       Pinch Point Danger Decal         24       1        Serial Number Identification Tag Location         25       1       4338       Made in USA Decal         26       1       40151       High Pressure Warning Decal         27       2       14139       Outer Pivot Pin, 1.50" x 9.13"         28       4       1279       .31" UNF x 2.75" Hex Capscrew         29       2       14289       Inner Pivot Pin, 1.50" x 7.63"         30       2       14228       Stop Block          31       4       10012       .75" UNC x 2.25" Hex Capscrew, Grade 8  | 15          | 4    | 9371     | Grease Fitting                         |
| 18       1       32523       Left Grapple Hook         19       2       14140       Cylinder Pin, 1.00" x 9.06"         20       3       Varies       Logo         21       1       17073       Bucket         3       81358       Replacement Hose Clamp         22       2       37786       Hose .38" X 43" 6FFS-6FFS         23       2       40149       Pinch Point Danger Decal         24       1        Serial Number Identification Tag Location         25       1       4338       Made in USA Decal         26       1       40151       High Pressure Warning Decal         27       2       14139       Outer Pivot Pin, 1.50" x 9.13"         28       4       1279       .31" UNF x 2.75" Hex Capscrew         29       2       14289       Inner Pivot Pin, 1.50" x 7.63"         30       2       14228       Stop Block          31       4       10012       .75" UNC x 2.25" Hex Capscrew, Grade 8  |             |      |          | · · · · · · · · · · · · · · · · · · ·  |
| 19 2 14140 Cylinder Pin, 1.00" x 9.06" 20 3 Varies Logo  21 1 17073 Bucket 3 81358 Replacement Hose Clamp 22 2 37786 Hose .38" X 43" 6FFS-6FFS 23 2 40149 Pinch Point Danger Decal 24 1 Serial Number Identification Tag Location 25 1 4338 Made in USA Decal  26 1 40151 High Pressure Warning Decal 27 2 14139 Outer Pivot Pin, 1.50" x 9.13" 28 4 1279 .31" UNF x 2.75" Hex Capscrew 29 2 14289 Inner Pivot Pin, 1.50" x 7.63" 30 2 14228 Stop Block  31 4 10012 .75" UNC x 2.25" Hex Capscrew, Grade 8  |             |      |          | •                                      |
| 20       3       Varies       Logo         21       1       17073       Bucket         3       81358       Replacement Hose Clamp         22       2       37786       Hose .38" X 43" 6FFS-6FFS         23       2       40149       Pinch Point Danger Decal         24       1        Serial Number Identification Tag Location         25       1       4338       Made in USA Decal         26       1       40151       High Pressure Warning Decal         27       2       14139       Outer Pivot Pin, 1.50" x 9.13"         28       4       1279       .31" UNF x 2.75" Hex Capscrew         29       2       14289       Inner Pivot Pin, 1.50" x 7.63"         30       2       14228       Stop Block          31       4       10012       .75" UNC x 2.25" Hex Capscrew, Grade 8  |             |      |          |  |
| 21  |             |      |          |  |
| 3 81358 Replacement Hose Clamp  22 2 37786 Hose .38" X 43" 6FFS-6FFS  23 2 40149 Pinch Point Danger Decal  24 1 Serial Number Identification Tag Location  25 1 4338 Made in USA Decal  26 1 40151 High Pressure Warning Decal  27 2 14139 Outer Pivot Pin, 1.50" x 9.13"  28 4 1279 .31" UNF x 2.75" Hex Capscrew  29 2 14289 Inner Pivot Pin, 1.50" x 7.63"  30 2 14228 Stop Block  31 4 10012 .75" UNC x 2.25" Hex Capscrew, Grade 8   | 20          | 3    | Varies   | Logo                                   |
| 22       2       37786       Hose .38" X 43" 6FFS-6FFS         23       2       40149       Pinch Point Danger Decal         24       1       Serial Number Identification Tag Location         25       1       4338       Made in USA Decal         26       1       40151       High Pressure Warning Decal         27       2       14139       Outer Pivot Pin, 1.50" x 9.13"         28       4       1279       .31" UNF x 2.75" Hex Capscrew         29       2       14289       Inner Pivot Pin, 1.50" x 7.63"         30       2       14228       Stop Block          31       4       10012       .75" UNC x 2.25" Hex Capscrew, Grade 8   | 21          |      |          |  |
| 23       2       40149       Pinch Point Danger Decal         24       1        Serial Number Identification Tag Location         25       1       4338       Made in USA Decal         26       1       40151       High Pressure Warning Decal         27       2       14139       Outer Pivot Pin, 1.50" x 9.13"         28       4       1279       .31" UNF x 2.75" Hex Capscrew         29       2       14289       Inner Pivot Pin, 1.50" x 7.63"         30       2       14228       Stop Block        31       4       10012       .75" UNC x 2.25" Hex Capscrew, Grade 8   |             |      |          |  |
| 24       1        Serial Number Identification Tag Location         25       1       4338       Made in USA Decal         26       1       40151       High Pressure Warning Decal         27       2       14139       Outer Pivot Pin, 1.50" x 9.13"         28       4       1279       .31" UNF x 2.75" Hex Capscrew         29       2       14289       Inner Pivot Pin, 1.50" x 7.63"         30       2       14228       Stop Block    31  4  10012  75" UNC x 2.25" Hex Capscrew, Grade 8   |             |      |          |  |
| 25 1 4338 Made in USA Decal  26 1 40151 High Pressure Warning Decal 27 2 14139 Outer Pivot Pin, 1.50" x 9.13" 28 4 1279 .31" UNF x 2.75" Hex Capscrew 29 2 14289 Inner Pivot Pin, 1.50" x 7.63" 30 2 14228 Stop Block  31 4 10012 .75" UNC x 2.25" Hex Capscrew, Grade 8  |             |      | 40149    |  |
| 26 1 40151 High Pressure Warning Decal 27 2 14139 Outer Pivot Pin, 1.50" x 9.13" 28 4 1279 .31" UNF x 2.75" Hex Capscrew 29 2 14289 Inner Pivot Pin, 1.50" x 7.63" 30 2 14228 Stop Block 31 4 10012 .75" UNC x 2.25" Hex Capscrew, Grade 8  |             |      |          |  |
| 27       2       14139       Outer Pivot Pin, 1.50" x 9.13"         28       4       1279       .31" UNF x 2.75" Hex Capscrew         29       2       14289       Inner Pivot Pin, 1.50" x 7.63"         30       2       14228       Stop Block         31       4       10012       .75" UNC x 2.25" Hex Capscrew, Grade 8   | 25          | 1    | 4338     | Made in USA Decal                      |
| 28  |             |      |          | S S                                    |
| 29 2 14289 Inner Pivot Pin, 1.50" x 7.63"<br>30 2 14228 Stop Block<br>31 4 10012 .75" UNC x 2.25" Hex Capscrew, Grade 8   |             |      |          |  |
| <ul> <li>30 2 14228 Stop Block</li> <li>31 4 10012 .75" UNC x 2.25" Hex Capscrew, Grade 8</li> </ul>  |             |      |          |  |
| 31 4 10012 .75" UNC x 2.25" Hex Capscrew, Grade 8   |             |      |          |  |
| · · · · · · · · · · · · · · · · · · ·   | 30          | 2    | 14228    | Stop Block                             |
| · · · · · · · · · · · · · · · · · · ·   | 31          | 4    | 10012    | .75" UNC x 2.25" Hex Capscrew. Grade 8 |
|   |             |      |          | •                                      |

**NOTE:** Optional cutting edge #14611 is available for this bucket.

1.75 CUBIC YARD, 96" WIDE - ASSEMBLY #12700



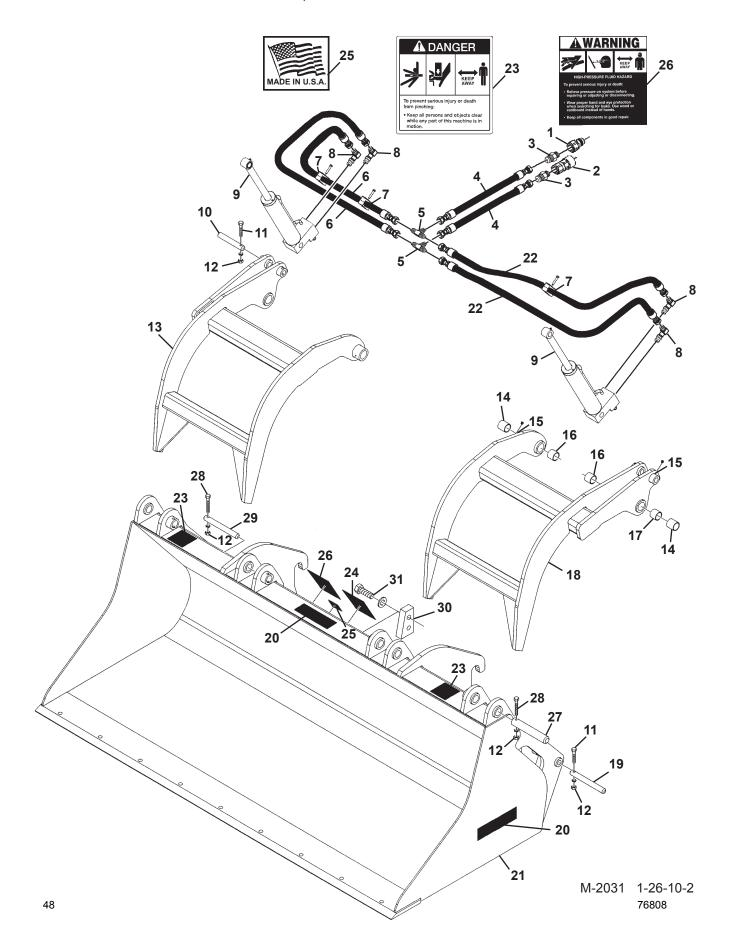
46

1.75 CUBIC YARD, 96" WIDE - ASSEMBLY #12700

| <u>ITEM</u> | QTY. | PART NO. | DESCRIPTION                               |
|-------------|------|----------|---|
| 1           | 1    | 51753    | Dust Cap                                  |
| 2           | 1    | 15109    | Male Quick Coupler                        |
| 3           | 1    | 51754    | Dust Plug                                 |
| 4           | 1    | 15110    | Female Quick Coupler                      |
| 5           | 2    | 3125     | Straight Connector, 6MJ-8MP               |
| 6           | 2    | 35424    | Hose .38" X 76" 6FJX-6FJX                 |
| 7           | 2    | 3314     | Tee, 6MJ-6MJ-6MJ                          |
| 8           | 3    | 81358    | Replacement Hose Clamp                    |
| 9           | 2    | 37887    | Hose .38" X 64" 6FJX-6FJX                 |
| 10          | 4    | 30169    | 90° Elbow Long, 6MBo-6MJ                  |
| 11          | 2    | 37407    | Hose .38" X 44" 6FJX-6FJX                 |
| 12          | 2    | 89117    | Cylinder Assembly                         |
| 13          | 2    | 14138    | Cylinder Pin, 1.00" x 6.75"               |
| 14          | 2    | 14140    | Cylinder Pin, 1.00" x 9.06"               |
| 15          | 8    | 1299     | .38" UNF x 2.50" Hex Capscrew             |
| 16          | 8    | 1503     | .38" Lock Washer                          |
|             | 8    | 1476     | .38" UNF Hex Nut                          |
| 17          | 1    | 18263    | Right Grapple Hook                        |
| 18          | 4    | 14550    | Split Bushing, 1.75" x 1.50" x 1.75"      |
| 19          | 4    | 9371     | Grease Fitting                            |
| 20          | 4    | 14760    | Split Bushing, 1.75" x 1.50" x 1.25"      |
| 21          | 2    | 14551    | Spacer                                    |
| 22          | 1    | 18264    | Left Grapple Hook                         |
| 23          | 3    | Varies   | Logo                                      |
| 24          | 1    | 101932   | Bucket                                    |
| 25          | 2    | 40149    | Pinch Point Danger Decal                  |
| 26          | 1    |          | Serial Number Identification Tag Location |
| 27          | 1    | 4338     | Made in USA Decal                         |
| 28          | 1    | 40151    | High Pressure Warning Decal               |
| 29          | 2    | 14139    | Outer Pivot Pin, 1.50" x 9.13"            |
| 30          | 2    | 14289    | Inner Pivot Pin, 1.50" x 7.63"            |

**NOTE:** Optional cutting edge #11002 is available for this bucket.

1.75 CUBIC YARD, 96" WIDE - ASSEMBLY #12741

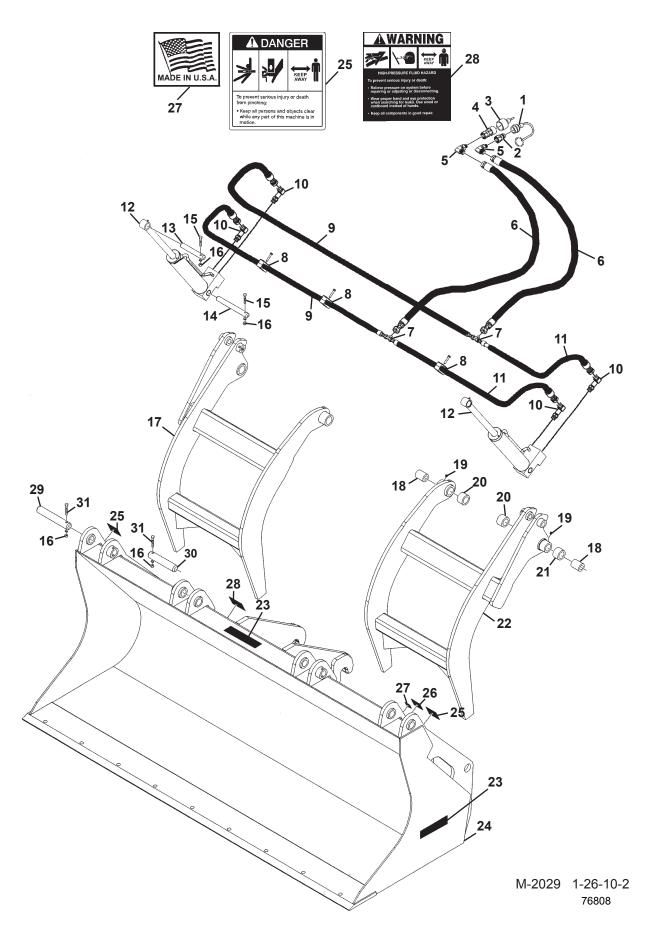


1.75 CUBIC YARD, 96" WIDE - ASSEMBLY #12741

| <u>ITEM</u> | QTY. | PART NO. | DESCRIPTION                               |
|-------------|------|----------|---|
| 1           | 1    | 17139    | Male Quick Coupler                        |
| 2           | 1    | 17140    | Female Quick Coupler                      |
| 3           | 2    | 30286    | Straight Connector, 8MBo-8MFS             |
| 4           | 2    | 37998    | Hose .38" X 45.50" 8FFS-6FFS, HS          |
| 5           | 2    | 30203    | Tee, 6MFS-6MFS                            |
| 6           | 2    | 37787    | Hose .38" X 68" 6FFS-6FFS                 |
| 7           | 3    | 81358    | Replacement Hose Clamp                    |
| 8           | 4    | 30204    | 90° Elbow, 6MBo-6MFS, Adj                 |
| 9           | 2    | 89117    | Cylinder Assembly                         |
| 10          | 2    | 14138    | Cylinder Pin, 1.00" x 6.75"               |
| 11          | 4    | 1277     | .31" UNF x 2.25" Hex Capscrew             |
| 12          | 8    | 1502     | .31" Lock Washer                          |
|             | 8    | 4845     | .31"-24 UNF Nut                           |
| 13          | 1    | 32522    | Right Grapple Hook                        |
| 14          | 4    | 14550    | Split Bushing, 1.75" x 1.50" x 1.75"      |
| 15          | 4    | 6616     | Grease Fitting                            |
| 16          | 4    | 14760    | Split Bushing, 1.75" x 1.50" x 1.25"      |
| 17          | 2    | 14551    | Spacer                                    |
| 18          | 1    | 32523    | Left Grapple Hook                         |
| 19          | 2    | 14140    | Cylinder Pin, 1.00" x 9.06"               |
| 20          | 3    | Varies   | Logo                                      |
| 21          | 1    | 102599   | Bucket                                    |
| 22          | 2    | 37786    | Hose .38" X 43" 6FFS-6FFS                 |
| 23          | 2    | 40149    | Pinch Point Danger Decal                  |
| 24          | 1    |          | Serial Number Identification Tag Location |
| 25          | 1    | 4338     | Made in USA Decal                         |
| 26          | 1    | 40151    | High Pressure Warning Decal               |
| 27          | 2    | 14139    | Outer Pivot Pin, 1.50" x 9.13"            |
| 28          | 4    | 1279     | .31" UNF x 2.75" Hex Capscrew             |
| 29          | 2    | 14289    | Inner Pivot Pin, 1.50" x 7.63"            |
| 30          | 2    | 14228    | Stop Block                                |
| 31          | 4    | 10012    | .75" UNC x 2.25" Hex Capscrew, Grade 8    |
|             | 4    | 1507     | .75" Lock Washer                          |

**NOTE:** Optional cutting edge #11002 is available for this bucket.

1.75 CUBIC YARD, 96" WIDE - ASSEMBLY #12759

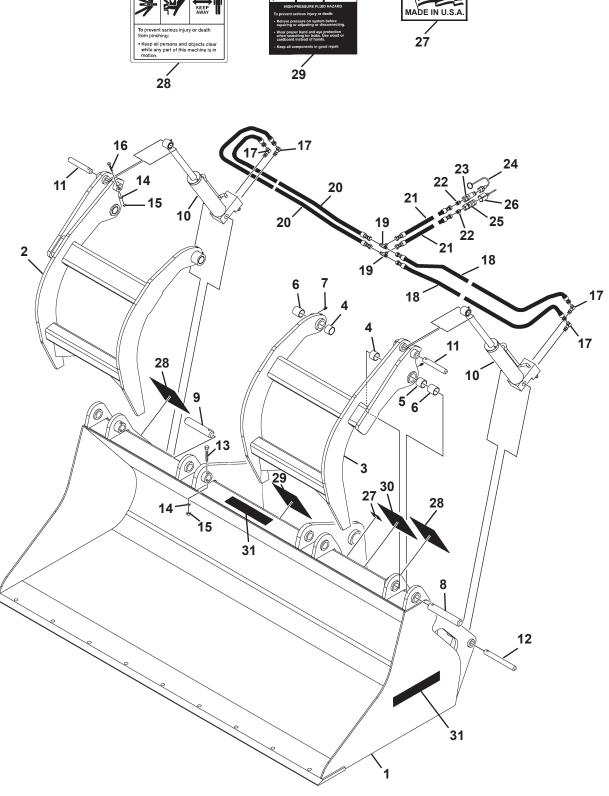


1.75 CUBIC YARD, 96" WIDE - ASSEMBLY #12759

| <u>ITEM</u>                | QTY.                       | PART NO.  | DESCRIPTION   |
|----------------------------|----------------------------|---|---|
| 1                          | 1                          | 51753   | Dust Cap  |
| 2                          | 1                          | 17139   | Male Quick Coupler  |
| 3                          | 1                          | 51754   | Dust Plug   |
| 4                          | 1                          | 17140   | Female Quick Coupler  |
| 5                          | 2                          | 30142   | 90° Elbow LG, 8MBo-6MJ  |
| 6                          | 2                          | 35424   | Hose .38" X 69" 6FJX-6FJX Tee, 6MJ-6MJ-6MJ Replacement Hose Clamp Hose .38" X 64" 6FJX-6FJX 90° Long Elbow, 6MBo-6MJ  |
| 7                          | 2                          | 3314  |   |
| 8                          | 3                          | 81358   |   |
| 9                          | 2                          | 37887   |   |
| 10                         | 4                          | 30169   |   |
| 11                         | 2                          | 37407   | Hose .38" X 44" 6FJX-6FJX   |
| 12                         | 2                          | 102273  | Cylinder Assembly   |
| 13                         | 2                          | 14138   | Cylinder Pin, 1.00" x 6.75"   |
| 14                         | 2                          | 14140   | Cylinder Pin, 1.00" x 9.06"   |
| 15                         | 4                          | 1277  | .31" UNF x 2.25" Hex Capscrew   |
| 16<br>17<br>18<br>19<br>20 | 8<br>8<br>1<br>4<br>4<br>4 | 1502<br>4845<br>18263<br>14550<br>9371<br>14760 | .31" Lock Washer<br>.31"-24 UNF Nut<br>Right Grapple Hook<br>Split Bushing, 1.75" x 1.50" x 1.75"<br>Grease Fitting<br>Split Bushing, 1.75" x 1.50" x 1.25"       |
| 21                         | 2                          | 14551   | Spacer Left Grapple Hook Logo Bucket Pinch Point Danger Decal   |
| 22                         | 1                          | 18264   |   |
| 23                         | 3                          | Varies  |   |
| 24                         | 1                          | 18605   |   |
| 25                         | 2                          | 40149   |   |
| 26<br>27<br>28<br>29<br>30 | 1<br>1<br>1<br>2<br>2      | 4338<br>40151<br>14139<br>14289                 | Serial Number Identification Tag Location<br>Made in USA Decal<br>High Pressure Warning Decal<br>Outer Pivot Pin, 1.50" x 9.13"<br>Inner Pivot Pin, 1.50" x 7.63" |
| 31                         | 4                          | 1279  | .31" UNF x 2.75" Hex Capscrew   |

**NOTE:** Optional cutting edge #11002 is available for this bucket.

1.75 CUBIC YARD, 96" WIDE - ASSEMBLY #12847

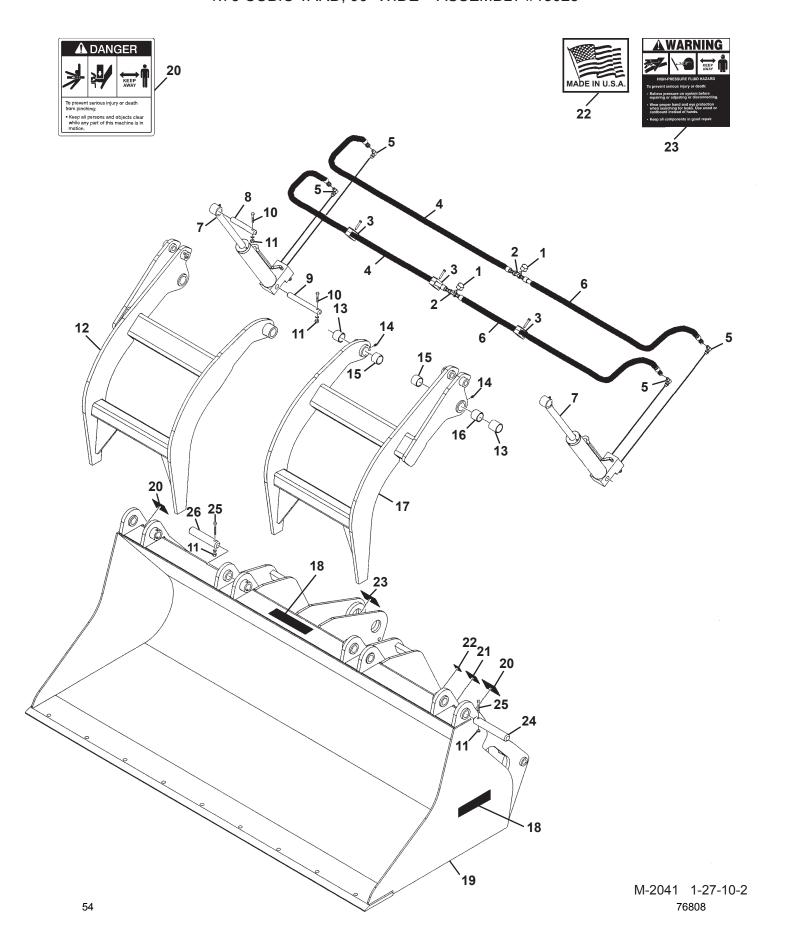


1.75 CUBIC YARD, 96" WIDE - ASSEMBLY #12847

| <u>ITEM</u>                | QTY.                       | PART NO.  | DESCRIPTION   |
|----------------------------|----------------------------|---|---|
| 1<br>2<br>3<br>4<br>5      | 1<br>3<br>1<br>1<br>4<br>2 | 105922<br>81358<br>18263<br>18264<br>14760<br>14551 | Bucket Replacement Hose Clamp Right Grapple Hook Left Grapple Hook Split Bushing, 1.75" x 1.50" x 1.25" Spacer  |
| 6<br>7<br>8<br>9<br>10     | 4<br>4<br>2<br>2<br>2      | 14550<br>9371<br>14139<br>14289<br>102273           | Split Bushing, 1.75" x 1.50" x 1.75" Grease Fitting Outer Pivot Pin, 1.50" x 9.13" Inner Pivot Pin, 1.50" x 7.63" Cylinder Assembly                     |
| 11<br>12<br>13<br>14<br>15 | 2<br>2<br>4<br>8<br>8      | 14138<br>14140<br>1279<br>1502<br>4845              | Cylinder Pin, 1.00" x 6.75" Cylinder Pin, 1.00" x 9.06" .31" UNF x 2.75" Hex Capscrew .31" Lock Washer .31" UNF Nut                                     |
| 16<br>17<br>18<br>19<br>20 | 4<br>4<br>2<br>2<br>2      | 1277<br>3434<br>38438<br>3314<br>37887              | .31" UNF x 2.25" Hex Capscrew<br>90° Elbow, 6MBo-6MJ<br>Hose .38" X 54.00" 6FJX-6FJX<br>Tee, 6MJ-6MJ-6MJ<br>Hose .38" X 64.00" 6FJX-6FJX                |
| 21<br>22<br>23<br>24<br>25 | 2<br>2<br>1<br>1           | 37886<br>3269<br>84923<br>32549<br>84928            | Hose .38" X 60.00" 6FJX-6FJX<br>Straight Connector, 8MBo-6MJ<br>Male Quick Coupler<br>Male Quick Coupler Cover<br>Female Quick Coupler                  |
| 26<br>27<br>28<br>29<br>30 | 1<br>1<br>2<br>1           | 32548<br>4338<br>40149<br>40151                     | Female Quick Coupler Cover<br>Made in USA Decal<br>Pinch Point Danger Decal<br>High Pressure Warning Decal<br>Serial Number Identification Tag Location |
| 31                         | 3                          | Varies  | Logo  |

**NOTE:** Optional cutting edge #11002 is available for this bucket.

1.75 CUBIC YARD, 96" WIDE - ASSEMBLY #13028

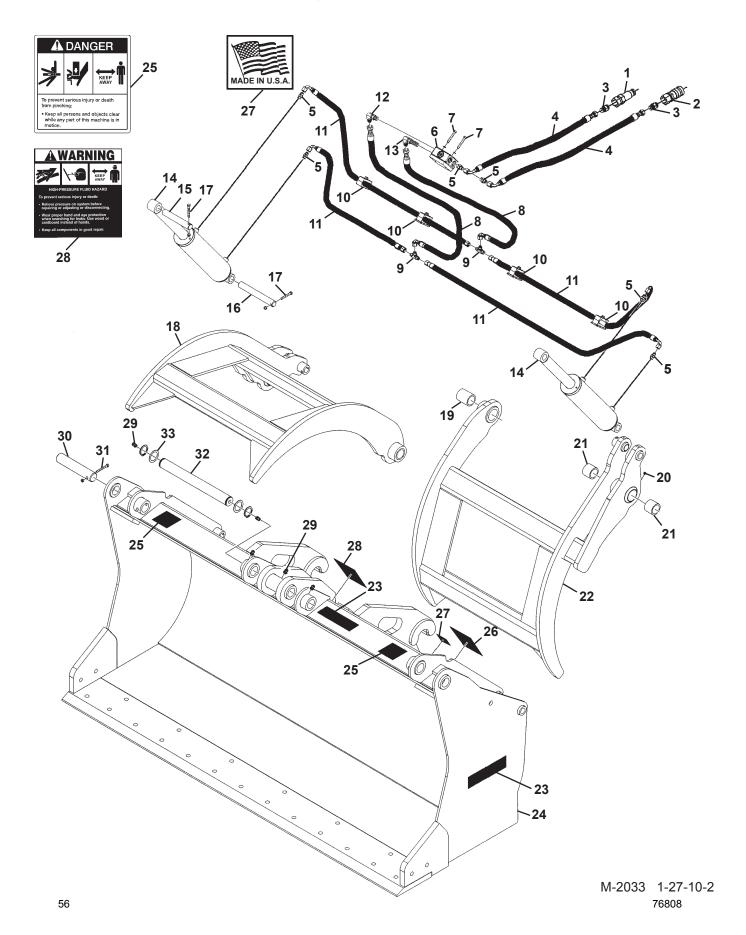


1.75 CUBIC YARD, 96" WIDE - ASSEMBLY #13028

| <u>ITEM</u>                | QTY.                       | PART NO.  | DESCRIPTION  |
|----------------------------|----------------------------|---|--|
| 1<br>2<br>3<br>4<br>5      | 2<br>2<br>3<br>2<br>4      | 3285<br>3314<br>81358<br>37887<br>3434          | Cap<br>Tee, 6MJ-6MJ-6MJ<br>Replacement Hose Clamp<br>Hose .38" X 64" 6FJX-6FJX<br>90° Elbow, 6MBo-6MJ  |
| 6<br>7<br>8<br>9<br>10     | 2<br>2<br>2<br>2<br>4      | 38438<br>102273<br>14138<br>14140<br>1277       | Hose .38" X 54" 6FJX-6FJX<br>Cylinder Assembly<br>Cylinder Pin, 1.00" x 6.75"<br>Cylinder Pin, 1.00" x 9.06"<br>.31" UNF x 2.25" Hex Capscrew                    |
| 11<br>12<br>13<br>14<br>15 | 8<br>8<br>1<br>4<br>4<br>4 | 1502<br>4845<br>18263<br>14550<br>9371<br>14760 | .31" Lock Washer .31" UNF Nut Right Grapple Hook Split Bushing, 1.75" x 1.50" x 1.75" Grease Fitting Split Bushing, 1.75" x 1.50" x 1.25"                        |
| 16<br>17<br>18<br>19<br>20 | 2<br>1<br>2<br>1<br>2      | 14551<br>18264<br>Varies<br>109505<br>40149     | Spacer Left Grapple Hook Logo Bucket Pinch Point Danger Decal  |
| 21<br>22<br>23<br>24<br>25 | 1<br>1<br>1<br>2<br>4      | 4338<br>40151<br>14139<br>1279                  | Serial Number Identification Tag Location<br>Made in USA Decal<br>High Pressure Warning Decal<br>Outer Pivot Pin, 1.50" x 9.13"<br>.31" UNF x 2.75" Hex Capscrew |
| 26                         | 2                          | 14289   | Inner Pivot Pin, 1.50" x 7.63"   |

**NOTE:** Optional cutting edge #11002 is available for this bucket.

2.25 CUBIC YARD, 96" WIDE - ASSEMBLY #12723

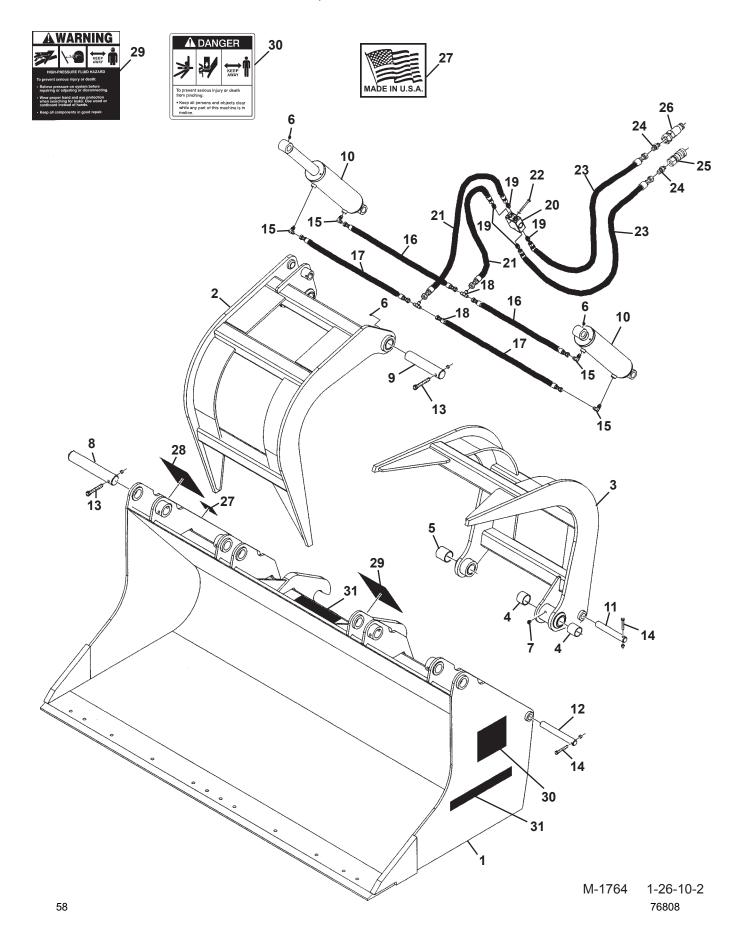


2.25 CUBIC YARD, 96" WIDE - ASSEMBLY #12723

| 1<br>2<br>3<br>4<br>5<br>6<br>7 | QTY.  1  1  2  2  6  1  2  2 | PART NO.  22519 22518 30201 37783 3457 88536 1026 1502 | DESCRIPTION  Male Quick Coupler Female Quick Coupler Straight Connector, 12MBo-6MJ Hose .38" X 74" 6FJX-6FJX90° Straight Connector, 6MBo-6MJ Valve .31 UNC x 2.00" Hex Capscrew .31" Lock Washer |
|---------------------------------|------------------------------|--|--|
| 8                               | 2                            | 37860  | Hose .38" x 22" 6FJX-6FJX90°   |
| 9                               | 2                            | 3314   | Tee, 6MJ-6MJ-6MJ   |
| 10                              | 4                            | 81358  | Replacement Hose Clamp   |
| 11                              | 4                            | 38413  | Hose .38" X 51" 6FJX-6FJX90°   |
| 12                              | 1                            | 3434   | 90° Elbow, 6MBo-6MJ  |
| 13                              | 1                            | 30140  | 90° Elbow, 6MBo-6MJ, Extra Long  |
| 14                              | 2                            | 11776  | Cylinder Assembly  |
| 15                              | 2                            | 105727   | Cylinder Pin, 1.25" x 7.50"  |
| 16                              | 2                            | 32951  | Cylinder Pin, 1.25" x 9.75"  |
| 17                              | 4                            | 1050   | .38" UNC x 2.75" Hex Capscrew  |
| 40                              | 4                            | 1837   | .38" UNC Deformed Lock Nut   |
| 18                              | 1                            | 16179  | Right Grapple Hook   |
| 19                              | 2                            | 14066  | Split Bushing, 2.50" x 2.00" x 3.00"   |
| 20                              | 2                            | 9371   | Grease Fitting   |
| 21                              | 4                            | 31122  | Split Bushing, 2.50" x 2.00" x 2.00"   |
| 22                              | 1                            | 16178  | Left Grapple Hook  |
| 23                              | 3                            | Varies   | Logo   |
| 24                              | 1                            | 102338   | Bucket   |
| 25                              | 2                            | 40149  | Pinch Point Danger Decal   |
| 26                              | 1                            |  | Serial Number Identification Tag Location  |
| 27                              | 1                            | 4338   | Made in USA Decal  |
| 28                              | 1                            | 40151  | High Pressure Warning Decal  |
| 29                              | 5                            | 6616   | Grease Fittings  |
| 30                              | 2                            | 31657  | Outer Pivot Pin, 2.00" x 10.00"  |
| 31                              | 2<br>2                       | 1099<br>1841   | .50" UNC x 3.75" Hex Capscrew .50" UNC Deformed Lock Nut, Grade 8  |
| 32                              | 1                            | 106131   | Inner Pivot Pin, 2.00" x 18.81"  |
| 33                              | 2                            | 82611  | Thrust Washer  |
|                                 | 2                            | 1901   | Snap Ring  |

**NOTE:** Optional cutting edge #24508 is available for this bucket.

2.50 CUBIC YARD, 96" WIDE - ASSEMBLY #12311

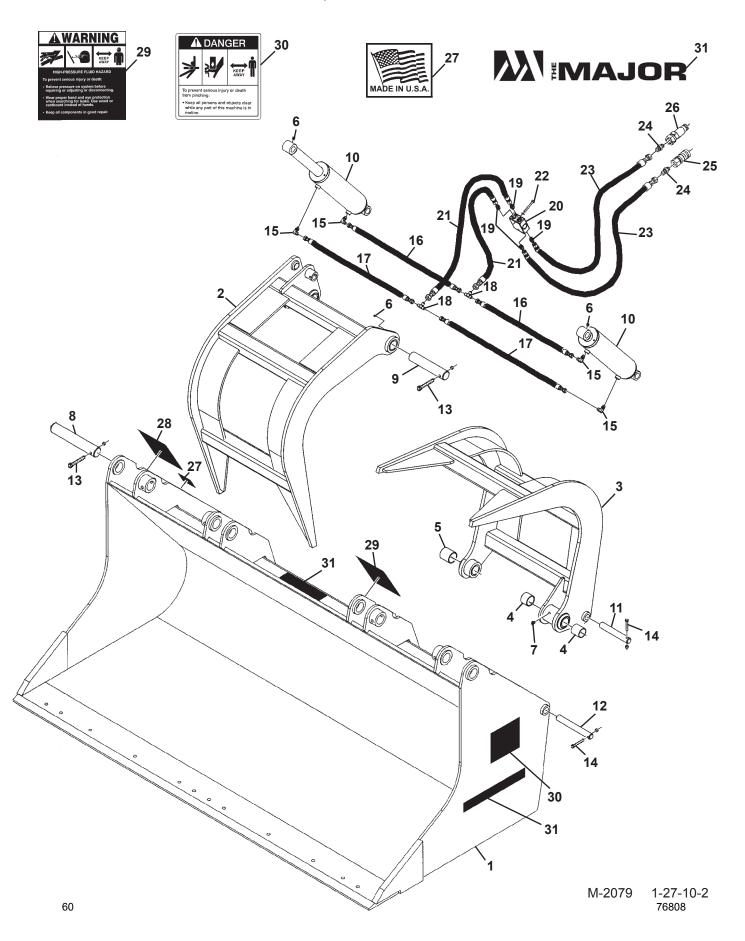


2.50 CUBIC YARD, 96" WIDE - ASSEMBLY #12311

| <u>ITEM</u>                | QTY.                            | PART NO.  | DESCRIPTION   |
|----------------------------|---------------------------------|---|---|
| 1<br>2<br>3<br>4<br>5      | 1<br>4<br>1<br>1<br>4<br>2      | 105405<br>81358<br>105414<br>105413<br>31122<br>14066   | Bucket Replacement Hose Clamp Right Grapple Hook Left Grapple Hook Split Bushing, 2.50" x 2.00" x 2.00" Split Bushing, 2.50" x 2.00" x 3.00"  |
| 6<br>7<br>8<br>9           | 4<br>2<br>2<br>2<br>2<br>2      | 6616<br>9371<br>31657<br>105412<br>6616<br>11776        | Grease Fitting, .25 UNF Grease Fitting, .12 NPT Outer Pivot Pin, 2.00" x 10.00" Inner Pivot Pin, 2.00" x 7.12" Grease Fitting, .25 UNF Cylinder Assembly                                      |
| 11<br>12<br>13<br>14<br>15 | 2<br>2<br>4<br>4<br>4<br>4<br>4 | 105727<br>32951<br>1098<br>1841<br>1049<br>1837<br>3434 | Cylinder Pin, 1.25" x 7.50" Cylinder Pin, 1.25" x 9.75" .50" UNC x 3.50" Hex Capscrew .50" UNC Deformed Lock Nut .38" UNC x 2.50" Hex Capscrew .38" UNC Deformed Lock Nut 90° Elbow, 6MBo-6MJ |
| 16<br>17<br>18<br>19<br>20 | 2<br>2<br>2<br>4<br>1           | 38438<br>37796<br>3314<br>3457<br>103552                | Hose .38" X 54" 6FJX-6FJX<br>Hose .38" X 65" 6FJX-6FJX<br>Tee, 6MJ-6MJ-6MJ<br>Straight Connector, 6MBo-6MJ<br>Valve   |
| 21<br>22<br>23<br>24<br>25 | 2<br>2<br>2<br>2<br>2<br>1      | 38361<br>1026<br>1502<br>37145<br>3103<br>14175         | Hose .38" X 11" 6FJX-6FJX .31" UNC x 2.00" Hex Capscrew .31" Lock Washer Hose .38" X 60" 8FJX-6FJX Straight Connector, 8MBo-8MJ Female Quick Coupler  |
| 26<br>27<br>28<br>29<br>30 | 1<br>1<br>1<br>1<br>2           | 19628<br>4338<br><br>40151<br>40149                     | Male Quick Coupler Made in USA Decal Serial Number Identification Tag Location High Pressure Warning Decal Pinch Point Danger Decal   |
| 31                         | 3                               | Varies  | Logo  |

NOTE: Optional cutting edge #14611 is available for this bucket.

2.50 CUBIC YARD, 97" WIDE - ASSEMBLY #12954

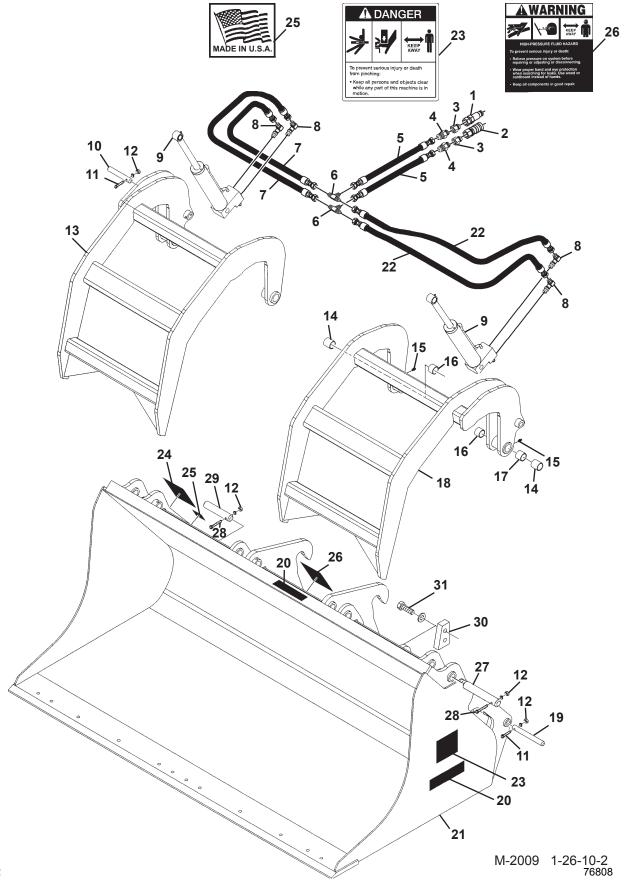


2.50 CUBIC YARD, 97" WIDE - ASSEMBLY #12954

| <u>ITEM</u> | QTY. | PART NO. | DESCRIPTION                               |
|-------------|------|----------|---|
| 1           | 1    | 107951   | Bucket                                    |
|             | 4    | 81358    | Replacement Hose Clamp                    |
| 2           | 1    | 105414   | Right Grapple Hook                        |
| 3           | 1    | 105413   | Left Grapple Hook                         |
| 4           | 4    | 31122    | Split Bushing, 2.50" x 2.00" x 2.00"      |
| 5           | 2    | 14066    | Split Bushing, 2.50" x 2.00" x 3.00"      |
| 6           | 6    | 6616     | Grease Fitting, .25 UNF                   |
| 7           | 2    | 9371     | Grease Fitting, .12 NPT                   |
| 8           | 2    | 31657    | Outer Pivot Pin, 2.00" x 10.00"           |
| 9           | 2    | 105412   | Inner Pivot Pin, 2.00" x 7.12"            |
|             | 2    | 6616     | Grease Fitting, .25 UNF                   |
| 10          | 2    | 11776    | Cylinder Assembly                         |
| 11          | 2    | 105727   | Cylinder Pin, 1.25" x 7.50"               |
| 12          | 2    | 32951    | Cylinder Pin, 1.25" x 9.75"               |
| 13          | 4    | 1098     | .50" UNC x 3.50" Hex Capscrew             |
|             | 4    | 1841     | .50" UNC Deformed Lock Nut                |
| 14          | 4    | 1049     | .38" UNC x 2.50" Hex Capscrew             |
|             | 4    | 1837     | .38" UNC Deformed Lock Nut                |
| 15          | 4    | 3434     | 90° Elbow, 6MBo-6MJ                       |
| 16          | 2    | 38438    | Hose .38" X 54" 6FJX-6FJX                 |
| 17          | 2    | 37796    | Hose .38" X 65" 6FJX-6FJX                 |
| 18          | 2    | 3314     | Tee, 6MJ-6MJ-6MJ                          |
| 19          | 4    | 3457     | Straight Connector, 6MBo-6MJ              |
| 20          | 1    | 103552   | Valve                                     |
| 21          | 2    | 38361    | Hose .38" X 11" 6FJX-6FJX                 |
| 22          | 2    | 1026     | .31" UNC x 2.00" Hex Capscrew             |
|             | 2    | 1502     | .31" Lock Washer                          |
| 23          | 2    | 37145    | Hose .38" X 60" 8FJX-6FJX                 |
| 24          | 2    | 3103     | Straight Connector, 8MBo-8MJ              |
| 25          | 1    | 14175    | Female Quick Coupler                      |
| 26          | 1    | 19628    | Male Quick Coupler                        |
| 27          | 1    | 4338     | Made in USA Decal                         |
| 28          | 1    |          | Serial Number Identification Tag Location |
| 29          | 1    | 40151    | High Pressure Warning Decal               |
| 30          | 2    | 40149    | Pinch Point Danger Decal                  |
| 31          | 2    | Varies   | Logo                                      |

NOTE: #14611 optional bolt-on cutting edge available for this bucket.

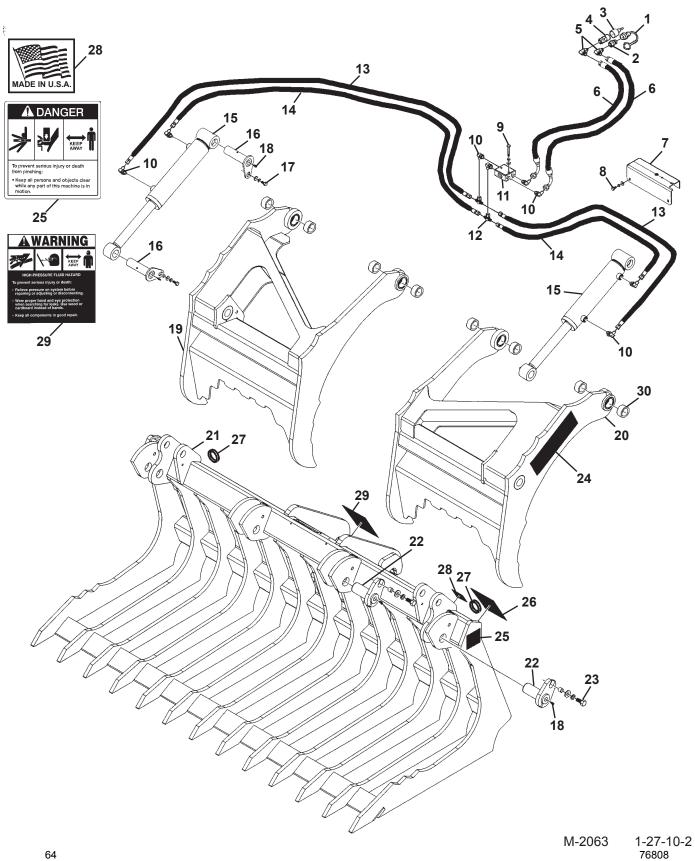
2.50 CUBIC YARD, 96" WIDE - ASSEMBLY #15201



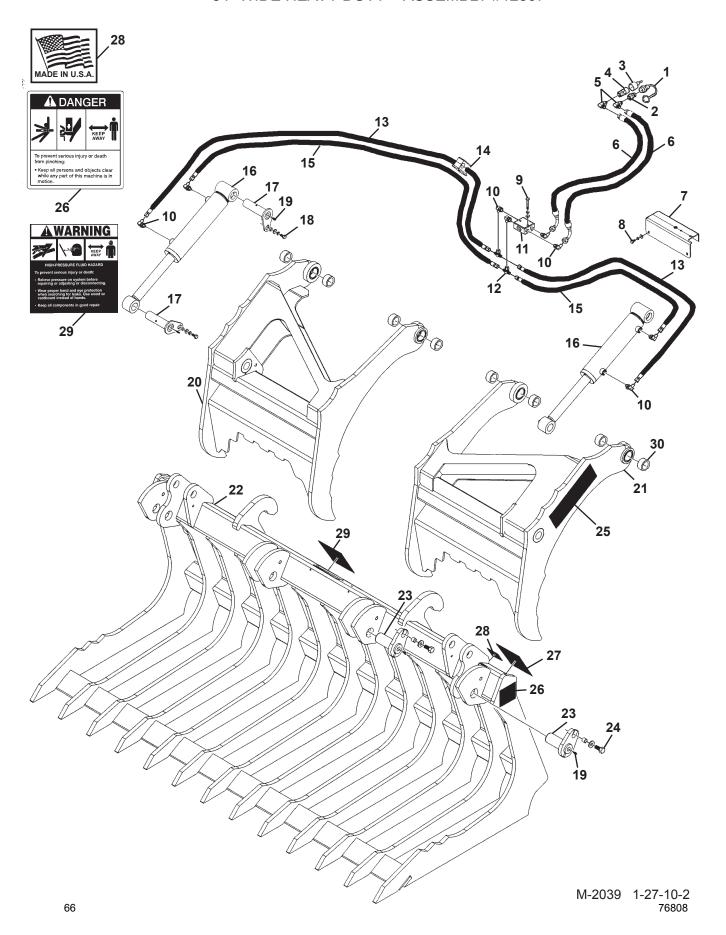
2.50 CUBIC YARD, 96" WIDE - ASSEMBLY #15201

| <u>ITEM</u> | QTY. | PART NO. | DESCRIPTION                               |
|-------------|------|----------|---|
| 1           | 1    | 22519    | Male Quick Coupler                        |
| 2           | 1    | 22518    | Female Quick Coupler                      |
| 3           | 2    | 30198    | Straight Connector, 12MBo-10FBo           |
| 4           | 2    | 22552    | Straight Connector, 10MBo-8MFF            |
| 5           | 2    | 37998    | Hose .38" X 45.50" 8FFS-6FFS, HS          |
| 6           | 2    | 30203    | Tee, 6MFS-6MFS                            |
| 7           | 2    | 37787    | Hose .38" X 68" 6FFS-6FFS                 |
| 8           | 4    | 30204    | 90° Elbow, 6MBo-6MFS, Adj                 |
| 9           | 2    | 89117    | Cylinder Assembly                         |
| 10          | 2    | 14138    | Cylinder Pin, 1.00" x 6.75"               |
| 11          | 4    | 1277     | .31" UNF x 2.25" Hex Capscrew             |
| 12          | 8    | 1502     | .31" Lock Washer                          |
|             | 8    | 4845     | .31" UNF Nut                              |
| 13          | 1    | 14903    | Right Grapple Hook                        |
| 14          | 4    | 14550    | Split Bushing, 1.75" x 1.50" x 1.75"      |
| 15          | 4    | 6616     | Grease Fitting                            |
| 16          | 4    | 14760    | Split Bushing, 1.75" x 1.50" x 1.25"      |
| 17          | 2    | 14551    | Spacer                                    |
| 18          | 1    | 14904    | Left Grapple Hook                         |
| 19          | 2    | 14140    | Cylinder Pin, 1.00" x 9.06"               |
| 20          | 3    | Varies   | Logo                                      |
| 21          | 1    | 14901    | Bucket                                    |
|             | 3    | 81358    | Replacement Hose Clamp                    |
| 22          | 2    | 37786    | Hose .38" X 43" 6FFS-6FFS                 |
| 23          | 2    | 40149    | Pinch Point Danger Decal                  |
| 24          | 1    |          | Serial Number Identification Tag Location |
| 25          | 1    | 4338     | Made in USA Decal                         |
| 26          | 1    | 40151    | High Pressure Warning Decal               |
| 27          | 2    | 14139    | Outer Pivot Pin, 1.50" x 9.13"            |
| 28          | 4    | 1279     | .31" UNF x 2.75" Hex Capscrew             |
| 29          | 2    | 14289    | Inner Pivot Pin, 1.50" x 7.63"            |
| 30          | 2    | 14228    | Stop Block                                |
| 31          | 4    | 10012    | .75" UNC x 2.25" Hex Capscrew, Grade 8    |
|             | 4    | 1507     | .75 Lock Washer                           |

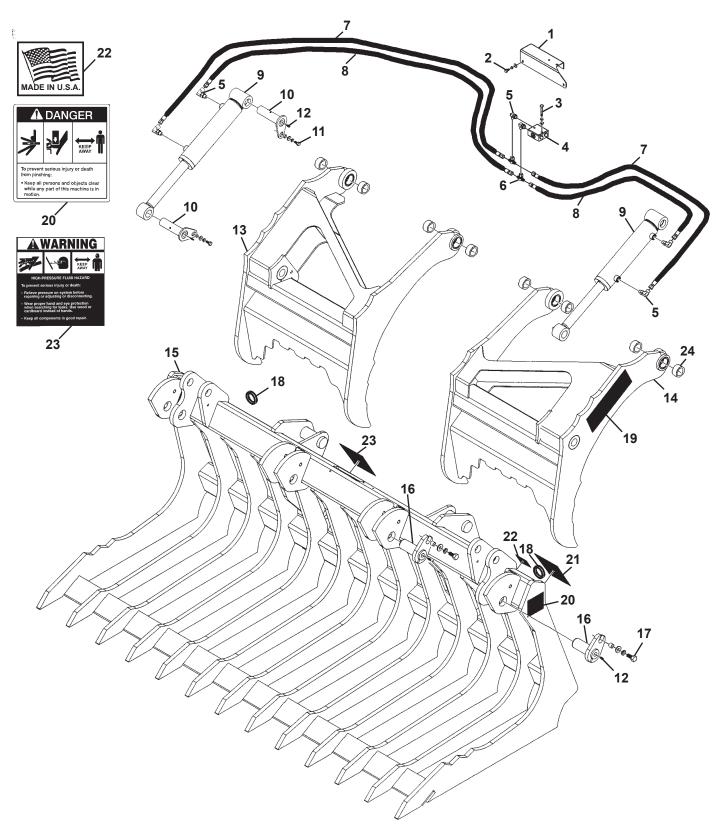
**NOTE:** Optional cutting edge #14611 is available for this bucket.



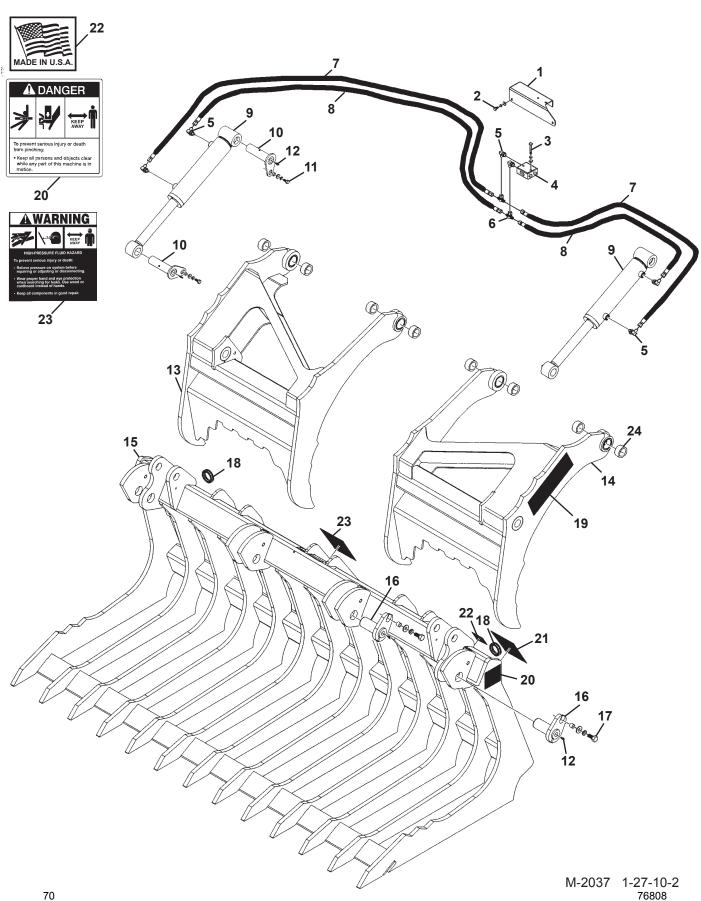
| <u>ITEM</u> | QTY.   | PART NO. | DESCRIPTION  |
|-------------|--------|----------|--|
| 1           | 1      | 51753    | Dust Cap   |
| 2           | 1      | 17139    | Male Quick Coupler                                   |
| 3           | 1      | 51754    | Dust Plug  |
| 4           | 1      | 17140    | Female Quick Coupler                                 |
| 5           | 2      | 30142    | 90° Elbow, Long, 8MBo-6MJ                            |
| 6           | 2      | 37989    | Hose .38" X 47" 6FJX-6FJX90°, HS                     |
| 7           | 1      | 102392   | Valve Cover  |
| 8           | 2<br>2 | 1021     | .31" UNC x .75" Hex Capscrew                         |
|             | 2      | 1502     | .31" Lock Washer                                     |
| •           | 2      | 1513     | .31" Flat Washer                                     |
| 9           | 2      | 1028     | .31" UNC x 2.50" Hex Capscrew                        |
|             | 2      | 1502     | .31" Lock Washer                                     |
| 40          | 2      | 1513     | .31" Flat Washer                                     |
| 10          | 8      | 3434     | 90° Elbow, 6MBo-6MJ                                  |
| 11          | 1      | 88536    | Valve  |
| 12          | 2      | 30031    | Tee, 6MJ-6FJX-6MJ                                    |
| 13          | 2      | 38142    | Hose .25" x 57" 6FJX-6FJX                            |
| 14          | 2      | 37024    | Hose .25" x 48" 6FJX-6FJX                            |
| 15          | 2      | 101280   | Cylinder Assembly                                    |
| 16          | 4      | 101017   | Cylinder Pin, 1.38" x 5.13"                          |
| 17          | 4      | 1043     | .38" UNC x 1.00" Hex Capscrew                        |
|             | 4      | 1503     | .38" Lock Washer                                     |
|             | 4      | 1514     | .38" Flat Washer                                     |
| 18          | 8      | 6616     | Grease Fitting                                       |
| 19          | 1      | 101039   | Right Grapple Hook                                   |
| 20          | 1      | 101038   | Left Grapple Hook                                    |
| 21          | 1      | 102393   | Bucket   |
| 22          | 4      | 101019   | Pin, 1.75" x 4.25"                                   |
| 23          | 4      | 1114     | .62" UNC x 1.50" Hex Capscrew                        |
|             | 4      | 1506     | .62" Lock Washer                                     |
|             | 4      | 1627     | .62" Hard Flat Washer                                |
| 0.4         | 4      | 25075    | Spacer   |
| 24          | 2      | Varies   | Logo   |
| 25          | 2      | 40149    | Pinch Point Danger Decal                             |
| 26          | 1      |          | Serial Number Identification Tag Location            |
| 27          | 2      | 89088    | Grommet  |
| 28          | 1      | 4338     | Made in USA Decal                                    |
| 29          | 1      | 40151    | High Pressure Warning Decal                          |
| 30<br>76808 | 8      | 82402    | Split Bushing, 2.25" x1.75" x 1.12" M-2064 1-27-10-2 |



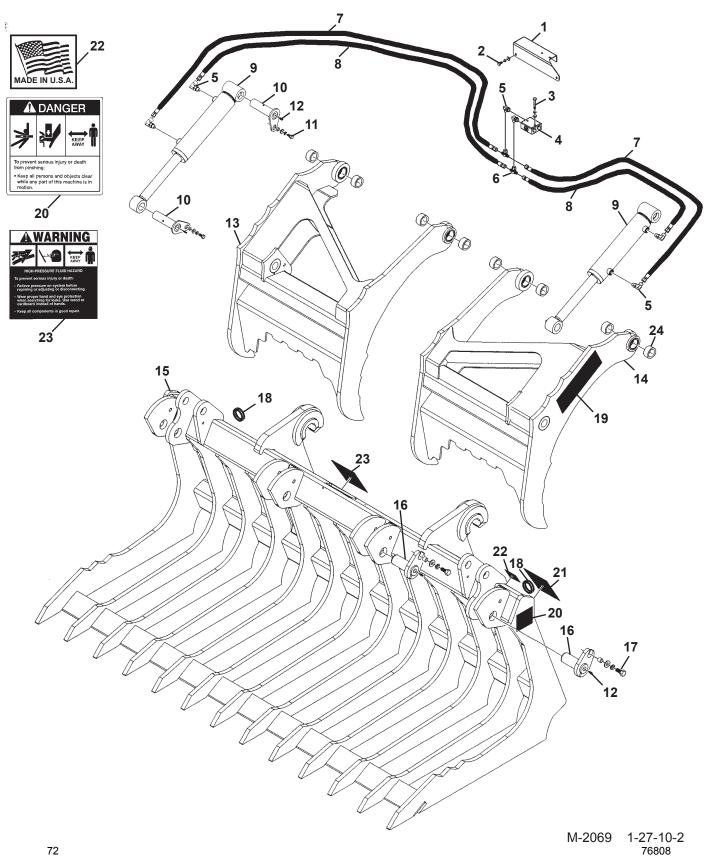
| ITEM        | M QTY. PART NO. DESCRIPTION |          |   |  |
|-------------|-----------------------------|----------|---|--|
| <u>ITEM</u> | <u>Q11.</u>                 | PART NO. | <u>DESCRIPTION</u>                        |  |
| 1           | 1                           | 51753    | Dust Cap                                  |  |
| 2           | 1                           | 17139    | Male Quick Coupler                        |  |
| 3           | 1                           | 51754    | Dust Plug                                 |  |
| 4           | 1                           | 17140    | Female Quick Coupler                      |  |
| 5           | 2                           | 30142    | 90° Elbow, Long, 8MBo-6MJ                 |  |
| 6           | 2                           | 37989    | Hose .38" X 47" 6FJX-6FJX90°, HS          |  |
| 7           | 1                           | 102392   | Valve Cover                               |  |
| 8           | 2                           | 1021     | .31" UNC x .75" Hex Capscrew              |  |
|             | 2                           | 1502     | .31" Lock Washer                          |  |
|             | 2                           | 1513     | .31" Flat Washer                          |  |
| 9           | 2                           | 1027     | .31" UNC x 2.25" Hex Capscrew             |  |
|             | 2                           | 1502     | .31" Lock Washer                          |  |
|             | 2                           | 1513     | .31" Flat Washer                          |  |
| 10          | 8                           | 3434     | 90° Elbow, 6MBo-6MJ                       |  |
| 11          | 1                           | 88536    | Valve                                     |  |
| 12          | 2                           | 30031    | Tee, 6MJ-6FJX-6MJ                         |  |
| 13          | 2                           | 38142    | Hose .25" x 57" 6FJX-6FJX                 |  |
| 14          | 1                           | 81358    | Replacement Hose Clamp                    |  |
| 15          | 2                           | 37024    | Hose .25" x 48" 6FJX-6FJX                 |  |
| 16          | 2                           | 101280   | Cylinder Assembly                         |  |
| 17          | 4                           | 101017   | Cylinder Pin, 1.38" x 5.13"               |  |
| 18          | 4                           | 1043     | .38" UNC x 1.00" Hex Capscrew             |  |
|             | 4                           | 1503     | .38" Lock Washer                          |  |
|             | 4                           | 1514     | .38" Flat Washer                          |  |
|             | 4                           | 81807    | Spacer                                    |  |
| 19          | 8                           | 6616     | Grease Fitting                            |  |
| 20          | 1                           | 101039   | Right Grapple Hook                        |  |
| 21          | 1                           | 101038   | Left Grapple Hook                         |  |
| 22          | 1                           | 110540   | Bucket                                    |  |
| 23          | 4                           | 101019   | Pin, 1.75" x 4.25"                        |  |
| 24          | 4                           | 1114     | .62" UNC x 1.50" Hex Capscrew             |  |
|             | 4                           | 1627     | .62" Hard Flat Washer                     |  |
|             | 4                           | 25075    | Spacer                                    |  |
| 25          | 2                           | Varies   | Logo                                      |  |
| 26          | 2                           | 40149    | Pinch Point Danger Decal                  |  |
| 27          | 1                           |          | Serial Number Identification Tag Location |  |
| 28          | 1                           | 4338     | Made in USA Decal                         |  |
| 29          | 1                           | 40151    | High Pressure Warning Decal               |  |
| 30          | 8                           | 82402    | Split Bushing, 2.25" x1.75" x 1.12"       |  |



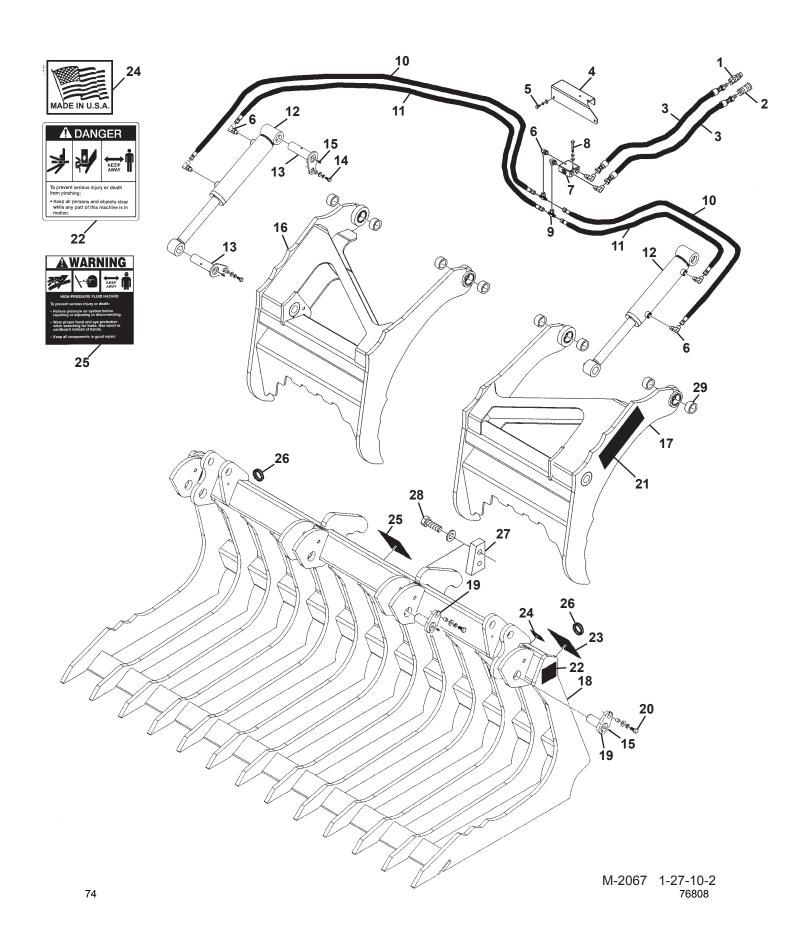
| <u>ITEM</u> | QTY. | PART NO. | DESCRIPTION                               |
|-------------|------|----------|---|
| 1           | 1    | 88401    | Valve Cover                               |
| 2           | 2    | 1021     | .31" UNC x .75" Hex Capscrew              |
|             | 2    | 1502     | .31" Lock Washer                          |
| _           | 2    | 1513     | .31" Flat Washer                          |
| 3           | 2    | 1028     | .31" UNC x 2.50" Hex Capscrew             |
|             | 2    | 1502     | .31" Lock Washer                          |
| 4           | 2    | 1513     | .31" Flat Washer                          |
| 4           | 1    | 88536    | Valve                                     |
| 5           | 6    | 30204    | 90° Elbow, 6MBo-6MFS, Adjustable          |
| 6           | 2    | 30381    | Tee, 6MFS-6FFS-6MFS                       |
| 7           | 2    | 38120    | Hose .25" x 60" 6FFS-6FFS                 |
| 8           | 2    | 38132    | Hose .25" x 48" 6FFS-6FFS                 |
| 9           | 2    | 101280   | Cylinder Assembly                         |
| 10          | 4    | 101017   | Cylinder Pin, 1.38" x 5.13"               |
| 11          | 4    | 1043     | .38" UNC x 1.00" Hex Capscrew             |
|             | 4    | 1503     | .38" Lock Washer                          |
|             | 4    | 1514     | .38" Flat Washer                          |
|             | 4    | 81807    | Spacer                                    |
| 12          | 8    | 6616     | Grease Fitting                            |
| 13          | 1    | 101039   | Right Grapple Hook                        |
| 14          | 1    | 101038   | Left Grapple Hook                         |
| 15          | 1    | 107827   | Bucket                                    |
| 16          | 4    | 101019   | Pin, 1.75" x 4.25"                        |
| 17          | 4    | 1114     | .62" UNC x 1.50" Hex Capscrew             |
|             | 4    | 1506     | .62" Lock Washer                          |
|             | 4    | 1627     | .62" Hard Flat Washer                     |
|             | 4    | 25075    | Spacer                                    |
| 18          | 2    | 89088    | Grommet                                   |
| 19          | 2    | Varies   | Logo                                      |
| 20          | 2    | 40149    | Pinch Point Danger Decal                  |
| 21          | 1    |          | Serial Number Identification Tag Location |
| 22          | 1    | 4338     | Made in USA Decal                         |
| 23          | 1    | 40151    | High Pressure Warning Decal               |
| 24          | 8    | 82402    | Split Bushing, 2.25" x1.75" x 1.12"       |



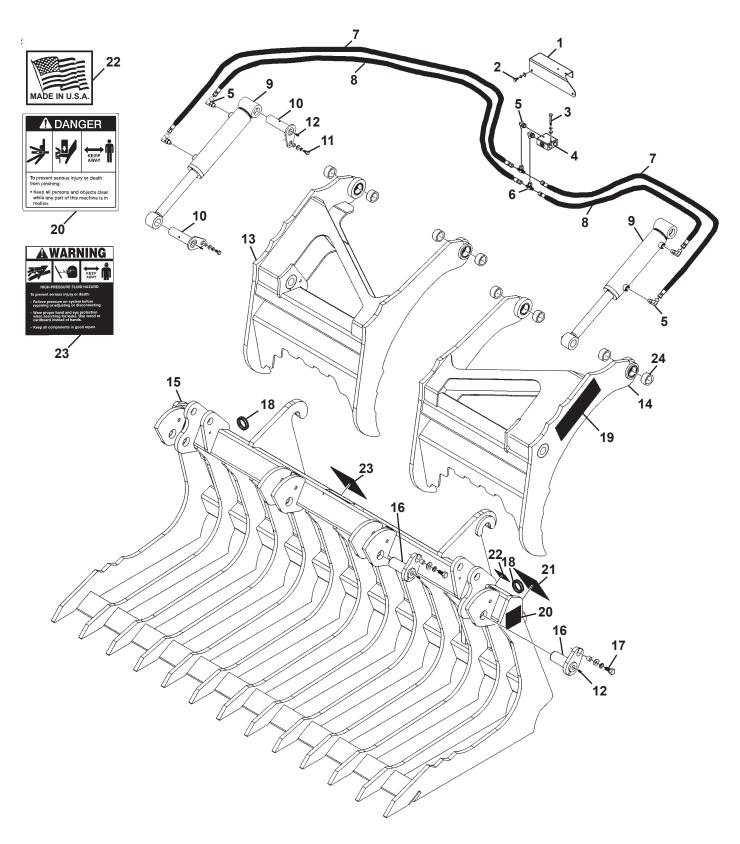
| <u>ITEM</u> | QTY. | PART NO. | DESCRIPTION                               |
|-------------|------|----------|---|
| 1           | 1    | 88401    | Valve Cover                               |
| 2           | 2    | 1021     | .31" UNC x .75" Hex Capscrew              |
|             | 2    | 1502     | .31" Lock Washer                          |
|             | 2    | 1513     | .31" Flat Washer                          |
| 3           | 2    | 1028     | .31" UNC x 2.50" Hex Capscrew             |
|             | 2    | 1502     | .31" Lock Washer                          |
|             | 2    | 1513     | .31" Flat Washer                          |
| 4           | 1    | 88536    | Valve                                     |
| 5           | 6    | 3434     | 90° Elbow, 6MBo-6MJ                       |
| 6           | 2    | 30031    | Tee, 6MJ-6FJX-6MJ                         |
| 7           | 2    | 38142    | Hose .25" x 57" 6FJX-6FJX                 |
| 8           | 2    | 37024    | Hose .25" x 48" 6FJX-6FJX                 |
| 9           | 2    | 101280   | Cylinder Assembly                         |
| 10          | 4    | 101017   | Cylinder Pin, 1.38" x 5.13"               |
| 11          | 4    | 1043     | .38" UNC x 1.00" Hex Capscrew             |
|             | 4    | 1503     | .38" Lock Washer                          |
|             | 4    | 1514     | .38" Flat Washer                          |
|             | 4    | 81807    | Spacer                                    |
| 12          | 8    | 6616     | Grease Fitting                            |
| 13          | 1    | 101039   | Right Grapple Hook                        |
| 14          | 1    | 101038   | Left Grapple Hook                         |
| 15          | 1    | 108747   | Bucket                                    |
| 16          | 4    | 101019   | Pin, 1.75" x 4.25"                        |
| 17          | 4    | 1114     | .62" UNC x 1.50" Hex Capscrew             |
|             | 4    | 1506     | .62" Lock Washer                          |
|             | 4    | 1627     | .62" Hard Flat Washer                     |
|             | 4    | 25075    | Spacer                                    |
| 18          | 2    | 89088    | Grommet                                   |
| 19          | 2    | Varies   | Logo                                      |
| 20          | 2    | 40149    | Pinch Point Danger Decal                  |
| 21          | 1    |          | Serial Number Identification Tag Location |
| 22          | 1    | 4338     | Made in USA Decal                         |
| 23          | 1    | 40151    | High Pressure Warning Decal               |
| 24          | 8    | 82402    | Split Bushing, 2.25" x1.75" x 1.12"       |



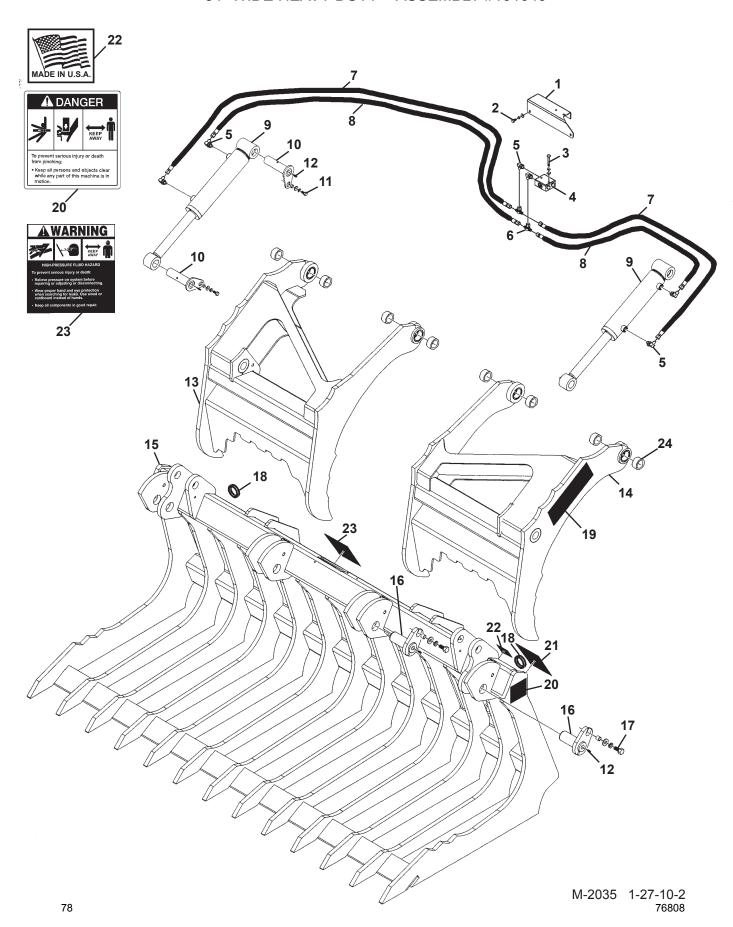
| <u>ITEM</u>          | QTY.             | PART NO.                                | DESCRIPTION  |
|----------------------|------------------|---|--|
| 1<br>2               | 1<br>2<br>2<br>2 | 88401<br>1021<br>1502                   | Valve Cover .31" UNC x .75" Hex Capscrew .31" Lock Washer  |
| 3                    | 2<br>2<br>2<br>2 | 1513<br>1028<br>1502<br>1513            | .31" Flat Washer .31" UNC x 2.50" Hex Capscrew .31" Lock Washer .31" Flat Washer   |
| 4                    | 1 6              | 88536                                   | Valve  |
| 5                    |                  | 30204                                   | 90° Elbow, 6MBo-6MFS, Adjustable   |
| 6                    | 2                | 30381                                   | Tee, 6MFS-6FFS-6MFS Hose .25" x 60" 6FFS-6FFS Hose .25" x 48" 6FFS-6FFS Cylinder Assembly Cylinder Pin, 1.38" x 5.13"                |
| 7                    | 2                | 38120                                   |  |
| 8                    | 2                | 38132                                   |  |
| 9                    | 2                | 101280                                  |  |
| 10                   | 4                | 101017                                  |  |
| 11                   | 4                | 1043                                    | .38" UNC x 1.00" Hex Capscrew  |
|                      | 4                | 1503                                    | .38" Lock Washer   |
|                      | 4                | 1514                                    | .38" Flat Washer   |
|                      | 4                | 81807                                   | Spacer   |
| 12                   | 8                | 6616                                    | Grease Fitting Right Grapple Hook Left Grapple Hook Bucket   |
| 13                   | 1                | 101039                                  |  |
| 14                   | 1                | 101038                                  |  |
| 15                   | 1                | 109540                                  |  |
| 16<br>17             | 4<br>4<br>4<br>4 | 101019<br>1114<br>1506<br>1627<br>25075 | Pin, 1.75" x 4.25" .62" UNC x 1.50" Hex Capscrew .62" Lock Washer .62" Hard Flat Washer Spacer                                       |
| 18                   | 2                | 89088                                   | Grommet Logo Pinch Point Danger Decal  |
| 19                   | 2                | Varies                                  |  |
| 20                   | 2                | 40149                                   |  |
| 21<br>22<br>23<br>24 | 1<br>1<br>1<br>8 | 4338<br>40151<br>82402                  | Serial Number Identification Tag Location<br>Made in USA Decal<br>High Pressure Warning Decal<br>Split Bushing, 2.25" x1.75" x 1.12" |



| <u>ITEM</u>                | QTY.                            | PART NO.  | DESCRIPTION  |
|----------------------------|---------------------------------|---|--|
| 1<br>2<br>3<br>4<br>5      | 1<br>1<br>2<br>1<br>2<br>2<br>2 | 14176<br>14175<br>38076<br>88401<br>1021<br>1502<br>1513              | Male Quick Coupler Female Quick Coupler Hose .38" X 53" 6FFS-8MBo Valve Cover .31" UNC x .75" Hex Capscrew .31" Lock Washer .31" Flat Washer   |
| 6<br>7<br>8                | 8<br>1<br>2<br>2<br>2           | 30204<br>88536<br>1028<br>1502<br>1513                                | 90° Elbow, Adjustable, 6MBo-6MFS<br>Valve<br>.31" UNC x 2.50" Hex Capscrew<br>.31" Lock Washer<br>.31" Flat Washer                             |
| 9<br>10                    | 2<br>2                          | 30381<br>38120  | Tee, 6MFS-6FFS-6MFS<br>Hose .25" x 60" 6FFS-6FFS   |
| 11<br>12<br>13<br>14       | 2<br>2<br>4<br>4<br>4<br>4      | 38132<br>101280<br>101017<br>1043<br>1503<br>1514<br>81807            | Hose .25" x 48" 6FFS-6FFS Cylinder Assembly Cylinder Pin, 1.38" x 5.13" .38" UNC x 1.00" Hex Capscrew .38" Lock Washer .38" Flat Washer Spacer |
| 15                         | 8                               | 6616  | Grease Fitting   |
| 16<br>17<br>18<br>19<br>20 | 1<br>1<br>4<br>4<br>4<br>4      | 101039<br>101038<br>110252<br>101019<br>1114<br>1506<br>1627<br>25075 | Right Grapple Hook Left Grapple Hook Bucket Pin, 1.75" x 4.25" .62" UNC x 1.50" Hex Capscrew .62" Lock Washer .62" Hard Flat Washer Spacer     |
| 21<br>22<br>23<br>24<br>25 | 2<br>2<br>1<br>1<br>1           | Varies<br>40149<br><br>4338<br>40151                                  | Logo Pinch Point Danger Decal Serial Number Identification Tag Location Made in USA Decal High Pressure Warning Decal                          |
| 26<br>27<br>28             | 2<br>2<br>4<br>4<br>8           | 89088<br>14228<br>10012<br>1507<br>82402                              | Grommet Stop Block .75" x 2.25" Hex Capscrew, Grade 8 .75" Lock Washer Split Bushing, 2.25" x 1.75" x 1.12"                                    |

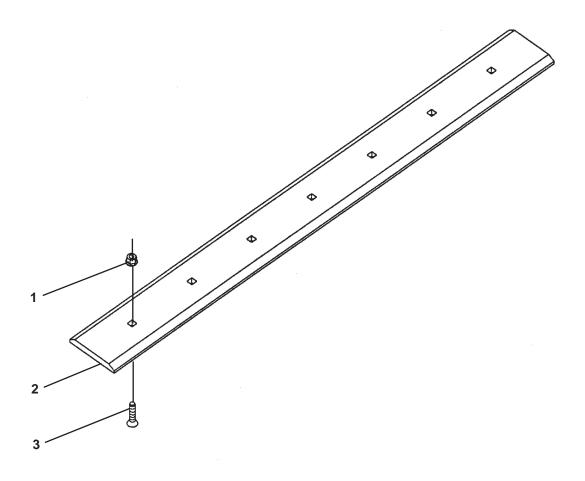


| <u>ITEM</u> | QTY.   | PART NO.      | DESCRIPTION                               |
|-------------|--------|---------------|---|
| 1           | 1      | 88401         | Valve Cover                               |
| 2           | 2      | 1021          | .31" UNC x .75" Hex Capscrew              |
|             | 2      | 1502          | .31" Lock Washer                          |
| 0           | 2      | 1513          | .31" Flat Washer                          |
| 3           | 2      | 1028          | .31" UNC x 2.50" Hex Capscrew             |
|             | 2<br>2 | 1502          | .31" Lock Washer                          |
| 4           | 1      | 1513<br>88536 | .31" Flat Washer<br>Valve                 |
| 5           | 6      | 30204         | 90° Elbow, 6MBo-6MFS, Adjustable          |
| 5           | O      | 30204         | 90 EIDOW, ONIBO-ONIFS, Adjustable         |
| 6           | 2      | 30381         | Tee, 6MFS-6FFS-6MFS                       |
| 7           | 2      | 38120         | Hose .25" x 60" 6FFS-6FFS                 |
| 8           | 2      | 38132         | Hose .25" x 48" 6FFS-6FFS                 |
| 9           | 2      | 101280        | Cylinder Assembly                         |
| 10          | 4      | 101017        | Cylinder Pin, 1.38" x 5.13"               |
| 11          | 4      | 1043          | .38" UNC x 1.00" Hex Capscrew             |
|             | 4      | 1503          | .38" Lock Washer                          |
|             | 4      | 1514          | .38" Flat Washer                          |
|             | 4      | 81807         | Spacer                                    |
| 12          | 8      | 6616          | Grease Fitting                            |
| 13          | 1      | 101039        | Right Grapple Hook                        |
| 14          | 1      | 101038        | Left Grapple Hook                         |
| 15          | 1      | 112289        | Bucket                                    |
| 16          | 4      | 101019        | Pin, 1.75" x 4.25"                        |
| 17          | 4      | 1114          | .62" UNC x 1.50" Hex Capscrew             |
|             | 4      | 1506          | .62" Lock Washer                          |
|             | 4      | 1627          | .62" Hard Flat Washer                     |
|             | 4      | 25075         | Spacer                                    |
| 18          | 2      | 89088         | Grommet                                   |
| 19          | 2      | Varies        | Logo                                      |
| 20          | 2      | 40149         | Pinch Point Danger Decal                  |
| 21          | 1      |               | Serial Number Identification Tag Location |
| 22          | 1      | 4338          | Made in USA Decal                         |
| 23          | 1      | 40151         | High Pressure Warning Decal               |
| 24          | 8      | 82402         | Split Bushing, 2.25" x1.75" x 1.12"       |



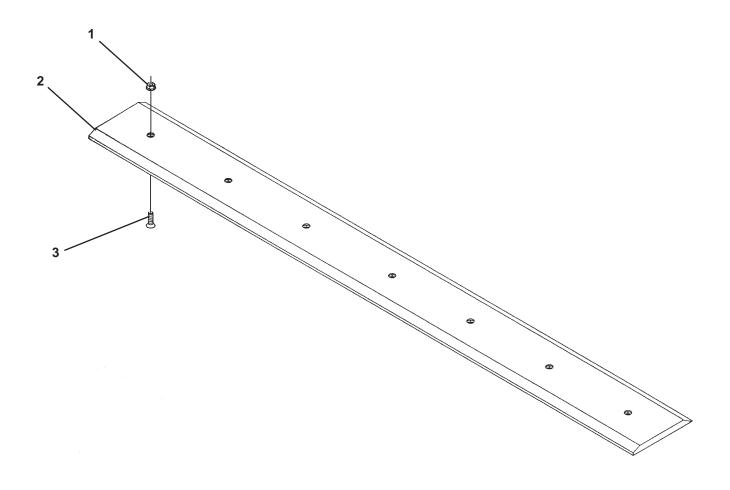
| <u>ITEM</u>            | QTY.                  | PART NO.                                    | DESCRIPTION  |
|------------------------|-----------------------|---|--|
| 1<br>2                 | 1<br>2<br>2           | 88401<br>1021<br>1502                       | Valve Cover .31" UNC x .75" Hex Capscrew .31" Lock Washer  |
| 3                      | 2<br>2<br>2<br>2      | 1513<br>1028<br>1502<br>1513                | .31" Flat Washer .31" UNC x 2.50" Hex Capscrew .31" Lock Washer .31" Flat Washer   |
| 4<br>5                 | 1                     | 88536<br>3434                               | Valve<br>90° Elbow, 6MBo-6MJ   |
| 6<br>7<br>8<br>9<br>10 | 2<br>2<br>2<br>2<br>4 | 30031<br>38142<br>37024<br>101280<br>101017 | Tee, 6MJ-6FJX-6MJ<br>Hose .25" x 57" 6FJX-6FJX<br>Hose .25" x 48" 6FJX-6FJX<br>Cylinder Assembly<br>Cylinder Pin, 1.38" x 5.13"      |
| 11                     | 4<br>4<br>4<br>4<br>8 | 1043<br>1503<br>1514<br>81807<br>6616       | .38" UNC x 1.00" Hex Capscrew .38" Lock Washer .38" Flat Washer Spacer Grease Fitting  |
| 13<br>14<br>15         | 1<br>1<br>1           | 101039<br>101038<br>101030                  | Right Grapple Hook<br>Left Grapple Hook<br>Bucket  |
| 16<br>17               | 4<br>4<br>4<br>4      | 101019<br>1114<br>1506<br>1627<br>25075     | Pin, 1.75" x 4.25" .62" UNC x 1.50" Hex Capscrew .62" Lock Washer .62" Hard Flat Washer Spacer                                       |
| 18<br>19<br>20         | 2<br>2<br>2           | 89088<br>Varies<br>40149                    | Grommet Logo Pinch Point Danger Decal  |
| 21<br>22<br>23<br>24   | 1<br>1<br>1<br>8      | 4338<br>40151<br>82402                      | Serial Number Identification Tag Location<br>Made in USA Decal<br>High Pressure Warning Decal<br>Split Bushing, 2.25" x1.75" x 1.12" |

74" BOLT-ON ASSEMBLY #100831



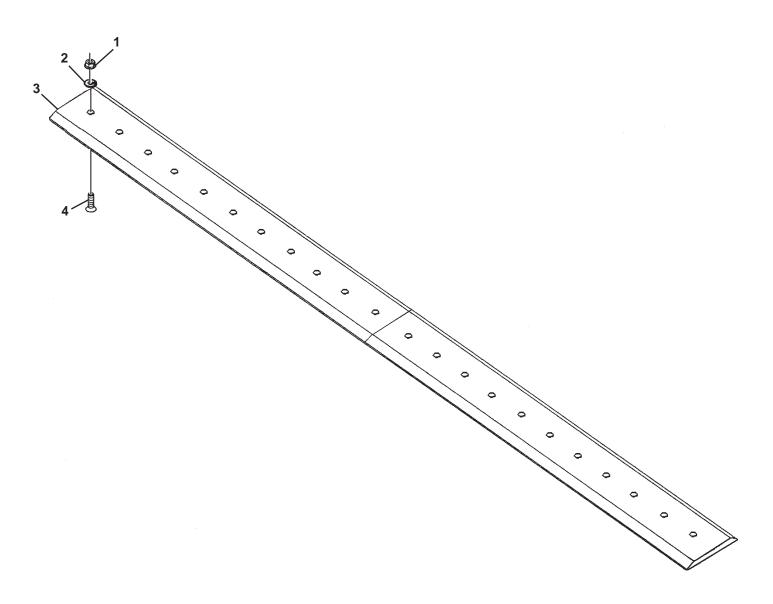
| <u>ITEM</u> | QTY. | PART NO. | DESCRIPTION                         |
|-------------|------|----------|-------------------------------------|
| 1           | 7    | 1936     | .75" UNC Deformed Lock Nut          |
| 2           | 1    | 100830   | Cutting Edge, .75" x 8.00" x 74.00" |
| 3           | 7    | 1937     | .75" UNC x 2.50" Plow Bolt          |

75" BOLT-ON ASSEMBLY #12720



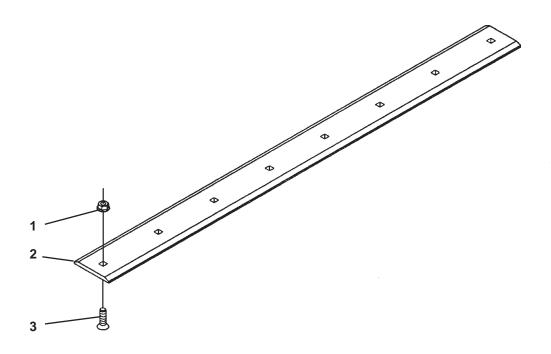
| <u>ITEM</u> | QTY. | PART NO. | DESCRIPTION                         |
|-------------|------|----------|-------------------------------------|
| 1           | 7    | 1936     | .75" UNC Deformed Lock Nut          |
| 2           | 1    | 102304   | Cutting Edge, .75" x 8.00" x 75.00" |
| 3           | 7    | 1937     | .75" UNC x 2.50" Plow Bolt          |

88.50" BOLT-ON ASSEMBLY #24508



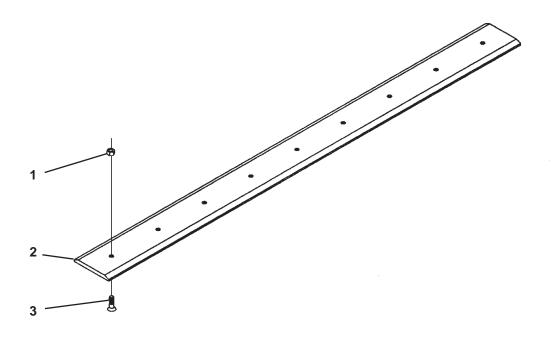
| <u>ITEM</u> | QTY. | PART NO. | DESCRIPTION                          |
|-------------|------|----------|--------------------------------------|
| 1           | 12   | 1230     | .62" UNC Hex Nut                     |
| 2           | 12   | 1506     | .62" Lock Washer                     |
| 3           | 2    | 24509    | Cutting Edge, .75" x 10.00" x 44.19" |
| 4           | 12   | 10021    | .62" UNC x 2.50" Plow Bolt, Grade 8  |

90.63" BOLT-ON ASSEMBLY #12297



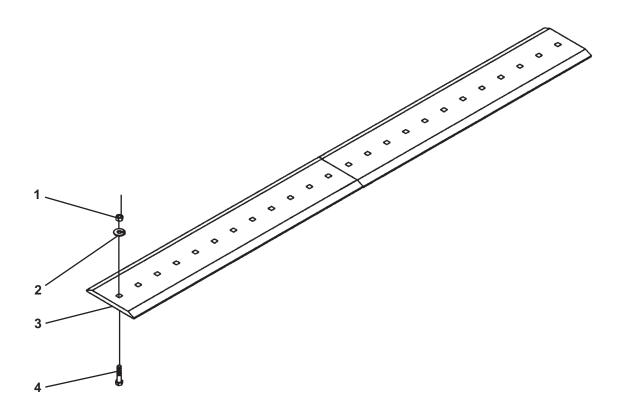
| <u>ITEM</u> | QTY. | PART NO. | DESCRIPTION                         |
|-------------|------|----------|-------------------------------------|
| 1           | 8    | 1839     | .62" UNC Deformed Lock Nut          |
| 2           | 1    | 14928    | Cutting Edge, .75" x 6.00" x 90.62" |
| 3           | 8    | 10026    | .62" UNC x 2.25" Bolt               |

96" BOLT-ON ASSEMBLY #11002

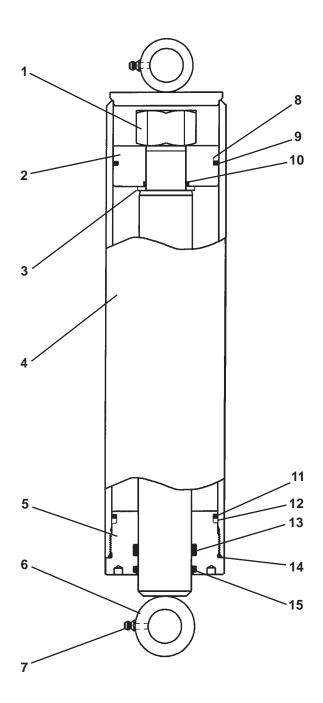


| <u>ITEM</u> | QTY. | PART NO. | DESCRIPTION                         |
|-------------|------|----------|-------------------------------------|
| 1           | 9    | 1936     | .75" UNC Deformed Lock Nut          |
| 2           | 1    | 12245    | Cutting Edge, .75" x 8.00" x 96.00" |
| 3           | 9    | 1937     | .75" UNC x 2.50" Plow Bolt          |

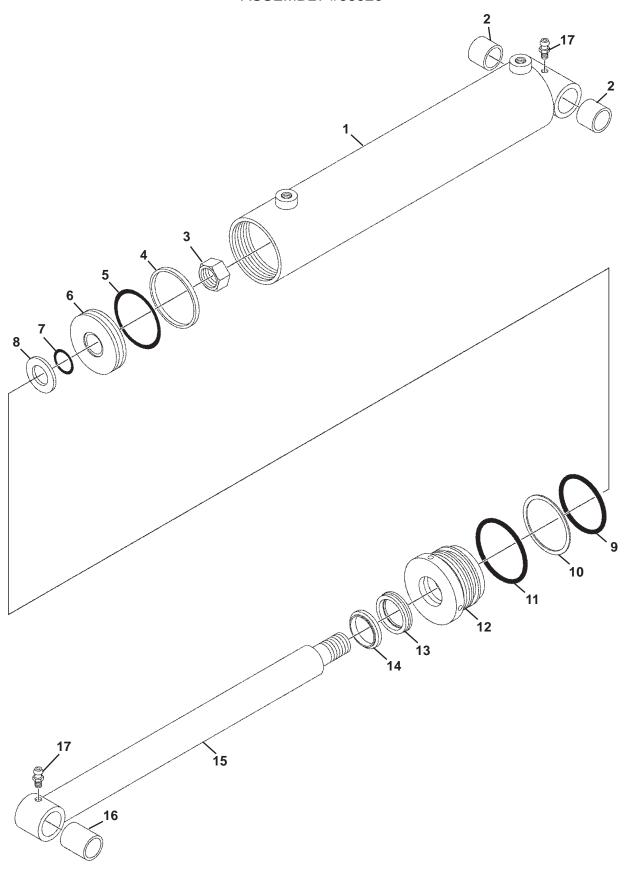
96" BOLT-ON ASSEMBLY #14611



| <u>ITEM</u> | QTY. | PART NO. | DESCRIPTION                          |
|-------------|------|----------|--------------------------------------|
| 1           | 12   | 1230     | .62" UNC Hex Nut                     |
| 2           | 12   | 1506     | .62" Lock Washer                     |
| 3           | 2    | 11586    | Cutting Edge, .75" x 10.00" x 48.13" |
| 4           | 12   | 10020    | .62" UNC x 2.75" Plow Bolt, Grade 8  |



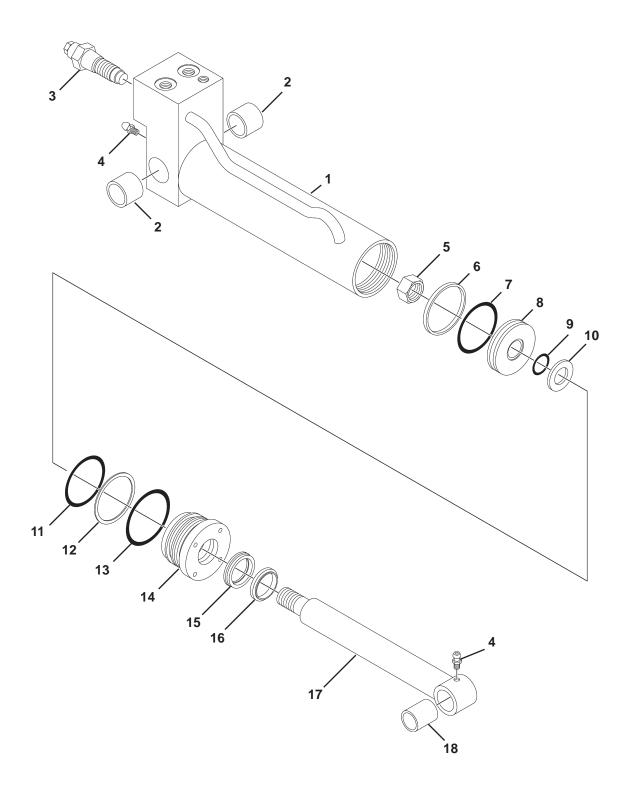
| <u>ITEM</u> | <u>QTY</u> | PART NO. | DESCRIPTION  |
|-------------|------------|----------|--|
| 1           | 1          | 1487     | Hex Nut  |
| 2           | 1          | 73834    | Piston   |
| 3           | 1          | 54958    | Washer   |
| 4           | 1          | 18063    | Cylinder Tube  |
| 5           | 1          | 77455    | Cylinder Gland   |
| 6           | 1          | 18066    | Cylinder Rod   |
| 7           | 2          | 6616     | Grease Fitting   |
| 8           | 1          | 45509*   | O-Ring   |
| 9           | 1          | 4816*    | Piston Ring  |
| 10          | 1          | 45109*   | O-Ring   |
| 11          | 1          | 45516*   | O-Ring   |
| 12          | 1          | 45515*   | Back-Up Washer   |
| 13          | 1          | 45117*   | Polypak Seal   |
| 14          | 1          | 45519*   | O-Ring   |
| 15          | 1          | 45364*   | Rod Wiper  |
|             |            |          |  |
|             | 1          | 45813    | Cylinder Seal Kit, Includes all parts marked separately. |



ASSEMBLY #88920

| <u>ITEM</u> | QTY. | PART NO. | DESCRIPTION               |
|-------------|------|----------|---------------------------|
| 1           | 1    | 89112    | Cylinder Tube, With Valve |
| 2           | 2    | 88919    | Bronze Bushing            |
| 3           | 1    | 1483     | Hex Nut                   |
| 4           | 1    | 4644*    | Piston Ring               |
| 5           | 1    | 4645*    | O-Ring                    |
| 6           | 1    | 50252    | Piston                    |
| 7           | 1    | 4641*    | O-Ring                    |
| 8           | 1    | 5421     | Washer                    |
| 9           | 1    | 4509*    | O-Ring                    |
| 10          | 1    | 4510*    | Back-Up Washer            |
| 11          | 1    | 45250*   | O-Ring                    |
| 12          | 1    | 77458    | Cylinder Gland            |
| 13          | 1    | 45219*   | Poly-Pak Seal             |
| 14          | 1    | 45389*   | Rod Wiper                 |
| 15          | 1    | 88915    | Piston Rod                |
| 16          | 1    | 88918    | Bronze Bushing            |
| 17          | 1    | 6616     | Grease Zerk               |

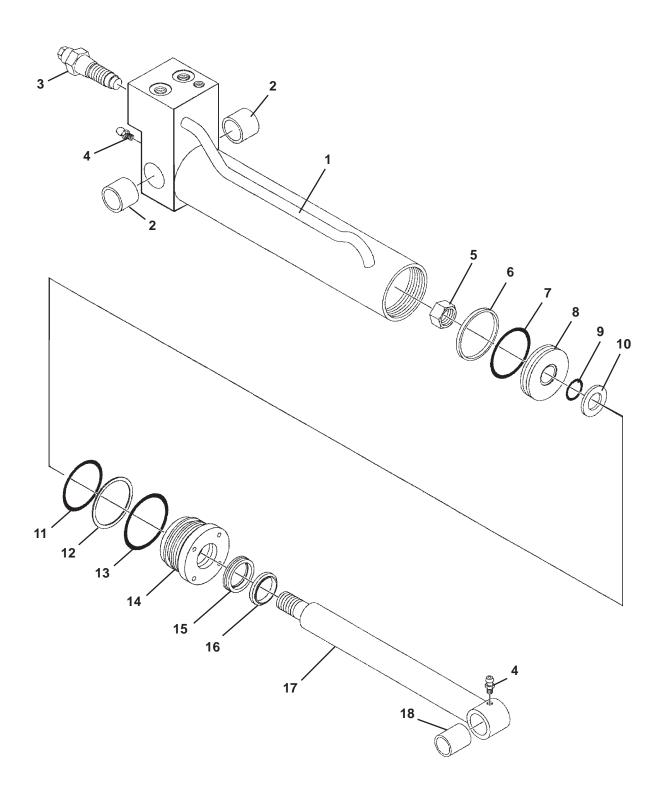
**NOTE:** Seal Kit #45617 includes all parts marked with an asterisk (\*). Parts are not sold separately.



ASSEMBLY #89113

| <u>ITEM</u>                | QTY.                  | PART NO.                                    | DESCRIPTION  |
|----------------------------|-----------------------|---|--|
| 1<br>2<br>3<br>4<br>5      | 1<br>2<br>2<br>2<br>1 | 89114<br>88919<br>89120<br>6616<br>1483     | Cylinder Tube, With Valve<br>Bronze Bushing<br>Valve Cartridge - Over Center<br>Grease Zerk<br>Hex Nut |
| 6<br>7<br>8<br>9<br>10     | 1<br>1<br>1<br>1      | 4644*<br>4645*<br>50252<br>4641*<br>5421    | Piston Ring O-Ring Piston O-Ring Washer  |
| 11<br>12<br>13<br>14<br>15 | 1<br>1<br>1<br>1      | 4509*<br>4510*<br>45250*<br>77458<br>45219* | O-Ring<br>Back-Up Washer<br>O-Ring<br>Cylinder Gland<br>Poly-Pak Seal                                  |
| 16<br>17<br>18             | 1<br>1<br>1           | 45389*<br>88927<br>88918                    | Rod Wiper<br>Piston Rod<br>Bronze Bushing  |

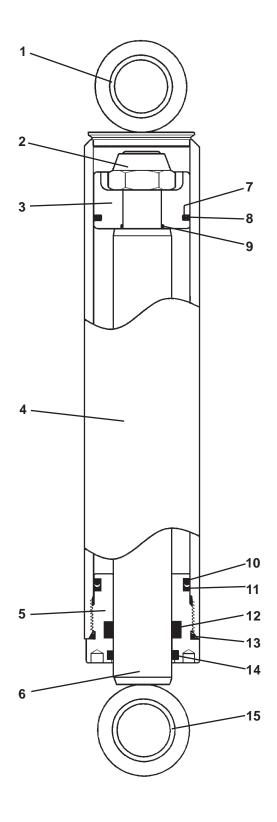
**NOTE:** Seal Kit #45617 includes all parts marked with an asterisk (\*). Parts are not sold separately.



ASSEMBLY #89117

| <u>ITEM</u>                | QTY.                  | PART NO.                                    | DESCRIPTION  |
|----------------------------|-----------------------|---|--|
| 1<br>2<br>3<br>4<br>5      | 1<br>2<br>2<br>2<br>1 | 89118<br>88919<br>89120<br>6616<br>1483     | Cylinder Tube with Valve<br>Bronze Bushing<br>Valve Cartridge - Over Center<br>Grease Fitting<br>Hex Nut |
| 6<br>7<br>8<br>9<br>10     | 1<br>1<br>1<br>1      | 4644*<br>4645*<br>50252<br>4641*<br>5421    | Piston Ring O-Ring Piston O-Ring Washer  |
| 11<br>12<br>13<br>14<br>15 | 1<br>1<br>1<br>1      | 4509*<br>4510*<br>45250*<br>77458<br>45219* | O-Ring<br>Back-Up Washer<br>O-Ring<br>Cylinder Gland<br>Polypak Seal                                     |
| 16<br>17<br>18             | 1<br>1<br>1           | 45389*<br>88915<br>88918                    | Rod Wiper<br>Piston Rod<br>Bronze Bushing  |

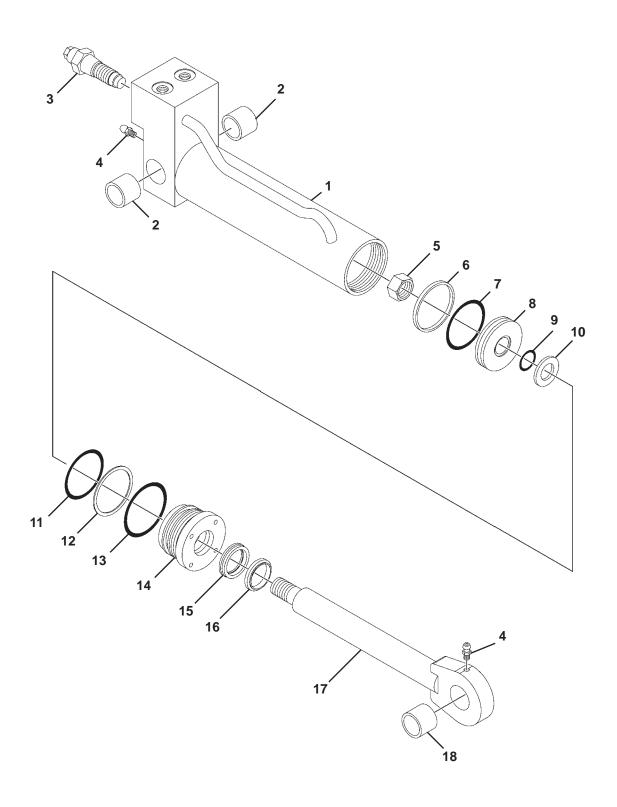
**NOTE:** Seal Kit #45617 includes all parts marked with an asterisk (\*). Parts are not sold separately.



ASSEMBLY #101280

| <u>ITEM</u> | REQ'D | PART NO. | DESCRIPTION                          |
|-------------|-------|----------|--------------------------------------|
| 1           | 2     | 81828    | Split Bushing                        |
| 2           | 1     | 1483     | Hex Nut (Torque to 230-250 ft. lbs.) |
| 3           | 1     | 81963    | Piston                               |
| 4           | 1     | 101275   | Cylinder Tube                        |
| 5           | 1     | 86609    | Gland                                |
| 6           | 1     | 101278   | Cylinder Rod                         |
| 7           | 1     | 4645*    | O'Ring                               |
| 8           | 1     | 4644*    | Piston Ring                          |
| 9           | 1     | 4641*    | O'Ring                               |
| 10          | 1     | 4509*    | O'Ring                               |
| 11          | 1     | 4510*    | Back-Up Washer                       |
| 12          | 1     | 45225*   | Poly-Pak Seal                        |
| 13          | 1     | 45250*   | O'Ring                               |
| 14          | 1     | 45372*   | Rod Wiper                            |
| 15          | 1     | 81610    | Split Bushing                        |

NOTE: Seal Kit #45738 includes all parts marked with an asterisk (\*). Parts are not sold separately.

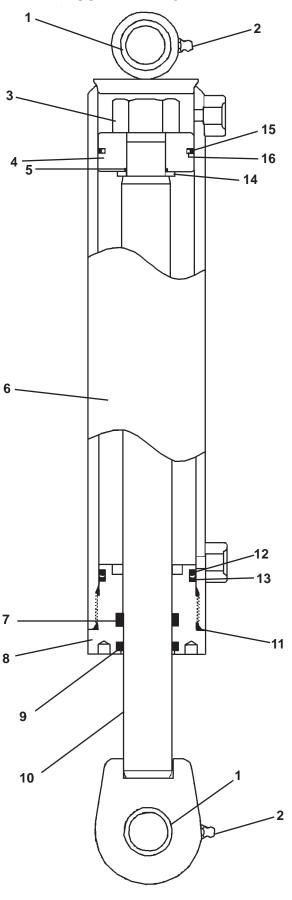


ASSEMBLY #102273

| <u>ITEM</u>                | QTY.                  | PART NO.                                    | DESCRIPTION  |
|----------------------------|-----------------------|---|--|
| 1<br>2<br>3<br>4<br>5      | 1<br>2<br>2<br>2<br>1 | 89118<br>88919<br>89120<br>6616<br>1483     | Cylinder Tube, With Valve<br>Bronze Bushing<br>Valve Cartridge - Over Center<br>Grease Zerk<br>Hex Nut |
| 6<br>7<br>8<br>9<br>10     | 1<br>1<br>1<br>1      | 4644*<br>4645*<br>50252<br>4641*<br>5421    | Piston Ring O-Ring Piston O-Ring Washer  |
| 11<br>12<br>13<br>14<br>15 | 1<br>1<br>1<br>1      | 4509*<br>4510*<br>45250*<br>77458<br>45219* | O-Ring<br>Back-Up Washer<br>O-Ring<br>Cylinder Gland<br>Poly-Pak Seal                                  |
| 16<br>17<br>18             | 1<br>1<br>1           | 45389*<br>102272<br>88918                   | Rod Wiper<br>Piston Rod<br>Bronze Bushing  |

**NOTE:** Seal Kit #45617 includes all parts marked with an asterisk (\*). Parts are not sold separately.

ASSEMBLY #102277



M-2087 8-4-08

76808

ASSEMBLY #102277

| <u>ITEM</u> | REQ'D | PART NO. | DESCRIPTION                          |
|-------------|-------|----------|--------------------------------------|
| 1           | 2     | 88919    | Bronze Bushing                       |
| 2           | 2     | 6616     | Grease Fitting                       |
| 3           | 1     | 1483     | Hex Nut (Torque to 230-250 ft. lbs.) |
| 4           | 1     | 50252    | Piston                               |
| 5           | 1     | 4641*    | O'Ring                               |
| 6           | 1     | 88912    | Cylinder Tube                        |
| 7           | 1     | 45219*   | Poly-Pak Seal                        |
| 8           | 1     | 77458    | Gland                                |
| 9           | 1     | 45389*   | Rod Wiper                            |
| 10          | 1     | 102272   | Cylinder Rod                         |
| 11          | 1     | 45250*   | O'Ring                               |
| 12          | 1     | 4509*    | O'Ring                               |
| 13          | 1     | 4510*    | Back-Up Washer                       |
| 14          | 1     | 5421     | Spacer                               |
| 15          | 1     | 4644*    | Piston Ring                          |
| 16          | 1     | 4645*    | O'Ring                               |

NOTE: Seal Kit #45617 includes all parts marked with an asterisk (\*). Parts are not sold separately.



#### PALADIN LIGHT CONSTRUCTION

503 Gay Street Delhi, IA 52223

(563) 922-2981 (800) 456-7100

www.paladinlcg.com